Aegon UK Group

Solvency and Financial Condition Report 2022

Table of contents

| Scop | pe of the Report | 4 |
|--------|---|----|
| Basis | s of Preparation | 4 |
| Sumr | mary | 5 |
| Int | troduction | 5 |
| A. | Business and Performance | 5 |
| В. | System of Governance | 6 |
| C. | Risk Profile | 7 |
| D. | Valuation for Solvency Purposes | 11 |
| E. | Capital Management | 11 |
| A. Bu | usiness and Performance | 13 |
| A.1 | 1 Business | 13 |
| A.2 | 2 Underwriting performance | 17 |
| A.3 | 3 Investment performance | 20 |
| A.4 | 4 Performance of other activities | 23 |
| A.5 | 5 Any other information | 23 |
| B. Sy | ystem of Governance | 24 |
| B.1 | 1 General Information on the System of Governance | 24 |
| B.2 | 2 Fit and proper requirements | 30 |
| В.3 | 3 Risk management system including the Own Risk and Solvency Assessment | 33 |
| B.4 | 4 Internal Control system | 38 |
| B.5 | 5 Internal Audit function | 40 |
| В.6 | 6 Actuarial Function | 42 |
| B.7 | 7 Outsourcing | 42 |
| B.8 | 8 Any other information | 44 |
| C. Ris | sk Profile | 45 |
| C.1 | 1 Underwriting risk | 48 |
| C.2 | 2 Market risk | 51 |
| C.3 | 3 Credit risk | 55 |
| C.4 | 4 Liquidity risk | 59 |
| C.5 | 5 Operational risk | 62 |
| C.6 | 6 Other material risk | 64 |
| C.7 | 7 Any other information | 64 |
| D. Va | aluation for Solvency Purposes | 65 |
| D.: | 1 Assets | 66 |
| D.2 | 2 Technical provisions | 75 |
| D.3 | 3 Other liabilities | 83 |
| D.4 | 4 Alternative methods for valuation | 87 |
| D.5 | .5 Any other information | 89 |

| E. Capital Management | 90 |
|---|-----|
| General | 90 |
| E.1 Own Funds | 92 |
| E.2 Solvency Capital Requirement and Minimum Capital Requirement | 95 |
| E.3 Use of the duration-based equity risk sub-module | 96 |
| E.4 Non-compliance with capital requirements | |
| E.5 Any other information | 96 |
| F. Governing Body Certification | 98 |
| G. Report of the External Independent Auditors to the Directors of Aegon UK plc | 99 |
| Appendix A: Acronyms | 104 |
| Appendix B: Glossary | 106 |
| Appendix C: Quantitative Reporting Templates | 109 |

Scope of the Report

Solvency II (SII) Pillar 3 regulatory reporting requires firms to produce two key reports containing both qualitative and quantitative information:

- the **Solvency and Financial Condition Report (SFCR)** Firms are required to disclose this report publicly and to the Prudential Regulation Authority (PRA) on an annual basis; and
- the Regular Supervisory Report (RSR) This is a private report to the supervisor and is not disclosed publicly. Firms submit this report to the PRA in full at least every three years and in summary every year. This is the first year the Aegon UK Group has produced a full RSR.

This report is Aegon UK Group's ('AUK Group') SFCR for the year ending December 31, 2022. This report informs AUK Group's stakeholders about the Group's:

- Business and performance (section A of the report);
- System of governance (section B of the report);
- Risk profile (section C of the report);
- Valuation for solvency purposes (section D of the report); and
- Capital management (section E of the report).

Basis of Preparation

This report is prepared in accordance with the requirements of Solvency II Directive and Delegated Regulation (in particular article 51 of the Solvency II Directive and articles 290-298 of the Delegated Regulation, and relevant European Insurance and Occupational Pensions Authority (EIOPA) Guidelines, in particular 'Guidelines on reporting and public disclosure' (EIOPA-BoS-15/109) as issued by EIOPA. Following the UK's withdrawal from the European Union, AUK Group must comply with the Solvency II regulatory regime as adopted in the UK. In this document, references to requirements set out in the Solvency II Directive, Delegated Regulation and EIOPA guidelines should be interpreted as requirements that apply as at 31 December 2022 under the corresponding version of those documents as adopted by the UK.

Aegon UK plc and its subsidiaries are referred to in this document as 'AUK Group' or 'the Group'. A set of acronyms and glossary of terms can be found in Appendices A and B of this document.

The Group uses the EU Partial Internal Model (PIM) to calculate its contribution to Aegon N.V.'s solvency under EU regulatory solvency requirements. In 2022, the PRA notified Aegon UK of their decision to exercise supervision of AUK Group from year-end 2022 onwards. Consequently, Solvency II results for AUK Group are now reported to the PRA. There are no prior period results as this reporting commenced on 31 December 2022. The Group's regulatory solvency requirements have been calculated on a UK Standard Formula basis (SF) as at 31 December 2022. The Group will change to report on a UK Partial Internal Model basis with effect from Q1 2023 following approval by the PRA on 16 March 2023.

The figures reflecting monetary amounts in the SFCR are presented in pounds sterling, and rounded to the nearest £0.1 million, unless otherwise stated. All ratios and variances are calculated using the underlying amount rather than the rounded amount.

In cases where IFRS figures are disclosed, the figures are prepared in accordance with the International Accounting Standards in conformity with the requirements of the Companies Act 2006.

The 2022 SFCR of AUK Group has been prepared and disclosed under the responsibility of the AUK Group Board. The Group is required to ensure that its SFCR is subject to approval by its governing body and that the governing body takes responsibility for ensuring that the SFCR has been properly prepared in all material respects in accordance with the PRA rules and Solvency II Regulations.

Summary

Introduction

The AUK Group comprises Scottish Equitable plc (SE plc), AUK Investment Group, Pension Geeks, and AUK Corporate Services Limited. SE plc is the only regulated insurance entity in the Group and writes all pensions and insurance business in the UK.

The AUK Investment Group is wholly comprised by Aegon UK Investment Holdings Limited and its subsidiaries; Cofunds Ltd, Aegon Investment Solutions Limited, Aegon Investments Limited and Momentum Group Ltd, which in turn has two subsidiaries Origen Financial Services Limited and Origen Limited.

Pension Geeks Ltd is an unregulated service company specialising in connecting people with their finances through innovative techniques, communication, and events. The Group acquired Pension Geeks in 2021.

Aegon UK Corporate Services Ltd is a service company which employs the staff of the Group.

The AUK Group is a subsidiary of Aegon Europe Holding BV and is a core business of the Aegon Group, one of the world's leading providers of life insurance, pensions, and asset management.

Aegon Global facts and figures:

- Global savings and investment provider serving 29.5 million customers across Europe, Asia and the Americas
- SE plc became part of Aegon in 1994
- Over 19,000 employees, with over 2,200 based in the UK
- Manages over EUR 747 billion in assets on behalf of savers and investors worldwide
- · Global brands are Aegon and Transamerica

A. Business and Performance

Group overview

The Aegon UK Group is one of the UK's leading providers of corporate and individual pensions, protection products and investment products. The largest operating subsidiaries in the Aegon UK Group are Scottish Equitable plc and Cofunds Limited. The Group is primarily a long-term savings and protection business, supporting customers who are retired or saving for their retirement. Products are sold through its online platform, which enable advisors, employers, and individuals to buy and manage investments online, and to also have a single view of investments.

Strategic overview

On 4 April 2023 the Group announced the sale of its UK individual protection book to Royal London. Under the terms of the agreement, the Group will initially reinsure the portfolio to Royal London, followed by a Part VII transfer of the legal ownership of the individual protection book in 2024. The transfer is subject to court approval. The Group's individual protection business is a portfolio of life, critical illness, and income protection policies for 400,000 high-net worth individual customers, that was sold through independent financial advisers. The portfolio closed to new business on 4 April 2023.

The transaction is not expected to have a material financial impact on the capital position, nor the risk profile, of the Group and its main insurance legal entity, Scottish Equitable plc.

The Covid-19 pandemic added uncertainty to the demographic landscape. How society adapts to the post-pandemic era will have implications for financial services providers and their customers, potentially correcting long-held industry assumptions regarding mortality and morbidity. Pandemic-related outcomes such as long Covid, as well as delayed medical treatments, mental health issues, and lifestyle changes may reduce life expectancy and increase morbidity among certain customer groups.

This year was dominated by external developments of high relevance to the Group and its stakeholders, including rising inflation and interest rates, geopolitical tensions, and volatile markets. Many of these developments are closely related.

The Group is continuously monitoring the market and economic turbulence. The most significant risks the Group faces are related to financial markets (particularly credit, equity and interest rates), and underwriting risks (particularly related to mortality, morbidity and policyholder behaviour). The Group continues to monitor claim activity, including mortality and morbidity claims, and policyholder behaviour. The Group operates a risk and capital management framework (see B.3.1 Risk management system) to ensure customers are protected against severe risk events and operationally, the business has experienced minimal disruption to the service to its customers during this time.

The Directors consider that the Group has the plans and resources to manage its business risks successfully despite this economic and regulatory uncertainty through its plans for focussing on investing in growing the customer base, improving customer retention, and growing margins.

A key element of the Group's strategy is to maintain capital at an appropriate level as protection for policyholders. The key performance indicator for Solvency II is the Solvency II surplus ratio which at 31 December 2022 is 156%.

Full details on AUK Group's business and performance are described in Chapter A. Business and Performance.

B. System of Governance

Corporate governance

The Group ownership structure is presented in section A.1.4 Ownership Structure. Our corporate governance structure is in place to ensure the safe and efficient management of the Group, its operations, and to protect the interests of its customers.

The AUK Group Board is the statutory board of Aegon UK plc, Scottish Equitable plc, Scottish Equitable Holdings Limited, Aegon UK Investment Holdings Limited, Cofunds Limited and Aegon Investments Limited. It has oversight of the Group and assumes overall management responsibilities for the Group. The AUK Group Board has delegated responsibilities to committees of the Board, and the Board and its committees form the Administrative, Management, or Supervisory Body (AMSB). Specifically the AMSB includes:

- AUK Group Board
- Aegon UK plc Group (AUKG) Executive Committee
- AUKG Audit Committee
- Aegon UK plc, Scottish Equitable plc, Aegon UK Investment Holdings Limited, Cofunds Limited and Aegon Investments Limited Board Risk and Capital Committees
- AUKG Remuneration Committee ("REMCO")
- AUKG Nomination Committee

AUKG Board Investment Committee

In addition, the AUK Group Board has input and challenge from two governance forums, Scottish Equitable Policyholders' Trust (SEPT) in relation to with-profits and the Independent Governance Committee in relation to the value for money of workplace pensions. The Aegon Master Trust Board may also escalate issues to the AUK Group Board in relation to its purpose of performing the functions given to the Trustees of the Aegon Master Trust.

Risk management

AUK Group's Enterprise Risk Management (ERM) framework is aligned to the Aegon Group ERM framework. This framework is designed to identify and manage potential events and risks that may affect the Group. It involves:

- Understanding which risks the Group is facing
- Establishing risk tolerances for the level of exposure to a particular risk
- Utilising risk policies to set minimum standards to be met
- Monitoring risk exposure and actively maintaining oversight over the Group's overall risk and solvency positions.

Control environment

In addition to risk management, AUK Group's Solvency II control environment consists of an internal control system, which includes the Compliance function, the Actuarial function and the Internal Audit function. The internal control system serves to facilitate compliance with applicable laws, regulation, and administrative processes and it provides for an adequate control environment including appropriate control activities for key processes. The Actuarial function has end-to-end accountability for the adequacy and reliability of reported technical provisions, including policy setting and monitoring of compliance regarding actuarial risk tolerances. AUK Group's internal audit function is independent and objective in performing its duties in evaluating the effectiveness of AUK Group's internal control system.

Full details on AUK Group's system of governance are described in Chapter B. System of Governance.

C. Risk Profile

Key risks

As an insurance and investment group, AUK Group is exposed to a variety of risks. Some of the Group's largest exposures are to changes in financial markets (e.g. interest rate, and equity market risks) that affect the value of the investments held (either directly or indirectly through fees on policyholder funds), and the liabilities from products that the Group sells. Other risks include insurance related (underwriting) risks, such as changes in mortality and the persistency rates as well as the operating expenses for the business.

The Group continues to monitor the market and economic turbulence that has arisen as a consequence of the Russian invasion of Ukraine, and the aftermath of the COVID-19 pandemic.

The key risks as reflected in the Group's Solvency II 'Standard Formula' (SF) Solvency Capital Requirement (SCR) are:

Solvency Capital Requirement for AUK Group

| Amounts in GBP Millions | | 2022 |
|---|---|---------|
| C.2 Market risk | Market Risk | 1,180.1 |
| C.3 Credit risk* | Counterparty default risk | 117.0 |
| C.1 Underwriting risk | Life underwriting risk | 1,411.5 |
| | Health underwriting risk | 16.0 |
| | Diversification | (625.8) |
| Basic Solvency Capital Requirement | | 2,098.8 |
| C.5 Operational risk | Operational risk | 46.8 |
| | LAC-TP ** | (292.5) |
| C.6 Other material risk | LAC-DT | (444.8) |
| | Capital requirement for other financial sectors | 68.4 |
| SF SCR *** | | 1,476.7 |

^{*} In this summary presentation, the credit risk values represent counterparty exposure only, with other credit risk relating to financial investments (spread risk, migration risk and default risk) included within Market Risk.

For comparison, the equivalent results on a Partial Internal Model basis are:

Solvency Capital Requirement for AUK Group (unaudited)

| Amounts in GBP Millions | | 2022 |
|--------------------------------|---|-----------|
| C.2 Market risk | Market Risk (SF) | 38.7 |
| | Market Risk (IM) | 1,017.2 |
| C.3 Credit risk* | Counterparty default risk (SF) | 70.4 |
| C.1 Underwriting risk | Life underwriting risk (SF) | 36.2 |
| | Life underwriting risk (IM) | 1,251.8 |
| | Health underwriting risk (SF) | 7.6 |
| C.5 Operational risk | Operational risk (IM) | 305.4 |
| | LAC-TP ** | (100.0) |
| C.6 Other material risk | LAC-DT | (381.6) |
| Total undiversified components | | 2,245.6 |
| Diversification *** | | (1,063.8) |
| | Capital requirement for other financial sectors | 114.1 |
| PIM SCR* | | 1,295.9 |

^{*} In this summary presentation, the credit risk values represent counterparty exposure only, with other credit risk relating to financial investments (spread risk, migration risk and default risk) included within Market Risk (IM).

^{**} Loss absorbing capacity of technical provisions (LAC-TP) refers to the management actions available to the With-Profits Sub Fund (WPSF) to reduce the impact of stressed scenarios. These are a combination of regular management actions such as change of investment strategy and other management actions that may be implemented in more extreme conditions to maintain the solvency of the WPSF.

^{**} Loss absorbing capacity of technical provisions (LAC-TP) refers to the management actions available to the With-Profits Sub Fund (WPSF) to reduce the impact of stressed scenarios. These are a

combination of regular management actions such as change of investment strategy and other management actions that may be implemented in more extreme conditions to maintain the solvency of the WPSF.

*** Diversification reflects diversification between Standard Formula and Internal Model components and between risk modules / components.

"SF" Standard Formula, "IM" Partial Internal Model

Market Risk

Market risk exposures arise as a result of investments in assets which may fall in value, including equities, properties or other alternative asset classes. Such exposures may be indirect, for example where a fall in the value of investments held on behalf of customers results in a fall in expected future management fees in both AUK's insurance and investment business.

The market risks (excluding Credit risk, which is considered separately) that are most material to AUK's insurance business are Equity and Interest Rate risks.

- Equity falls result in a reduction in Own Funds, as the value of future profits falls.
- The SCR increases when interest rates fall, primarily due to increases in longevity and credit capital.

AUK Group continues to run an active Unit Matching programme in SE plc as a means of hedging the equity market risk exposure that arises through the value of future fee income in SE plc. We continue to supplement this hedging with equity put options.

AUK Group also continues to hold a portfolio of centrally cleared swaps in SE plc to hedge interest rates and inflation.

Credit Risk

There were no significant changes in the composition of credit risk during the year. Our main exposures remain through reinsurance counterparty exposure on our Protection business in SE plc and through our External Fund Links (EFLs).

Underwriting Risk

Through SE plc, AUK Group writes primarily unit-linked retirement savings contracts. The Group's principal underwriting risk exposures therefore arise from risks that could adversely affect the value of future charge income in excess of costs relating to those contracts, namely persistency risk and expense risk. With an update to our year end best estimate expense and persistency assumptions as well as market movements over the year, we have seen a marginal increase in persistency and expense risk in 2022.

In the investment group AUKIG, the underwriting risk extends to lower profitability and loss of large institutional or large retail accounts.

The Group no longer writes new annuity business, with an arrangement in place under which annuities from vesting policies are placed with a third-party provider. However, it has some residual exposure to longevity risk through inward reinsurance of a closed book of annuity business in addition to the longevity risk associated with the DB Pension Scheme exposure.

Some policies in With-Profits Sub-Fund provide Guaranteed Minimum Pensions and Guaranteed Annuity Options which results in exposure to longevity risk and changes in Guaranteed Annuity Option take-up rates within the fund.

Operational Risk

The operational risk capital requirement increased over 2022, primarily reflecting an increase in the assessed exposure of risk to failure of third-party suppliers and an increase in the assessed impact from the risks of political and country instability.

Brexit

The UK adopted into UK law the Solvency II regulations and Binding Technical Standards as they stood at the end of the Brexit transition period on 31 December 2020. Consequently, the UK continues to adopt regulatory solvency requirements which are broadly aligned to those under Solvency II. UK life insurance companies are required to maintain Own Funds which are sufficient to withstand a 1-in-200 shock on a 1-year value at risk basis subject to certain absolute minimum requirements.

One area of divergence is that the PRA now publishes its own Technical Information, including risk-free rates and Volatility Adjustment, which must be used by UK Solvency II firms. The UK and EU are both conducting separate reviews of Solvency II which may lead to some further divergence, although both the UK and EU remain committed to the principles underlying Solvency II.

Risk Management

The Group manages risk based on risk appetite and policies established across the Aegon Group with appropriate local application. Aegon's integrated approach to risk management involves common measurement of risk and scope of risk coverage to allow for aggregation of the overall Aegon Group's risk position.

Risk mitigation techniques are employed within the business. Techniques are adopted to reduce risk exposures within risk appetite. Examples include reinsurance and derivative hedging programmes.

Sensitivity and scenario analysis is utilised to test the overall financial strength of the business and the exposure to specified risk exposures. Sensitivities and scenario analysis is a core part of the risk framework in allowing the business to measure, monitor and manage risk exposures at any time.

Climate change risk

The Group can support the transition to a climate resilient economy and a net zero world using both sides of its balance sheet. We finance the upside through our responsible investment framework, while mitigating the downside through integrating ESG into our risk management processes, and the savings and protection solutions we provide. The influence, both positive and negative, we can have as an investor is significant, and we have committed to transitioning our general account investment portfolio to net-zero greenhouse gas (GHG) emissions by 2050.

The Group does not operate energy or resource intensive processes as part of its direct business operations and is not aware of any incidents relating to these activities impacting the natural environment. Aegon's UK business operations have been carbon-neutral since 2016, which has been achieved by substituting its energy consumption with renewable sources and offsetting its remaining carbon emissions. We have selected carbon offset projects in close consultation with our customers, and to align the socio-economic benefits they bring in connection with our purpose.

In line with the net-zero commitment announced in November 2021, Aegon has set a supporting operational greenhouse gas emission reduction target to reduce the carbon footprint of its operational activities by 25% by 2025 (i.e. before the impact of green energy procurement and carbon offsetting has been applied). We expect the companies we invest in to have similar ambitions and, while our operational footprint as a business is relatively small, it is important that we set a good example. The Group supports the increased regulatory oversight of climate risk in the UK and the recommendations

set out by the Taskforce for Climate-Related Financial Disclosures (TCFD), and Aegon UK published a climate-related financial disclosure report on its website.

Full details of AUK Group's risk profile are described in Chapter C. Risk Profile.

D. Valuation for Solvency Purposes

Valuation

The valuation of assets and technical provisions for Solvency II purposes are derived predominantly from the same data and models as used in preparation of the AUK Group Consolidated Statutory Accounts, and a key internal process control is to reconcile from the audited Statutory Accounts to the valuation of assets and technical provisions for Solvency II reporting. Full details of the reconciliation between AUK Group's International Accounting Standards in conformity with the requirements of the Companies Act 2006 balance sheet and its Solvency II balance sheet are described in Chapter D. Valuation for Solvency Purposes.

E. Capital Management

Overview of 2022 and key results

For AUK Group, the Own Funds is the excess of assets over liabilities of the Group valued on a Solvency II basis, subject to adjustment for non-available assets. The Group holds capital to protect the interests of its policyholders, investors and other stakeholders. Under Solvency II, the Solvency Capital Requirement ('SCR') represents the amount of capital that the Group must hold, in addition to the assets backing the technical provisions, in order to ensure that it will still be in a position, with a probability of at least 99.5%, to meet its obligations to policyholders and beneficiaries over the following 12 months. The minimum level and composition of an insurer's Own Funds is then determined by reference to its SCR.

The UK and EU signed a Trade and Cooperation Agreement (TCA) on 24 December 2020, but it does not cover financial services. Therefore, following the end of the Brexit transition period at 23:00 on 31 December 2020, UK financial services undertakings are subject to the relevant regulations under UK statute; EU regulations no longer directly apply.

The Group's regulatory solvency requirements have been calculated on a UK Standard Formula basis (SF) as at 31 December 2022. The Group will change to report on a UK Partial Internal Model basis with effect from Q1 2023 following approval by the PRA on 16 March 2023.

Solvency II key figures

| Amounts in GBP millions | 2022 |
|--------------------------------------|---------|
| Solvency Capital Requirement (SCR) | |
| Eligible own funds to meet the SCR * | 2,304.0 |
| SCR | 1,476.7 |
| Solvency II ratio | 156% |
| Minimum Capital Requirement (MCR) | |
| Eligible own funds to meet the MCR * | 2,183.7 |
| MCR | 531.4 |

^{*}the Own Funds are all unrestricted Tier 1 capital

The year-end Solvency II ratio is 156% for the Group representing the Own Funds as a ratio of the SCR.

The Solvency II ratio (Own Funds/SCR) is a key performance indicator for the business.

The Group's year-end solvency ratio assessed on UK Partial Internal Model basis (178%) was above the target Operating level per the Capital Management Policy. The Operating level has not been calibrated to a Standard Formula, even though the Group's reported year-end solvency ratio is assessed on a Standard Formula basis, as we use the UK Partial Internal Model results for internal decision-making and the Group will report its solvency on a UK Partial Internal Model basis with effect from Q1 2023.

In accordance with the Solvency II rules, the Regulator allows companies to apply certain adjustments to calculation of their Own Funds and capital requirements. The Group applies adjustments under these rules. The impact of these adjustments on the Group's Solvency II ratio is set out below.

Solvency II ratio - impact of adjustments

| | 2022 |
|---|------|
| Actual Solvency II ratio | 156% |
| Solvency II ratio without volatility adjustment | 156% |
| Solvency II ratio without volatility and matching adjustments | 154% |

Use of transitional measures

Article 308b of the Solvency II Directive also allows for companies to use transitional measures to phase in the effect of changes arising from the implementation of Solvency II. AUK Group does not currently use these transitional measures.

Full details on AUK Group's Own Funds and SCR are provided in Chapter E. Capital Management.

A. Business and Performance

A.1 Business

A.1.1 Overview

Aegon UK plc and its subsidiaries form Aegon UK Group which operate under the laws of Scotland and the laws of England and Wales. Aegon UK plc is a public limited company domiciled and incorporated in England, and its subsidiaries registered addresses are noted in section A.1.5. The Group is not directly listed but, as a UK-based subsidiary of a listed Group based in the Netherlands, its governance aims to adhere to the principles of both the UK and Dutch Corporate Governance Codes.

The Group's principal activity is the provision of corporate and individual pensions, protection products, and savings and investment products in the UK. AUK Group is predominantly a long-term savings and protection business, supporting customers who are retired or saving for their retirement. Products are sold through its online platform, which enable advisors, employers, and individuals to buy and manage investments online, and to also have a single view of investments. In April 2023 it announced an agreement to sell its UK individual protection book to Royal London.

A.1.2 Regulators and auditor

The authorities responsible for regulatory supervision of AUK Group are:

Prudential Regulation Authority (or PRA)

Address : 20 Moorgate, London, EC2R 6DA

Telephone : +44 (0)20 7601 4444

• Financial Conduct Authority (or FCA)

Address : 12 Endeavour Square, London, E20 1JN

Telephone : +44 (0)20 7066 1000

The authority responsible for Solvency II group supervision of the Aegon N.V. Group is:

De Nederlandsche Bank (or DNB) - the Dutch Central Bank
 Address : Westeinde 1, 1017 ZN, Amsterdam

Telephone : +31 (0)20 524 9111

PricewaterhouseCoopers LLP is the external auditor of AUK Group who can be contacted as follows:

Address : Atria One, 144 Morrison Street, Edinburgh, EH3 8EX

Telephone : +44 (0)131 226 4488

A.1.3 Solvency II key figures

For AUK Group, the Own Funds is the excess of assets over liabilities of the Group valued on a Solvency II basis, subject to adjustment for non-available assets. The Group holds capital to protect the interests of its policyholders, investors and other stakeholders. Under Solvency II, the Solvency Capital Requirement ('SCR') represents the amount of capital that the Group must hold, in addition to the assets backing the technical provisions, in order to ensure that it will still be in a position, with a probability of at least 99.5%, to meet its obligations to policyholders and beneficiaries over the following 12 months. The minimum level and composition of an insurer's Own Funds is then determined by reference to its SCR. The Group's regulatory solvency requirements have been calculated on a UK Standard Formula basis (SF) as at 31 December 2022, but the Group will change to report on a UK Partial Internal Model basis with effect from Q1 2023.

In the following table the Solvency II key figures for AUK Group are presented:

Solvency II key figures

| Amounts in GBP millions | 2022 |
|-------------------------|---------|
| Own Funds | 2,304.0 |
| SCR | 1,476.7 |
| Solvency II ratio | 156% |

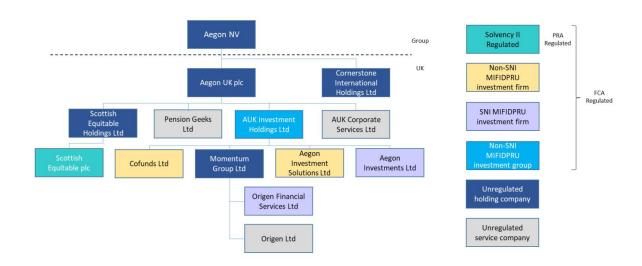
The 2022 Solvency II ratio is 156%. The Group manages its capital to its target capitalisation levels under the Aegon capital management framework. It has a Solvency II Operating level of 165% on a UK Partial Internal Model basis and the Group's year-end solvency ratio assessed on this basis was above the Operating level. The Operating level has not been calibrated to a Standard Formula, even though the Group's reported year-end solvency ratio is assessed on a Standard Formula basis, as we use the UK Partial Internal Model results for internal decision-making and the Group will report its solvency on a UK Partial Internal Model basis with effect from Q1 2023. The composition of the Group's Own Funds is discussed in more detail in Section E.1 of this report.

The Solvency II ratio (Own Funds/SCR) is a key performance indicator for the business. A higher Solvency II ratio provides a strong indication of the level of excess assets in the Group and hence the ability to utilise those assets to invest further in the business or to make dividend payments to the Aegon shareholder.

Capital generation is an indicator of the Group's ability to generate a surplus of assets over liabilities as well as releasing risk capital over time. In combination with the SII ratio we can derive and forecast the ability to generate future surpluses. Later in Section A, the underwriting and investment performance for the Group are set out which act as drivers of the overall business performance.

A.1.4 Ownership Structure

AUK Group is a wholly owned subsidiary of Aegon N.V. The following structure chart illustrates the Group within the wider Aegon UK and Aegon Group structure (simplified):



There were no changes to the Group structure during 2022.

A.1.4.1 Immediate parent undertaking

Aegon UK plc is a wholly owned subsidiary of Aegon Europe Holding B.V., which is a wholly owned subsidiary of Aegon N.V., the ultimate parent Group of the Aegon Group. Aegon UK plc and Aegon

N.V. are public limited liability companies, Aegon Europe Holding B.V. is a private limited liability Group. Aegon N.V. and Aegon Europe Holding B.V. are located in The Hague, Netherlands.

A.1.4.2 Ultimate parent undertaking

The results of AUK Group are consolidated in the accounts of Aegon N.V., the ultimate parent undertaking, which is incorporated in the Netherlands. Copies of the consolidated accounts of Aegon N.V. are available to the public and may be obtained from The Company Secretary, Aegon UK plc, Aegon Lochside Crescent, Edinburgh Park, Edinburgh, EH12 9SE, or from its website www.aegon.com.

A.1.5 List of principal subsidiaries, joint ventures and investments in associates

The parent company AUK plc has the following wholly owned, directly or indirectly, subsidiary undertakings operating in the UK which are involved in insurance or reinsurance business, pensions, asset management or services related to these activities. An asterisk (*) indicates holdings not held directly by the parent company.

| Name Principal Activity | | Holding % | Registered Address | | |
|--|---|--------------|----------------------------------|--|--|
| Scottish Equitable Holdings Limited | Holding Company | 100 | | | |
| Scottish Equitable plc* | Life Assurance, pension and other Long- term insurance business | 100 | | | |
| Aegon Investment Solutions Limited* | Sale of investment products | 100 | | | |
| Aegon Investment Solutions Limited – Nominee 1 (Gross) Ltd | Nominee (dormant) | 100 | | | |
| Aegon Investment Solutions Limited – Nominee 2 (Net) Ltd | Nominee (dormant) | 100 | Aegon Lochside Crescent, | | |
| Aegon SIPP Nominee Limited | Nominee (dormant) | 100 | Edinburgh Scotland | | |
| Aegon SIPP Nominee 2 Limited | Nominee (dormant) | 100 | EH12 9SE | | |
| Aegon UK Corporate Services Limited | Management Services | 100 | E1112 30E | | |
| Aegon Investment Solutions Limited – Nominee 3 (ISA) Ltd | Nominee (dormant) | 100 | | | |
| Scottish Equitable (Managed Funds) Ltd* | Reassurance of life assurance business (until 31 December 2009) (dormant) | 100 | | | |
| Aegon Pension Trustee Limited | Trustee (dormant) | 100 | | | |
| Aegon UK Property Fund Limited | Property holding company (dormant) | 100 |] | | |
| Aegon SIPP Guarantee Nominee Ltd | Nominee (dormant) | 100 |] | | |
| Newcast Property Developments (ONE) Limited* | Property holding company (dormant) | 100 | | | |
| Newcast Property Developments (TWO) Limited* | Property holding company (dormant) | 100 | | | |
| Cofunds Limited* | Sale of investment products | 100 | Level 26. | | |
| Cofunds Nominees Limited* | Nominee (dormant) | 100 | The Leadenhall | | |
| Dorset Nominees Limited* | Nominee (dormant) | 100 | Building, | | |
| Minster Nominees Limited* | Nominee (dormant) | 100 | 122 Leadenhall Street, | | |
| Cofunds Leasing Limited* | In Liquidation | 100 | London, | | |
| Lochside Nominees Ltd* | Nominee (dormant) | 100 | EC3V 4AB | | |
| Victoria Nominees Limited* | Nominee (dormant) | 100 | | | |
| Andrews Nominees Limited* | Nominee (dormant) | 100 | | | |
| Aegon Investments Limited * | Fund Management Activities | 100 | | | |
| Aegon UK Investment Holdings Limited | Holding Company | 100 | | | |
| Pension Geeks Limited | Engagement business | 100 |] | | |
| Momentum Group Limited* | Holding Company | 100 | Ascent 4, | | |
| Origen Limited* | Management Services | 100 | - 2 Gladiator Way Farnborough | | |
| Origen Financial Services Limited* | Independent Financial Advisers | 100 | Hampshire GU14 6XN | | |

The investment in Tenet Group Limited is not considered to be a material associate. The investment was fully impaired in 2022.

| Name | Principal Activity | Holding % | Registered Address |
|---------------------|--------------------------------|--------------|---|
| Tenet Group Limited | Independent Financial Advisers | 22.04% | 5 Lister Hill, Horsforth, Leeds, West Yorkshire, LS18 5AZ |

A.1.6 Material lines of business and material geographical areas.

The AUK Group is one of the UK's leading providers of corporate and individual pensions, protection products and investment products. The largest operating subsidiaries in the Aegon UK Group are Scottish Equitable plc and Cofunds Limited.

The Group's business strategy is focused on developing the business as the leading platform savings, investments and pensions provider in the market.

The Group's material lines of business are:

- Unit-Linked Savings ("Unit-Linked")
- With-Profits ("Insurance with-profit participation/Other Life")
- Protection ("Health and Other Life")
- Annuities ("Other Life")
- Provision of a consolidated investment platform ("Non-Insurance, investment related")

(Note: Solvency II classifications of insurance business shown in brackets for consistency with SFCR and Quantitative Reporting Templates (QRTs)).

The Unit-Linked savings portfolio includes c. £70bn of policyholder savings which are invested in a range of funds offered to our customers. The portfolio includes unit-linked savings on both traditional systems as well as our digital systems.

With-Profits is a pooled investment arrangement whereby all profits and losses of the With-Profits Sub-Fund (WPSF) are shared fairly amongst the participating investors. Typically these investments offer a minimum guaranteed return plus some stability in pay-outs through smoothing out the effects caused by short-term movements in investment markets. The WPSF is also liable to meet certain guarantee costs relating to unit-linked business. The Group has historically offered three types of withprofits investment, which are now closed to new business.

The Group offers a range of protection products including life insurance, critical illness, and income protection. In April 2023 it announced an agreement to sell its UK individual protection book to Royal London.

The Group also provides a consolidated investment platform, which aims to make investing easier for its intermediary and institutional customers and the investors they serve. The proposition is multi-dimensional, providing administrative services to a diverse range of clients such as financial advisers and wealth managers, intermediaries offering self-directed solutions, major institutions, Building Societies, other platforms and funds.

A.1.7 Employees

The average monthly number of employees during the year was 2,267 employed through an AUK Group subsidiary, Aegon UK Corporate Services Limited, the costs being re-charged to other companies within the Group.

A.1.8 Related party transactions

This section provides information about the material transactions during the reporting period with AUK Group's shareholders, with persons who exercise influence on AUK Group i.e., members of the Executive or Management Board. The second part of this section provides information on relevant operations and transactions within the Group.

Referring to section A.1.4 Ownership Structure, AUK Group is a wholly owned subsidiary of Aegon N.V. The transactions with Aegon N.V. during financial year 2022 were:

- On June 29, 2022, AUK Group paid a dividend of £50m to Aegon N.V.
- On November 25, 2022, AUK Group paid a dividend of £50m to Aegon N.V. taking the total for the year to £100m.

Material transactions with persons who exercise a significant influence on the undertaking

The transactions with Key Management during 2022 consisted of transactions related to remuneration of the active and retired members of the Executive and Management Board.

Key Management

The total remuneration expenses of AUK Group's Management consisting of the Executive and Management Board members in 2022 was £3.2m including bonuses, £0.8m in fees, and £0.1m in pension contributions. One Director received Aegon N.V. shares in relation to long-term incentive schemes during the year. The remuneration expenses include the highest paid director who received remuneration of £1.4m including bonuses during the year.

Relevant operations and transactions within the Group

AUK Group facilitates intra-group transactions (IGTs) to support intra-group efficiencies, including optimising economies of scale, processes, liquidity and capital management. Due to the nature of these activities, there is interaction with business units and affiliates within the Group, resulting in a diverse set of IGTs. These include intercompany loans, expense recharging and guarantees.

Loans

AUK Group utilises intercompany loans for operational liquidity and capital purposes. Within the Group, there are no material uncollateralised intra-group loans.

Guarantees

AUK Group and its subsidiaries provide guarantees for performance under contracts for certain aspects of the business transacted withing the Group. The agreements include, but are not limited to, letters of credit, maintenance of liquidity, capital and net worth maintenance agreements. The performance of these various entities under the terms of the agreements are regularly assessed to ensure that the entity has sufficient resources on a best estimate basis to meet the obligations guaranteed under the agreement. As a result, there is minimum exposure for these guarantees to the group.

A.2 Underwriting performance

This section provides an overview of the underwriting performance of the Group. All premium income arises in the United Kingdom.

Since the Group prepares its financial statements in accordance with IFRS, the underwriting performance information given in this section is on an IFRS basis. The table below shows the Group's premiums, claims, and expenses as included in the statutory accounts:

Underwriting performance

| Amounts in GBP millions | 2022 |
|---|-----------|
| Premium income | 3,480.4 |
| Premiums paid to reinsurers | 171.5 |
| Claims and benefits paid to policyholders * | (7,793.3) |
| Income from reinsurance ceded | 165.9 |
| Commissions and expenses | |
| Commissions | 49.8 |
| Investment management expenses | 33.7 |
| Administration expenses | 382.9 |
| Depreciation - right of use assets/fixtures & equipment | 10.3 |
| Deferred expenses | (39.6) |
| Amortisation of deferred expenses | 84.3 |
| Total Commissions and expenses | 521.4 |

^{* 2022} Claims and benefits paid to policyholders are negative due to impact of change in Technical Provisions resulting from negative investment performance (see Section A.3)

Premium income is specified in the table below by material line of business. On a Statutory Accounts basis, gross premiums, including recurring and single premiums, from insurance contracts and from investment contracts with discretionary participation features are recognised as revenue when they become receivable. For investment contracts without discretionary participation features where deposit accounting is required, the deposits are not reflected as premium income, but are recognised as part of the financial liability.

A reconciliation from the Statutory Accounts to Solvency II values is shown further below.

The Group utilises reinsurance in respect of the Protection portfolio which increased due to increased protection activity.

Claims and benefits paid to policyholders include changes in technical provisions as well as claims. The change in technical provisions includes new premiums in excess of claims and the impact of markets and methodology changes. (see results from financial transactions in A3.1).

In 2022, commissions paid were £49.8m and administration expenses were £382.9m. Net deferral and amortisation of expenses were £44.7m.

The table below shows the Group's premiums, claims, and expenses split by Solvency II lines of business. A reconciliation from the Statutory Accounts to these Solvency II values is then shown further below. Materially, there is no timing difference between premiums written and premiums earned.

Underwriting performance by material line of business (net of reinsurance) 2022

| | Premium | Claims | Expenses |
|--|---------|----------|----------|
| Amounts in GBP millions | written | incurred | incurred |
| Life | | | |
| Health insurance | 8.7 | 3.9 | 6.3 |
| Insurance with profit participation | 24.9 | 374.0 | 5.9 |
| Index-linked and unit-linked insurance | 8,095.9 | 7,579.9 | 309.3 |
| Other life insurance | 81.6 | 64.9 | 60.4 |
| Total | 8,211.1 | 8,022.7 | 381.9 |

More analysis can be found in Quantitative Reporting Templates S.05.01.02 Premiums, claims and expenses by line of business and S.05.02.01 Premiums, claims and expenses by country.

Disclosure requirements differ between Statutory Accounts Income Statement and Solvency II Premiums, Claims and Expenses, whereby the Solvency II requirement is to exclude movements in technical provisions and deferred acquisition costs to generate premium income, claims expense, and commission and expenses. A reconciliation is provided below.

Statutory Accounts Income Statement to Solvency II Premiums, Claims, Expenses Reconciliation

| 2022 | | | | | | | |
|---------------------------------|---------|------------|--------------|------------------|-------------|------------|--------------|
| | | Premiums | | Claims and | Income from | | |
| | Premium | paid to | | benefits paid to | reinsurance | | Commission |
| Amounts in GBP millions | income | reinsurers | Net Premiums | policyholders | ceded | Net Claims | and expenses |
| Statutory Accounts - Income | | | | | | | |
| Statement (Extract) | 3,480.4 | 171.5 | 3,308.9 | (7,793.3) | 165.9 | (7,959.2) | 521.4 |
| Non-Insurance entity expenses | | | | | | | (94.8) |
| Include Deposit Accounting | | | | | | | |
| Premiums/Claims | 4,902.2 | | 4,902.2 | 3,006.9 | | 3,006.9 | |
| Remove Change in Reinsurance | | | | | | | |
| Technical Provisions | | | | | (15.8) | 15.8 | |
| Remove Change in Technical | | | | | | | |
| Provisions | | | | 12,959.2 | | 12,959.2 | |
| Remove DAC Movement | | | | | | | (44.7) |
| Solvency II - S.05.01 (Extract) | 8,382.6 | 171.5 | 8,211.1 | 8,172.8 | 150.1 | 8,022.7 | 381.9 |
| | | | | | | | |

A.3 Investment performance

A.3.1 Investment income and expenses

This section provides an overview of the investment performance of the Group. The investment performance is specified by income and charges, and by type. The income can relate to the shareholder (or 'general account') or the policyholder, according to who bears the financial risks.

Investment performance

| Amounts in GBP millions | 2022 |
|-------------------------------------|------------|
| Investment income | 1,660.8 |
| Results from financial transactions | (12,522.4) |
| Total investment income | (10,861.6) |
| Other investment charges | - |
| Total investment charges | - |
| | |
| Total investment performance | (10,861.6) |

The investment income relates to income on policyholder and shareholder held investments in the period such as bond coupons and dividends, described in A.3.2 below.

The results from financial transactions relate to investment performance on investments held by policyholder and shareholder, described in A.3.2 below.

A.3.2 Overall investment performance

A breakdown of the investment income is outlined in the following table:

Investment income

| Amounts in GBP millions | 2022 |
|---|-----------------|
| Interest income | 354.0 |
| Dividend income | 1,269.8 |
| Rental income | 37.0 |
| Total Investment Income | 1,660.8 |
| Investment income related to general account Investment income for account of policyholders | 44.7 1,616.1 |
| Total Investment Income | 1,660.8 |

The Group's investment income mainly consists of interest income of £354.0m, and dividend income of £1,269.8m.

Investment income by asset class can be analysed as follows:

Investment income by asset class

| Amounts in GBP millions | 2022 |
|--|---------|
| Shares | 1,269.8 |
| Debt securities and money market instruments | 342.3 |
| Loans | - |
| Real estate | 37.0 |
| Other | 11.7 |
| Total | 1,660.8 |

A breakdown of the Results from financial transactions is outlined in the following table:

Results from financial transactions

| Amounts in GBP millions | 2022 |
|--|------------|
| Net fair value change on general account financial investments at fair value through profit or loss (all designated), other than derivatives | (160.8) |
| Realised gains and losses on general account financial investments | 2.3 |
| Fair value changes on general account economic hedges for which no hedge accounting is applied | (83.8) |
| Net fair value change on account of policyholder financial assets at fair value through profit or loss (all designated) | (12,227.7) |
| Net fair value change on investments in real estate for account of policyholders | (52.4) |
| Total | (12,522.4) |

A breakdown of net fair value change on general account financial investments at fair value through profit or loss (all designated), other than derivatives is outlined in the following table:

Net fair value change on general account financial investments at fair value through profit or loss (all designated), other than derivatives comprise:

| Amounts in GBP millions | 2022 |
|--|---------|
| Shares | (2.7) |
| Foreign currency gains & losses | 0.3 |
| Debt securities and money market investments | (158.4) |
| Total | (160.8) |

A breakdown of realised gains and losses on financial investments is outlined in the following table:

Realised gains and losses on financial investments comprise:

| Amounts in GBP millions | 2022 |
|--|------|
| Debt securities and money market investments | 2.3 |
| | |
| Total | 2.3 |

A breakdown of net fair value change on account of policyholder financial assets at fair value through profit or loss (all designated), other than derivatives is outlined in the following table:

Net fair value change on for account of policyholder financial assets at fair value through profit or loss (all designated), other than derivatives comprise:

| Amounts in GBP millions | 2022 |
|---|------------|
| Shares | (2,205.9) |
| Debt securities and money market investments | (1,802.4) |
| Separate accounts and unconsolidated investment funds | (7,612.5) |
| Derivatives | (606.9) |
| Total | (12,227.7) |

Equity markets decreased substantially during 2022, the FTSE All-Share index fell -3.16%, Euro Stoxx 50 -11.74% and S&P 500 -19.44%, conversely during 2021 the FTSE All-Share index increased 14.55%, Euro Stoxx 50 +20.99% and S&P 500 +26.89%. This has led to a decrease in net fair value change on shares and separate accounts and unconsolidated investment funds.

Gains and losses recognised directly in equity comprise items that may be reclassified subsequently to profit and loss

| Amounts in GBP millions | 2022 |
|---|-------|
| Losses on revaluation of available for sale investments | (0.5) |
| Total | (0.5) |

The gains and losses of investments recognised directly in equity consist of unrealised gains or losses of available for sale investments.

A.3.3 Collateralised securities

Investments include collateralised securities held in the AUK Group general account as follows.

Collateralised securities

| Amounts in GBP millions | 2022 |
|--|-------|
| Commercial mortgage backed securities (CMBS) | 83.5 |
| Asset backed securities - other (ABS) | 47.4 |
| Total | 130.9 |

AUK Group's interests in these unconsolidated structured entities can be characterised as basic interests, the Group does not have loans, derivatives, or other interests related to these investments. Specifically for CMBSs and ABSs the maximum exposure to loss is equal to the carrying amount. To manage credit risk the Group invests primarily in senior notes of CMBSs, and ABSs. The composition of the RMBSs, CMBSs and ABSs portfolios of the Group are widely dispersed looking at the individual amount per entity, therefore the Group only has non-controlling interests in individual unconsolidated structured entities.

The Group did not provide financial or other support to unconsolidated structured entities. Nor does the Group have intentions to provide financial or other support to unconsolidated structured entities in which the Group has an interest or previously had an interest. The Group did not recognise other interests in unconsolidated structured entities such as commitments, guarantees, provisions, derivative instruments, or other liabilities.

A.4 Performance of other activities

A.4.1 Other activities income and expenses

This section provides an overview of the performance of other activities (other than underwriting or investment).

Performance of other activities

| Amounts in GBP millions | 2022 |
|---------------------------------------|-------|
| Fee and commission income | 187.4 |
| Total performance of other activities | 187.4 |

Fees and commissions from investment management services and mutual funds are recognised as revenue over the period in which the services are performed or for sales activities where services have been rendered.

Fee and commission income

| Amounts in GBP millions | 2022 |
|----------------------------------|-------|
| Fee income from asset management | 88.3 |
| Other (see below) | 99.1 |
| Total fee and commission income | 187.4 |

Fee income from asset management principally relates to Fee income received for the platform assets under management.

Other fee and commission income was £99.1m in 2022. Of this, £95.9m relates to fee income on investment contract business, and £3.2m relates to introduction fees in relation to annuity new business now written by Legal and General.

A.4.2 Material leasing arrangements

As lessor, the Group has investments in real estate of c. £393m. The investment properties are fully leased out under cancellable operating leases. This is split over a range of commercial properties.

Under accounting standard IFRS16 Leases, lessees are required to recognise all leases other than short term leases on the balance sheet which reflect the Group's right to use an asset for a period of time and the associated liability for payments. The remaining contractual maturity of the lease liability is set out in the table below.

Future lease payments

| Amounts in GBP millions | | 2022 | |
|-------------------------|-------------|-----------|--------------|
| | Not later | | Later than 5 |
| | than 1 year | 1-5 years | years |
| Lease liabilities | 10.0 | 40.0 | 96.8 |

A.5 Any other information

All material information regarding the Business and Performance of AUK Group is covered earlier in this section.

B. System of Governance

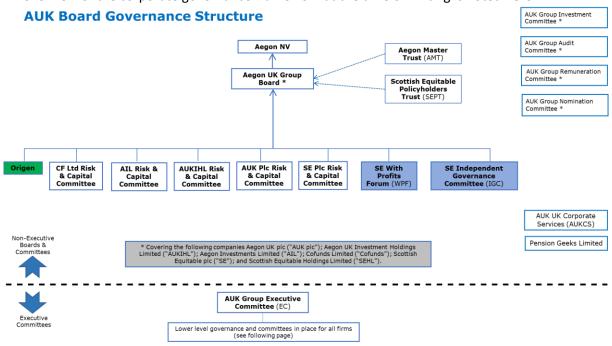
B.1 General Information on the System of Governance

B.1.1 Corporate governance

The ownership and regulatory structure of AUK Group is shown in section A.1.4 Ownership Structure. Our corporate governance structure is in place to ensure the safe and efficient management of the Group, its operations and to protect the interests of its customers.

As an insurance Group, AUK Group is required to meet the governance requirements of Solvency II including those requirements applying to Standard Formula (SF) firms. There is a 'System of Governance' in place including the oversight of the SF as detailed within this section.

An overview of the corporate governance framework at the time of writing is noted here:



This section will describe the key systems of governance as they relate to the Group within this section of the report.

B.1.1.1 AUK Group Board

The Aegon UK Group Board (AUKGB) is the statutory board of Aegon UK plc, Scottish Equitable plc, Scottish Equitable Holdings Limited, Aegon UK Investment Holdings Limited, Cofunds Limited and Aegon Investments Limited (each a "Company"). It has oversight of the Group and assumes overall management responsibilities for the Group.

The AUKGB's responsibilities include, without limitation:

- a. Strategy and Medium-Term Plan ("MTP") development and approval;
- b. Overseeing delivery of MTP including overall financials and performance as reported to Aegon NV Group;
- c. Capital and liquidity management and management of risk profile (including for SE the internal model);
- d. Control environment;
- e. Each Company's capital and liquidity position;

- f. Overseeing Aegon UK's approach to sustainability and stewardship and in particular its responsible investment and stewardship commitments;
- g. Oversight of Aegon UK's approach to the FCA's Consumer Duty in relation to ensuring customer outcomes are central to the Companies' strategy, policies, and controls;" and "Review and approve on behalf of each FCA regulated firm at least annually its assessment of whether customer outcomes are consistent with the FCA's Consumer Duty and agree any action required to address any identified risks or issues;
- h. Outsourcer and other third-party management;
- i. Market positioning of Aegon UK's proposition;
- j. Aegon UK's overall customer proposition (including customer experience, treatment and outcomes);
- k. Oversight of Change;
- I. People, talent and culture;
- m. Strategic relationships with stakeholders;
- n. PRA and FCA regulatory compliance and relationship and interactions;
- o. Aegon NV Group policy compliance and determining Aegon UK policies and overseeing Aegon UK policy compliance; and
- p. Overseeing Aegon UK's responsibilities as principal employer of the Aegon UK Defined Benefit Pension Scheme.

In respect of strategy and MTP development the AUKGB together with the Aegon UK Group Board Executive Committee will set the strategy for the Aegon UK Group. The delivery of this strategy will be managed by the Aegon UK Group Board Executive Committee under the oversight of the AUKGB.

Save for those matters (the "Reserved Matters") which require the prior written approval of the Executive Board and/or the Supervisory Board of Aegon NV ("NV") set out in the paper distributed by Aegon NV entitled "Aegon Approval Requirements" (as updated from time to time), the AUKGB has the authority to approve all matters, regardless of whether such matter(s) has been delegated to a committee or sub-committee.

The AUKGB should make proposals/recommendations to NV in relation to the Reserved Matters.

<u>Delegated Authorities</u>

- The matters set out in the terms of reference of the Board Risk & Capital Committee of each
 of Aegon UK plc, Scottish Equitable plc, Aegon UK Investment Holdings Limited, Cofunds
 Limited and Aegon Investments Limited's are delegated by the relevant Company's Board to
 its Risk & Capital Committee.
- The matters set out in the Aegon UK Group Board Audit Committee terms of reference are delegated by each Group's Board to the Aegon UK Group Audit Committee (the "GAC").
- The matters set out in the Aegon UK Group Board Remuneration Committee terms of reference are delegated by each Group's Board to the Aegon UK Group Remuneration Committee (the "REMCO").
- The matters set out in the Aegon UK Group Board Nomination Committee terms of reference are delegated by each Group's Board to the Aegon UK Group Nomination Committee (the "NOMCO").
- The matters set out in the Aegon UK Group Board Investment Committee terms of reference are delegated by each Group's Board to the Aegon UK Group Investment Committee (the "IC").
- The matters set out in the Aegon UK Group Board Executive Committee terms of reference are delegated by each Group's Board to the Aegon UK Group Executive Committee (the "EC").
- In respect of SE, the matters set out in the With-Profits Forum ("WPF") terms of reference are delegated by the SE Board to the WPF.

The SE Board has established an Independent Governance Committee (IGC) with the purpose, in summary, of representing the interests of workplace pension scheme members.

B.1.1.2 AUKG Executive Committee (EC)

The purpose of the EC is to provide executive management on behalf of the Aegon UK Group Board ("AUKGB") and the Board of Directors of Aegon Investment Solutions Limited ("AISL").

The AUKGB and Board of AISL is entrusted with the task of supervising and advising the EC on the management of the Aegon UK group, as well as overseeing the strategy of the Aegon UK group and the general course of its business.

The AUKGB is responsible for promoting the long-term sustainable success of each Group, generating value for the shareholder and contributing to wider society. Its role is to provide leadership within a framework of prudent and effective controls which enables risk to be assessed and managed. The AUKGB must take into account the interests of stakeholders – the shareholder, customers, employees, regulators and others.

The EC's role includes making decisions to enable each Group to discharge its legal and regulatory obligations in accordance with the applicable legal and regulatory regime and promote the long-term sustainable success of each Group, generating value for the shareholder and contributing to wider society.

In addition, the EC will act on behalf of the relevant Trustees of the trust-based pension schemes of the Aegon UK group.

B.1.1.3 AUKG Audit Committee (Committee of the Board)

The Aegon UK Group Board Audit Committee is a committee of the Aegon UK Group Board ("AUKGB") from which it derived authority and to which it regularly reports. The Committee is concerned with the business of each of the companies within the remit of the AUKGB.

The Committee has authority to investigate any matters within its responsibilities and to obtain such information and explanations as it may require from any director, officer, or employee of the companies.

The responsibilities of the Committee include Internal Controls; Financial Reporting; External Audit; Internal Audit; Litigation; Compliance, Whistleblowing and Fraud; Regulatory Risk; and Reporting. Whistleblowing arrangements in the firm are governed by the Audit Committee.

B.1.1.4 Board Risk and Capital Committees (Committee of the Board)

Each Company's Board Risk and Capital Committee is a committee of the Board of each Company from which it derives its authority and to which it regularly reports. Its purpose is to provide oversight, approvals on behalf of, and make recommendations to, the Board, in respect of risk and certain capital matters.

The Committee has authority to investigate any matters within its responsibilities and to obtain such information as it may require from any director, officer, or employee of the AUKG.

The primary responsibilities of the Board Risk and Capital Committees are Risk Management and Capital and Liquidity Management.

In relation to With-Profits matters, the remit of the Scottish Equitable plc Board Risk and Capital Committee is to consider risks in relation to such matters in the context of the impact they may have on the Non-Profit Sub-Fund (NPSF) and the shareholder.

B.1.1.5 AUKG Remuneration Committee (Committee of the Board)

The Remuneration Committee ("REMCO") is a committee of the AUKGB from which it derived authority and to which it regularly reports. The purpose of REMCO is:

- to make recommendations to the Boards of the Companies on the remuneration philosophy
 of Aegon UK including the framework for the remuneration of the Aegon UK executives and to
 determine and review remuneration packages. In particular, REMCO set the overarching
 principles and parameters for a remuneration policy on an Aegon UK wide basis to ensure
 REMCO has appropriate oversight and sufficient understanding of overall remuneration policy;
- on behalf of the Boards of the Companies, to determine and regularly review specified remuneration packages, including incentive structures and awards, pension rights and any compensation payments, for each of the executive directors, the members of the Aegon UK Executive Committee and the Company Secretary;
- on behalf of the Boards of the Companies, to regularly review (but not determine) specified remuneration packages, including incentive structures and awards, pension rights and any compensation payments for Material Risk Taker (as defined in the Conflict of Interest Policy) and other senior executives whose remuneration is not subject to paragraph 1.2 above (which are those employees who exercise a significant influence function or whose activities could have a significant impact on the risk profile of the entity); and
- to consult with the Aegon UK Chief Executive Officer about their proposals relating to the remuneration of other executives (being the direct reports of the Aegon UK Chief Executive Officer).

B.1.1.6 Nomination Committee (Committee of the Board)

The Nomination Committee is a committee of the AUKGB from which it derived authority and to which it regularly reports. The purpose of the Nomination Committee is:

- to make recommendations to the Boards of the Companies (as defined below) in relation to the appointment of executive and non-executive directors and direct reports of the Aegon UK Chief Executive Officer; and
- to lead the process for appointments to the Board of each Company, to review the
 composition of and succession to each Board and recommend to each Board the appointment
 of executive and non-executive directors following a formal and rigorous review process. This
 involves an on-going assessment of the overall balance and performance of each Board and
 their individual members, ensuring a strong and effective executive and non-executive team
 is in place.

B.1.1.7 With-Profits Forum (WPF) (Committee of the Board) & the With-Profits Committee

The purpose of the WPF is to act as the forum in which the responsibilities of the Scottish Equitable plc Board relating to the governance of With-Profits business can be discharged. This includes dealing with potential conflicts of interests and ensuring equity between with-profits policyholders and shareholders. The WPF reports directly to the SE plc Board. Scottish Equitable Policyholders Trust Limited ("SEPT") has the right to be represented on the WPF.

Decisions made on matters within the remit of the WPF are reported to the SE plc Board.

Responsibilities in relation to the following matters have been delegated to the WPF by the AUK Group Board (i) Annual Bonus Policy, (ii) Terminal bonus and Market Value Reduction (MVR) policy, (iii) Investment Policy and Strategy, (iv) Principles and Practices of Financial Management (PPFM)

compliance, (v) Scheme compliance, (vi) Estate distribution and guarantee charge, (vii) Maintenance of the PPFMs, (viii) Treating Customers Fairly, (ix) Annual Report to With-Profits policyholders, (x) Solvency position, (xi) Management Actions, (xii) Identification of With-Profits Sub-Funds, (xiii) Investment Decisions, (xiv) Incident Resolution and (xv) Discretionary Benefits.

In relation to Risk management, the WPF will undertake the following tasks/functions in relation to the with-profits funds of the Company:

- Review and recommend for approval by the SE plc Board With-Profits specific risk appetite statements (including defining the preferred management actions allowed for in solvency testing), ensure there are effective mechanisms to monitor against stated appetites and approve change or waiver requests;
- Receive and review risks reports, the With Profits section of the ORSA and, where requested, risk-specific reports and analyses relevant to the WPSF, challenging the assessment, measurement and management actions in relation to these risks. In particular assess risk appetite and policy breaches and ensure appropriate action is being undertaken to address the issue;
- Review and approve the approach to and management of material risks to the WPSF. This
 includes the review of asset risk and insurance risk exposures and appropriate techniques to
 manage these exposures including, but not limited to, reinsurance arrangements and hedging
 transactions.

Additional matters may be delegated by the SE plc Board to the WPF from time to time.

SEPT is contracted to act as the With-Profits Committee of Scottish Equitable plc. The With-Profits Committee is an advisory rather than decision making body and its terms of reference is aligned to the requirements set in Chapter 20 of the Financial Conduct Authority's Conduct of Business Rules. The purpose of the With-Profits Committee is to advise the Board on all aspects relating to management of the WPSF, ensuring that with-profits policyholders' interests are appropriately considered. Although, as required by the AUK Group scheme of demutualisation, SEPT is funded by the Group, the directors of SEPT are independent of AUK Group and in particular are not directors or employees of SE plc or Aegon UK.

B.1.1.8 Executive Risk and Capital Committee (ERCC)

The ERCC is a second line committee established to monitor, oversee and challenge the management of risk and capital issues, challenge and recommend risk policy, direct corrective action or escalate issues to the Aegon UK Group Executive Committee, the Board Risk and Capital Committees of Aegon UK plc, Cofunds Limited, Scottish Equitable plc, Aegon Investments Limited, and Aegon UK Investment Holdings Limited, the Aegon UK Group Audit Committee, and the Aegon UK Corporate Services Limited Board as appropriate.

B.1.1.9 Internal Model Management Committee (IMMC)

The IMMC is a sub-committee of ERCC with a remit to monitor and control the management of/or change to AUK models as stipulated in the Model Risk Management Framework, ensuring the ongoing appropriateness of the models, and escalating issues to the ERCC, the AUK Group Board or the Group Risk and Capital Committee ("GRCC") as appropriate.

B.1.1.10 Management Investment Committee (MIC)

The Management Investment Committee (MIC) is a committee which considers, oversees and makes recommendations to the EC on all matters relating to investments of Scottish Equitable plc ("SE"), and all matters relating to investments of Aegon UK plc.

Investment governance within the responsibility of the MIC covers SE's general accounts assets, SE's with profits fund assets, SE's unit linked assets (including those not managed by Aegon Asset Management) and the management of Aegon OEIC fund assets by AIL. The MIC has authority to make decisions in relation to certain matters delegated to it. Matters which have not been resolved to the satisfaction of the MIC are to be escalated to the EC.

B.1.1.11 Key functions

Key functions are all held by Board members or direct reports of the CEO or another EC or Management Committee member. All key function holders participate in relevant governance committees giving access to the Board and key decision making. One exception to this is the independent Chair of the With-Profits Committee who is a director of SEPT and not of the AUK Group.

AUK Group has implemented the following four key control functions: risk management, compliance, internal audit and the actuarial function. These functions have been in place within Aegon for many years.

- Risk management
 - The Group Chief Risk Officer (CRO) is the function holder for risk management.
- Compliance
 - The Group CRO is also the key function holder for Solvency II Compliance. This is a 2nd line role given Solvency II independence requirements.
- Internal Audit
 - The Chief Internal Auditor (UK) is the function holder for Internal Audit. In line with the requirements, Internal Audit is fully objective and independent from all other functions. The Chief Internal Auditor (UK) has an escalation path and primary reporting line to the Chair of the Aegon UK Group Audit Committee. In addition, the Chief Internal Auditor (UK) has an escalation path to the Group Chief Audit Executive and UK Chief Executive Officer.
- Actuarial function

The Chief Actuary is the Head of the Actuarial Function and is a direct report to the Chief Financial Officer (CFO).

The holders of these roles have direct access to the Board or relevant Board Committees. The Audit and Risk & Capital Committees review and assess the effectiveness of the Risk, Compliance, Actuarial and Internal Audit functions annually ensuring they have the necessary authority, resources and independence.

B.1.2 Remuneration policy

B.1.2.1 AUKG Remuneration Committee

All Remuneration within AUKG (including employees acting on behalf of AUK Group) is overseen by the REMCO. Decisions of the REMCO are taken by a quorum of independent Non-Executive Directors and Aegon N.V. shareholder representatives.

B.1.2.2 Aegon Group Global Remuneration Framework

Aegon has developed the Aegon Group Global Remuneration Framework (AGGRF) to govern all remuneration in the Aegon Group, including within AUKG. The AGGRF is reviewed annually by Aegon N.V.

The AGGRF sets out Aegon Group's remuneration philosophy, principles, and guidelines to be applied to all staff. It has been developed to comply with applicable remuneration regulation. In the UK, the requirements of the FCA Code and PRA Senior Insurance Managers Regime are taken into account in its application.

The AGGRF contains specific rules applicable to the remuneration of the Aegon N.V. Executive Board, Material Risk Takers, and Control Function Staff. It is further supported by detailed methodologies to ensure risk alignment of remuneration policies and practices within the risk tolerances of the Aegon Group. The AGGRF supports Aegon Group HR strategy and local business objectives to:

- attract, retain, motivate and reward a highly qualified and diverse workforce
- align the interests of executives, managers and all other staff with the business strategy and risk tolerance, values and longer-term interests of Aegon Group as a whole, as well as those of the individual reporting units concerned
- provide a well-balanced and performance-related compensation package to all staff, taking into account shareholder and other stakeholder interests, relevant regulations, and Aegon Group corporate responsibilities.

The AGGRF has the following key pillars, and all remuneration in the Aegon Group must comply with these principles:

- Aegon remuneration is employee-oriented
- Aegon remuneration is performance-related
- Aegon remuneration is geared towards internal and external equity
- Aegon remuneration is risk-prudent

In setting remuneration packages for individual employees, AUKG adopts a job evaluation approach. All roles are evaluated according to recognised job evaluation methodology and are then benchmarked against industry data to ensure that total reward (fixed compensation, variable compensation, and contractual benefits) is appropriate to the particular role and local market conditions.

B.1.2.3 Fixed and Variable Compensation

Remuneration packages within AUKG are categorised into Fixed and Variable Compensation. Fixed Compensation includes Basic Salary, Employer Pension Contributions, and contractual benefits. Variable Compensation is any type of remuneration that is not fixed. It includes participation in a performance bonus scheme appropriate to the employee's role. Other forms of variable pay such as sign on bonuses, retention bonuses, and variable severance pay are only permitted in exceptional circumstances and are subject to strict governance. Variable Compensation is limited to a maximum % of Basic Salary for all employees.

Variable Compensation paid to AUKG employees is from a bonus pool determined by Group performance. The funding of the pool is determined by performance against financial and non-financial indicators which are agreed by the REMCO at the start of each performance year, and which are aligned to AUKG and Aegon Group's Medium-Term Plan. From 1 January 2022, employees in sales' roles have been integrated into the main bonus pool as with all other employees.

The allocation of individual awards to employees from the bonus pool is determined by personal performance against individual financial and non-financial objectives.

B.1.3 Material transactions with shareholders

Dividends amounting to £100m were paid by AUK Group to its parent company during 2022.

B.2 Fit and proper requirements

B.2.1 Requirements

AUKG is committed to a policy of proactive compliance with the PRA and FCA rules. The PRA/FCA expect adherence to standards of behaviour and conduct. These standards are expected as a minimum, and represent good business, ethical, and HR practice.

Apart from ensuring that individuals are made aware of their responsibilities, there are two main areas where AUKG has implemented rigorous processes and procedures:

- 1. the vetting and verification of individuals, and
- 2. the maintenance of clear organisational accountabilities: for both individual and group decisions.

The Board should have at its disposal:

- an affinity with and knowledge of the insurance industry, the financial services' market and Aegon UK's businesses;
- a passion for and knowledge and experience in delivering services to meet customer needs through marketing, distribution channels and the application of information technology and, in particular in relation to their financial needs, through investment management;
- experience in the business world both nationally and internationally;
- an understanding of the characteristics of the form of government and regulation and the social aspects of, as well as developments in, each of the countries within the United Kingdom in so far as relevant to the Group's businesses;
- actuarial, financial, accounting and business economics' expertise and the ability to judge issues in the areas of risk management, solvency, currencies and investment and acquisition projects;
- knowledge of and experience in the management of with-profits business;
- experience with, and understanding of the administrative procedures and internal control systems in a large organisation;
- an understanding of employment relationships, human resources and social developments;
- an understanding of public policy, regulatory and legal matters, corporate governance and social, ethical and professional standards; and
- experience and knowledge in the area of executive remuneration.

B.2.1.1 Vetting and verification of Approved Individuals

Those about to be appointed into a Senior Manager Function or Control Function role go through an AUKG vetting and verification process, prior to the application to the PRA/FCA. This applies whether the individual is an external or an internal appointment and whether the appointment arises as the result of restructure, succession planning, or redeployment.

To ensure that AUKG meets its regulatory obligations, it carries out 'due diligence' prior to the application being submitted to the PRA/FCA. In essence this requires AUKG to ensure that all the information provided is factually accurate.

Appointment to an approved role is conditional upon AUKG obtaining satisfactory information from the vetting and verification checks and PRA/FCA approval being granted. In assessing fitness and propriety, the PRA/FCA (and AUKG under the 'due diligence' process) consider both the relevance and the importance of any matter which comes to their attention which suggests that a person might not be 'fit and proper'.

B.2.1.2 Criminal Record Checks

Approved roles are subject to a check from the Criminal Records Bureau (CRB) and/or the Scottish Criminal Records Office. The information provided, includes details of cautions, reprimands or final warnings, as well as convictions. The check must be satisfactory to AUKG and the PRA/FCA for the appointment to be confirmed. Once the AUKG checks have been carried out satisfactorily, all required information is submitted to the PRA/FCA to go through its approval process.

B.2.1.3 Maintenance of clear organisational accountabilities

AUKG has processes in place to ensure the maintenance of clear organisational accountabilities for key decisions. These processes govern both collective and individual decision making.

The collective element is covered by AUKG high level committee structures, which deal with the corporate governance frameworks of the organisation. Each committee has its own terms of reference which covers its remit, membership, and operating/reporting requirements. In addition to this, individual Approved Persons are required to agree and maintain up to date documentation on their role. This includes a job description outlining the main responsibilities of the role. The job description should reflect both the PRA/FCA Controlled Function(s) that apply and details of any high-level Boards and Committees that the individual sits on, either as Chairperson or member. The significance of this is that the individual's responsibilities for both collective and individual decisions are reflected.

| Name | SMF position held | Role |
|------------------------|-------------------|---|
| Mike Holliday-Williams | SMF1/SMF3 | Chief Executive Function/Executive Director |
| Jim Ewing | SMF2/SMF3 | Chief Finance Function/ Executive Director |
| Alison Morris | SMF4 | Chief Risk Function |
| Colin Black | SMF5 | Head of Internal Audit Function |
| Duncan Russell | SMF7 | Group Entity Senior Manager |
| Mike Rogers | SMF9/SMF13 | Chairman/Chair of the Nomination Committee |
| Mike Davies | SMF10 | Chair of the Board Risk & Capital Committee |
| Helen Heslop | SMF11 | Chair of the Audit Committee |
| Theresa Froehlich | SMF12 | Chair of the Remuneration Committee |
| Brian Duffin | SMF15 | Chair of the With-Profits Committee |
| Sharon Thomas | SMF16/SMF17 | Compliance Oversight/Money Laundering |
| | | Reporting Officer |
| Dougy Grant | SMF18 | Other Overall Responsibility |
| Ronnie Taylor | SMF18 | Other Overall Responsibility |
| Andrew Manson | SMF18 | Other Overall Responsibility |
| Brian Christie | SMF18 | Other Overall Responsibility |
| Sarah Barry | SMF18 | Other Overall Responsibility |
| James MacKenzie | SMF18 | Other Overall Responsibility |
| Leigh-Ann Plenderleith | SMF20 | Chief Actuary Function |
| Alan McBride | SMF20a | With-Profits Actuary Function |
| Nick Rodway | SMF24 | Chief Operations Senior Management Function |

B.2.2 Process for assessment

The FCA and PRA Senior Manager and Certification Regime (SMCR) came into force on 10 December 2018 for insurers. The new regime was implemented to ensure the majority of firms (commencing with insurers) followed the same standards that were implemented for banks several years before.

The SMCR seeks to ensure that the senior persons who are running insurers, or who have responsibility for key functions at those firms, behave with integrity, honesty, and skill.

One of the regulators' key themes is senior management responsibility and accountability. Both regulators continue to stress that it is the individual and collective responsibility of senior management to ensure that firms comply with its regulatory obligations.

The objective of the Senior Manager Regime (for insurers) is to enhance the governance structures of Solvency II insurance firms. The regime reaffirms standards of fitness, propriety, and conduct for individuals that fall within scope and reflects the regulators' increased focus on greater personal responsibility and accountability.

The scope of the SMCR covers senior managers function holders who are subject to pre-approval by the regulators and/or FCA for a controlled function who are effectively running the insurer.

The Group ensures it has appropriate persons identified and approved in line with the SMCR regime.

B.3 Risk management system including the Own Risk and Solvency Assessment

B.3.1 Risk management system

B.3.1.1 AUK Group's Enterprise Risk Management Framework

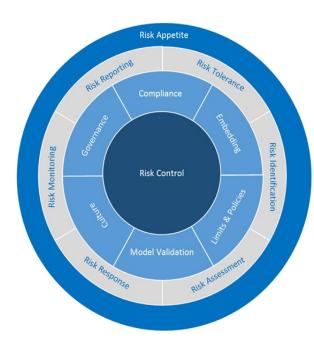
This section includes a description of the Group's Enterprise Risk Management (ERM) framework including risk appetite, risk tolerance, risk identification, risk assessment, risk response, risk reporting and monitoring, and risk control.

For Aegon, enterprise risk management involves:

- Understanding risks the Group faces.
- Maintaining a Group-wide framework through which risk return trade-offs can be assessed.
- Maintaining risk tolerances, risk indicators and supporting policies, for the level of exposure to a particular risk or combination of risks.
- Monitoring risk exposure and actively maintaining oversight over the Group's overall risk and solvency positions.

The ERM framework is represented by the diagram shown:

The ERM framework can be split into various components. The principles and requirements in the context of ERM concern both financial and operational risks.



Risk Appetite and Risk Tolerance: The Group sets a risk appetite for the business which articulates its risk objectives and attached limits for the key risks. This is articulated in the form of a risk appetite (the directional and core strategic view of risk) and the risk tolerance (setting out clear limits which are monitored against for financial strength, liquidity, continuity, risk balance, business performance and risk culture). Risk tolerance places reliance on the ability to enter into run-off safely. Risk appetite and tolerance is reviewed on an annual basis.

Risk Identification: The Group aligns to the Aegon Group Risk Universe which captures all material risk that the Group is exposed to. An emerging risk process is in place to ensure the appropriateness of the risk universe and the risk management framework.

Risk Assessment: The capital model quantifies the risks to which the business is exposed, and capital is held to meet those risks.

Risk Reporting, Monitoring, and Response: Risks are monitored and formally reported through the governance structure. This takes various forms including, but not limited to, Risk Appetite monitoring, Risk Policy compliance, Incident reporting and Compliance Reporting. Mitigating actions are documented as required.

Risk Control: The ERM framework is supported and embedded by a strong risk culture throughout the Group. This is vital to ensuring that adherence to and use of the ERM is active on a day-to-day basis.

B.3.1.2 Aegon's risk governance framework

The risk governance framework is aligned to the corporate governance structure outlined earlier in this section.

B.3.1.2.1 Risk Management Function

The UK Risk function is led by the UK Chief Risk Officer who has reporting lines to the Group CRO and the UK CEO. Together with the Group Risk department of Aegon N.V. and the relevant Risk and Capital Committees this forms the second line of defence of the Group.

The main roles and responsibilities of the Risk function include:

- Development and maintenance of the ERM framework, which facilitates the identification, measurement, and management of risk, provides integrity of models and cash flows in the Group and protects the Group's reputation.
- Sharing of good practices and working together on relevant case studies/external standards in order to develop, adopt and maintain relevant standards of practice throughout Aegon.
- Support implementation of the ERM framework, risk methodology and standards of practice where needed.
- Provide subject matter expertise to businesses through review of key initiatives, assumptions, and results across all important reporting metrics. Monitor risk exposures and compliance with aspects of risk policies, in particular risk tolerance and risk policy limits.
- Ensure appropriate risk management information is prepared for use by the Management Committees, EC, and the relevant Company's Board Risk and Capital Committee.
- Oversight for material risk, balance sheet, and commercial decisions taken throughout the Group.
- Own and oversee the implementation of the AUK Group Partial Internal Model.

The UK CRO leads the UK Risk function, is a member of the EC and attends the Board Risk and Capital Committees and Audit Committee.

The main objectives of the UK CRO are to:

- Maintain an organisation-wide and aggregated view on the risk profile of the Group.
- Oversee compliance with the enterprise risk management framework.
- Advise management on risk related matters, including risk tolerance, risk governance, and risk policies.
- Promote a strong embedded risk management culture across the business.
- Engage with regulators and legislators to understand, influence, and support the business response to proposed Government policy and regulations.
- Document the design of the Internal Model.
- Ensure that risk models are properly tested and validated.

- Oversee the model change framework and the validation framework.
- Analyse the performance of and suggest improvements to the Internal Model.

The CRO delivers this accountability with support from Group Risk Methodology, the UK Chief Actuary, the UK CFO, and the UK Finance function.

The activities allocated to the risk management function under Solvency II as set out in Article 44 of the Directive straddle activities owned by the UK Risk Team, the Aegon Group Risk Team, and the UK Finance Team:

(a) The overall internal model is a Group internal model and, as applied to the UK business, is owned by the UK CRO. This includes the underlying risk universe and wider ERM Framework. The UK CRO chairs the IMMC which is responsible for monitoring and controlling the management of change to the internal model and escalating as appropriate.

The Group Risk methodology team are responsible for the design of the market related and operational risk related methodologies of the Internal Model (IM). The UK Chief Actuary is responsible for the design of the non-market related methodologies of the IM and ensuring that the methodologies developed by Group Risk are appropriate for the UK. Group Risk and the UK Chief Actuary are jointly responsible for the design of the aggregation methodology.

The UK Chief Financial Officer (CFO) is responsible for implementing the IM methodologies supported by the Actuarial Function.

(b) The UK CRO is accountable for the testing and validation of the IM which provides an independent validation of the IM. The accountability for testing is delivered through oversight of testing undertaken by model owners and the accountability for validation is delivered through independent validation from teams comprising members from UK and Group risk. Independent validation is evidenced through component reports and the Overarching Validation report.

Validation reports are approved by the UK CRO and the Group Head of Operational and Model Risk Management in line with Group Model Validation policy. A UK Model Validation Committee facilitates this approval process.

The model owners (Group Risk methodology team or UK Chief Actuary) are responsible for maintaining the appropriate implementation of the IM. The model owners are required to respond to and address validation points arising. This is evidenced through Group Model Validation Policy, Validation Reports, and Overarching Validation Report.

(c) The CRO is accountable for documenting the design of the IM, the model change framework and the validation oversight to the framework. This is evidenced through Group Model Validation policy, Group Model Change Policy, AUK Model Change Log, and IMMC ToR.

The Group Risk methodology team and the UK Chief Actuary are responsible for documenting the implementation of the SF methodology. The UK CFO is responsible for documenting the SF reporting processes. Model owners are responsible for documenting model changes in line with the model change policy.

(d) The UK CFO is responsible for controls and testing around individual model runs. The UK CRO is accountable for analysing the performance of the SF. The Risk function will independently assess the performance of the model by means of validation (and supporting assessments) and produce

reports summarising the SF performance at component and overall levels. This is embedded through Overarching Validation Report and the ORSA report.

The UK CFO is responsible for carrying out a P&L Attribution, stress & scenario testing, and other activity to assess the performance of the internal model and producing summary reports covering the outcome of these exercises. The Risk function may request a P&L Attribution or specify scenarios to support their assessment.

(e) The CRO is accountable for reporting to the AMSB (Administrative Management and Supervisory Body) on the performance of the IM. The CRO is accountable for communicating to the AMSB on the identified weaknesses in the model and progress of improvements. Formal reporting is delivered annually through the Overarching Validation report and ongoing reporting is delivered through Validation Management Information.

The Group Risk methodology team and the AUK Chief Actuary are responsible for implementing appropriate improvements. This is implemented and controlled through Group Validation Policy, Validation Reports, Overarching Validation Report, Model Change log, IMMC ToR, Executive Risk and Capital Committee ToR, and the ORSA report.

IMMC monitors and controls the management of/or change to the Group's models as stipulated in the Model Risk Management Framework, ensuring the ongoing appropriateness of the models, and escalating issues to the ERCC, the relevant Company's Board Risk and Capital Committee, or the Group Risk and Capital Committee (GRCC) as appropriate. Internal Model applications and major changes are approved by the AUK Group Board following review and recommendation from IMMC, ERCC, and the relevant Company's Board Risk and Capital Committee.

B.3.2 Own Risk and Solvency Assessment

The Own Risk and Solvency Assessment ('ORSA') is a key internal process for managing the business. It is a requirement under Solvency II, Pillar 2, that firms produce an ORSA report on at least an annual basis. This section outlines the ORSA process and purposes.

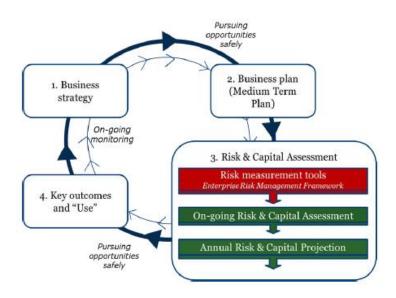
B.3.2.1 ORSA process overview

A graphical overview of the ORSA process is shown in the figure below. This process is based on the following key working assumptions:

- The process is iterative and subject to on-going monitoring to ensure the ORSA responds to changes impacting the business.
- The business strategy for AUK Group is clearly set.
- The financial strategy for AUK Group must be clearly set to support the business strategy.
- The business plan combines the business and financial strategy to calculate key results.
- The Risk and Capital Assessment must include the identification, measurement, management and monitoring of risk. The capital needs of the business must be considered taking account of the proposed strategy and the acceptable level of the associated risks in pursuit of that strategy. The assessment must take into account both the present and the future.
- The internal model is a key tool used in the measurement and quantification of risk. For the 2022 ORSA, the Solvency II Pillar 1 capital for AUK Group is on a UK Standard Formula basis. This will change to a UK Partial Internal Model basis for the 2023 ORSA.
- The output from the business strategy, financial strategy, business plan and the risk and capital assessments is used to inform business decisions.
- "Use" applies across a spectrum of areas including Asset and Liability Modelling, product development and pricing, business strategy, risk management, and performance management.

All of the above must be evidenced.

AUK Group's ORSA process overview:



B.3.2.2 ORSA Governance

The ORSA governance is embedded within the corporate governance structure of AUK Group and has been structured as follows:

Executive Committee

The Executive Committee is responsible for: (i) the direction of the MTP and ORSA process, (ii) integration of business strategy into the MTP and ORSA process, (iii) the key decision making in respect to MTP and ORSA processes, and (iv) escalation to the AUK Group Board.

AUK Group Board

In the context of the ORSA, the AUK Group Board is responsible for the AUK Group elements of: (i) Challenge and approval of the MTP results, (ii) final sign-off of the ORSA report, (iii) discuss and approve quarterly risk reporting and capital reporting results, (iv) approval of the Capital Management and Dividend Policy, including approval of the Extreme Event scenarios, (v) approval of Risk Appetite, and (vi) approval of ORSA policy; and (vii) approval of Quarterly Risk and Capital reporting results.

B.3.2.3 Chronological execution of the ORSA

The ORSA report is presented and reviewed, at least annually. Key sections are updated as required throughout the year following changes in risk profile.

B.3.2.4 Capital Management

Solvency II is the primary metric adopted within the ORSA. Solvency II is a risk-based capital regime which has policyholder protection central to its aims. The SF has been used to determine solvency needs. Additional capital in the form of a capital buffer is set as part of the ORSA process and represents the level of target capital which enables the business to withstand plausible events whilst still being able to meet regulatory capital requirements.

An economic capital model is used for internal purposes of capital and risk management. For AUK Group, there is strong alignment to Solvency II requirements with few notable differences of an economic view versus a regulated view. The concept of contract boundaries for instance is removed to give an economic view.

The Group also uses financial forecasts to cover the medium-term financial outlook of the business, including forecasts of solvency positions and key performance indicators under a variety of management decisions. This is a key element of the MTP and ORSA.

Monitoring and managing the level of risk within AUK Group against the Risk Tolerance Statements is a key risk management tool. The Risk Tolerance Statements, and the effective management against those, increase the likelihood of AUK Group achieving its business objectives and are key to meeting the Solvency II requirements and the Capital Management Policy.

B.4 Internal Control system

B.4.1 Internal Control system

To ensure there are appropriate controls around financial reports including AUK Group's SF, Balance Sheet, and Own Funds, AUK Group has a range of tools and validation procedures. This section provides an overview of the Enterprise Risk Management (ERM) Framework and the tools and procedures which enable a robust internal control system and regulatory compliance. This section is split into three as follows:

- 1. Enterprise Risk Management Framework (B.4.1.1)
- 2. Implementation within AUK Group (B.4.1.2)
- 3. Compliance Function (B.4.2)

B.4.1.1 Enterprise Risk Management Framework

AUK Group complies with the Aegon Group ERM Framework. This sets out the framework against which business areas assess risks, including the capturing and assessment of control activities. AUK Group adopts Group policies and frameworks with some tailoring to local requirements.

B.4.1.2 Implementation within AUK Group

The AUK Group Risk Framework operates through a three lines of defence model with clear reporting and escalation lines defined. This model also extends to the operation of the SF.

1st Line of Defence Internal Control Activities

A number of activities across the 1st line of defence comprise the Internal Control Framework:

- Financial Control Standards outline the required process, high-level controls and governance relating to processes undertaken within Finance. The standards have been written to ensure a core understanding of the core principles for ensuring robust processes are in place with a suitable controls framework.
- A Sarbanes Oxley (SOx) compliance programme is managed by the Finance Function, in accordance with regulatory requirements and the Group SOx methodology.
- A Quality Model is in place within the administration functions to ensure accurate and appropriate processing of customer data.
- A suite of policies which are regularly reviewed and refreshed through governance are adopted to manage the risks that arise in the running of the business in a consistent manner within AUK Group's risk appetite. All employees are required to operate within the policy guidelines.
- Risk and assurance actions are recorded, tracked and monitored through the risk system and are subject to oversight from the structure of governance committees and Boards which regularly review and challenge risk MI as well as monitoring compliance with the ERM framework.
- A formal review of risk and control activities (including administrative and accounting
 procedures) is undertaken by accountable executive and control function holders on a semiannual basis, culminating in the completion of an Internal Control Certificate which supports

- the signing of the Governing Body Certification in the SFCR that Aegon UK Group has complied in all material respects with the PRA rules.
- Information Security Compliance checks are performed in compliance with the Aegon Group Information Security Policy and minimum standards which is monitored through the use of the Enterprise Information Risk Management Application.
- Business continuity testing is in place and regularly tested in accordance with the Business Continuity Policy and the IT Systems Risk Policy.
- All staff are required to complete mandatory computer-based training / eLearning modules
 on a regular basis to ensure they have an understanding of all key requirements including
 legislative, regulatory, and the Aegon Group Code of Conduct.
- AUK undertakes an annual employee engagement survey. Risk Culture is an important element of the survey and appropriate actions are put in place to ensure that a strong risk culture is maintained.

2nd Line of Defence Internal Control Activities

The activities undertaken by management within the 1st line of defence are subject to review, challenge, and oversight by the Risk Function. This includes co-ordinating risk reviews and monitoring compliance with the risk framework.

Reporting on the internal control framework activities as detailed above is covered in quarterly risk management information which is provided to each Company's Board Risk and Capital Committee.

Additional assurance activities are performed over internal controls by the Risk Function as follows:

- Independent assurance over the robustness and appropriateness of the PIM through Independent Model Validation for use in risk management and the calculation of Solvency II Pillar 2 capital requirements.
- Review and challenge of Solvency II results reporting.
- Specific and thematic reviews are undertaken on a regular basis under a Regulatory Risk Monitoring programme within AUK Group.

3rd Line of Defence Internal Control Activities

The Internal Audit function is independent of senior management, which has responsibility for the first and second lines of defence and is therefore able to provide independent assurance opinions on the effectiveness of the systems of internal control, risk management, and governance. The Internal Audit function provides independent assurance over the internal controls by undertaking specific and thematic reviews in line with guidance from the Institute of Internal Auditors.

B.4.2 Compliance

B.4.2.1 Objective of the function

The objectives of the Risk Team cover both Solvency II Compliance and broader aspects through the Regulatory Compliance function. The objective is to support the AUK Group Board, Audit and Board Risk & Capital Committees in ensuring that AUK Group acts in line with relevant legal, regulatory requirements and group risk tolerance. In this role, the function promotes and fosters compliance with laws and regulations. Delivered well, strong regulatory compliance enables the organisation to act with integrity and enable optimal service delivery to the Group's clients.

B.4.2.2 Compliance Risk

'Compliance risk' at AUK Group is covered through Legal, Regulatory, Conduct and Compliance Risk which is defined as: The risk that losses occur resulting from non-voluntary legal liabilities, inadequate legal documentation; or products, services, people and actions failing to deliver the reasonable expectations of its customers and other stakeholders; or failure to comply with laws, regulations and internal Group rules and policies, as well as late identification of significant and potential legal and regulatory developments.

B.4.2.3 Compliance Risk Appetite

AUK Group aims to be compliant with all applicable laws and regulations, internal Group rules and policies governing its operations, and established good business practices. AUK Group takes steps to ensure that this requirement is embedded in the culture of its business operations.

B.4.2.4 Tolerance

Where a situation requires a deviation from Risk Appetite, a formal Risk Acceptance is logged and subject to regular review. Where the application of a rule or guidance is open to interpretation, AUK Group may make a judgement if it can evidence a reasonable argument for its actions and the interpretation does not result in AUK Group taking any unacceptable risks.

In judging the application of a rule or guidance that is open for interpretation, AUK Group considers the following to be unacceptable:

- Customer financial loss or loss of rights due to non-compliance with applicable regulatory requirements;
- Implementation of any product, service, process or system that does not meet regulatory requirements;
- Implementation of any product, service, process or system that is likely to result in loss of customer or intermediary confidence in the Group's ability to conduct business compliantly; and
- Business practices that do not display integrity and may damage AUK Group's reputation.

B.4.2.5 Role of the Compliance Function

The Compliance Function for AUK Group is a sub-component of the Risk Function. Where reference is made below to the 'Compliance Function', this is delivered by the Risk function. The Compliance Function:

- Advises the Board, Audit and Board Risk & Capital Committees on the assessment and definition of the Compliance Risk Appetite and the risk tolerance levels;
- Advises on the acceptance of specific risk events based upon impact analysis;
- Raises awareness of Compliance Risk Appetite and established good business practices;
- Supports Management by identifying, assessing and overseeing the mitigation of Compliance Risks: and
- Reports on compliance matters that warrant the attention of the Board. Such reports must include as a minimum exceeded compliance risk tolerance levels and unacceptable business practices.

B.4.2.6 Group and local Compliance Functions

The AUK Group Compliance Function is also supported by the Group Compliance Function. The Group Compliance Function supports the Executive Board and Management Board (of Aegon N.V.) by informing them about relevant compliance subjects. The Group Compliance Function is, on behalf of the Management Board, responsible for ensuring that the entire Aegon organisation operates within a clearly defined global compliance framework. The Group Compliance Function proactively advises the Management Board on acting in a compliant manner, both from a strategic and an operational perspective.

B.5 Internal Audit function

B.5.1 Internal Audit function

Aegon's Internal Audit Function ("Internal Audit") assists the Senior Management Team and the Audit Committee in protecting Aegon's assets, reputation, and sustainability by independently and

objectively evaluating the design, implementation and effectiveness of internal controls, risk management and governance processes. The Internal Audit function is the third line of defence.

To ensure the appropriate influence, authority, independent position and direct access to the appropriate parts of the organisation the Chief Internal Auditor (UK) has an escalation path and primary reporting line to the Chair of the Aegon UK Group Audit Committee and secondary reporting lines to the Global Chief Internal Audit Executive and UK Chief Executive Officer.

Internal Audit's main tasks and responsibilities are:

- Prepare and execute a risk-based audit plan which is approved by the Audit Committee.
- Identify, and agree with management, opportunities to improve internal controls, risk management and governance processes and verify that such improvements are implemented properly and within a reasonable period of time.
- Provide a global perspective on thematic topics across Group and Business Unit level by performing end-to-end audits.
- Assist in the investigation of significant suspected fraudulent activities within Aegon or conduct special reviews or consulting which may not usually be included in the scope of Internal Audit and notify the regulator of the results of these activities.
- Issue periodic reports to management and Audit Committee, summarising the progress and results of the annual audit plan, as well as on the sufficiency of Internal Audit resources.
- Assemble and maintain a professional audit staff with sufficient knowledge, skills, experience, and professional certifications to meet the requirements of the Audit Charter.
- Ensure the Audit Committee (and wider senior management) are kept informed of emerging trends and successful practices in internal auditing.
- Consider the scope of work of the external auditors, regulators, and internal compliance and risk management teams, as appropriate, for the purpose of providing optimal audit coverage to the organisation at a reasonable overall cost.
- Coordinate and work together with other control and monitoring functions (e.g. Risk Management, Compliance, and external auditors).
- Execute audits on the functioning of the first and second lines of defence.
- Administer the AUK Speak Up policy and independently investigate Speak Up disclosures and reportable concerns as they arise. Report annually outcomes of Speak Up investigations to the Aegon UK Group Audit Committee.

B.5.2 Independence and Objectivity of the Internal audit function

The Internal Audit function is independent of senior management, which has responsibility for the first and second lines of defence and is therefore able to provide independent assurance opinions on the effectiveness of the systems of internal control, risk management, and governance.

Internal Audit executes its duties freely and objectively in accordance with the Institute of Internal Auditors' International Standards for the Professional Practices of Internal Audit including the Code of Ethics, as well as with Aegon policies and procedures. Internal Audit's policies also align with local professional auditing standards, including the Chartered Institute of Internal Auditor's guidance for Effective Internal Audit in the Financial Services Sector.

Internal Audit avoids any conflicts of interest and accesses the expertise and knowledge necessary to undertake work in respect of specialist business functions.

The Chief Internal Auditor verifies that any resource used that is not employed by internal audit departments possesses the necessary knowledge, skills, and other competencies to execute the duties

of Internal Audit. These resources are appropriately assigned to audit teams or to otherwise assist the internal auditors and comply with the principles of the Audit Charter.

Internal Audit do not perform any operational roles in areas where they are required to provide assurance. Internal audit personnel do not perform reviews of business areas or functions in which they have had management or operational responsibility in the last 12 months or are otherwise conflicted. In respect of the Speak Up policy, Internal Audit administer this on behalf of the Executive, to provide staff with independent channels of communication to raise concerns and to investigate those raised. Separate arrangements are made by the Board for periodic assurance over Speak Up procedures.

B.6 Actuarial Function

The Actuarial Function is fulfilled by a number of teams within the business and overall accountability for the function rests with the AUKG Chief Actuary. The AUKG Chief Actuary is responsible for providing information and assurance as required for the Board and the Group Chief Actuary to place reliance on the work of the AUKG Actuarial Function.

The objective of the Actuarial Function is to assist the Board in the effective discharge of its responsibilities by:

- Ensuring appropriate methodology and best estimate assumptions for the valuation of the liabilities and related items, including procedures that ensure timely review and appropriate level of granularity on an ongoing basis;
- Ensuring that insurance liabilities and related items are valued and reported properly, including choice of valuation approach, reflection of uncertainty and management discretion, model set-up and other relevant components of valuation;
- Furnishing senior management with actuarial analysis and advice at least concerning:
 - appropriateness of data, assumptions and methodologies used to determine technical provisions and related items including items that are deemed to require future attention;
 - adequacy of reinsurance arrangements;
 - o impact of strategic or management decisions on liabilities;
- Supporting management in the execution of an effective underwriting policy, also covering pricing and product development, by providing expert opinions;
- Ensuring compliance with regulatory actuarial (reporting) requirements, including local actuarial sign-off on adequacy of reserves;
- Supporting the Risk Management Function in the development of local capital methodology and undertaking appropriateness assessment of capital methodology developed by Aegon N.V. for application across the Aegon Group;
- Calculating the SCR and informing the Board of the regulatory solvency position against approved targets, and making asset and liability management proposals to sustain or improve this position.

B.7 Outsourcing

B.7.1 External outsourcing arrangements

External outsourcing arrangements are arrangements of any form between an organisation and a supplier, by which the supplier performs a function or an activity, whether directly or by sub-outsourcing, which could otherwise be performed by the organisation itself.

Outsourcing risk is considered material when "a function or activity is a critical or important function or activity on the basis of whether this function or activity is essential to the operation of the

undertaking as it would be unable to deliver its services to policyholders without the function or activity."

Examples of significant and material processes that, if performed by another entity, would be classified as material outsourced arrangements include:

- Provision of customer administration or back-office support services;
- Risk management and internal control related functions including compliance, internal audit, actuarial services and financial accounting;
- Product development and pricing;
- Asset and portfolio management;
- Underwriting and claims handling;
- Supplier Hosted Data Storage & Application Services (e.g. Cloud Computing);
- IT maintenance and support;
- Reinsurance administration;
- The ORSA process.

Outsourcing arrangements and material suppliers impact operational risk as a result of potential material changes to and reduced control over the related people, processes, and systems. To manage outsourcing arrangements all entities and business units of AUKG follow the Sourcing and Outsourcing and Supplier Management Policies. The aim of these policies is to ensure that arrangements entered into by AUKG which can result in material risk (i.e. risk classification severe and significant) are subject to appropriate due diligence approval and on-going monitoring and governance. All material risks arising from these activities should be appropriately managed to ensure that AUKG is able to meet both its financial and service obligations.

The Group's main external critical supplier arrangements are UK operations supporting our Traditional Products operations, mail/print services, investment fund processing, Protection operations and Platform technology development support. The Group also has external critical supplier arrangements outside the UK, primarily in India and USA, supporting back-office operations, data processing, and technology platforms.

B.7.2 Intra-group outsourcing arrangements

The Group has material intra-group outsourcing agreements. The Sourcing and Outsourcing and Supplier Management Policies (taken together) is the written outsourcing policy and the risk assessment process applied under it to classify outsourcing arrangements ensures that critical or important operational functions get appropriate consideration. By following the outsourcing policy for Intra group outsourcing the Group ensures that the performance of these functions is not impaired by such arrangements.

The Group's intra-group arrangements are as follows:

- Aegon Asset Management provides both investment management and administration services.
- Global Technology Services Management of infrastructure for Mainframe, Distributed, email, Internet and Security Services

B.7.3 Material intra-group outsourcing arrangements

The material intra-group outsourcing arrangements at AUK Group level are:

 An intra-group agreement between Aegon UK Corporate Services Ltd and AUK Group entities relating to operating expenses and overhead expense recharges.

B.8 Any other information

All material information regarding the Systems of Governance for AUK Group is covered earlier in this section. The Systems of Governance described are fully embedded in the business. To ensure the Systems of Governance are operating effectively, a regular cycle of Board effectiveness and Terms of Reference compliance is undertaken.

C. Risk Profile

General

Risk exposure

As an insurance group, AUK Group is exposed to a variety of risks. Some of the Group's largest exposures are to changes in financial markets (e.g. interest rate and equity market risks) that affect the value of the investments held, and the liabilities from products that the Group sells. Other risks include insurance related risks, such as changes in mortality and the persistency rates as well as the operating expenses for the business. In the investment group, this extends to lower profitability and loss of large institutional or large retail accounts. The AUK group is also exposed to operational risk as described in section C.5.

The Group manages risk based on risk appetite and policies established across the Aegon Group with appropriate local application and consideration. These are key elements on the Aegon Risk Management Framework applicable to the Group. More generally, Aegon's integrated approach to risk management involves common measurement of risk and scope of risk coverage to allow for aggregation of the overall Aegon Group's risk position.

The risk appetite and policies set limits for the Group's exposure to major risks. The limits in these policies in aggregate remain within the Group's overall tolerance for risk and the financial resources available within the Group. Operating within this risk appetite framework, the Group employs risk management programmes including asset liability management (ALM) processes and models and hedging programmes (which are largely conducted via the use of derivatives and Unit Matching).

The Group operates a Derivative Use Policy to govern its usage of derivatives. These policies establish the control, authorisation, execution, and monitoring requirements of the usage of such instruments. Risk policies and risk appetite are subject to an annual refresh. In relation to Unit Matching, the Group holds a liquidity requirement to ensure sufficient cash is held to cover the costs of the repurchase of units matched in a severe stress scenario.

In this section we make a distinction between Aegon UK Investment Group ('AUKIG') and the insurance entity SE plc. Within SE plc, we make a distinction between the Non-Profit Sub-Fund (NPSF), wholly owned by the shareholder, and the With-Profits Sub-Fund (WPSF) where the profits arising in the fund, but also the risk exposures, reside with the with-profits policyholders (unless otherwise stated).

In 2022, the PRA notified Aegon UK of their decision to exercise supervision of AUK Group from yearend 2022 onwards. Consequently, Solvency II results for AUK Group are now reported to PRA. There are no prior period results as this reporting commenced on 31 December 2022. The Group's regulatory solvency requirements have been calculated on a UK Standard Formula basis (SF) as at 31 December 2022. The Group will change to report on a UK Partial Internal Model basis with effect from Q1 2023 following PRA approval on 16 March 2023. We note that the underlying risk profile of AUK Group is the same whether it is reported on a Partial Internal Model or a Standard Formula basis.

The Investment Firm Prudential Regime (IFPR) became effective for AUKIG from January 2022. Under the IFPR, the AUKIG 'Internal Capital Adequacy Assessment Process' (ICAAP) is replaced by 'Internal Capital and Risk Assessment' (ICARA). The underlying risk profile of the business remains the same. The inaugural ICARA for 2022 was approved in February 2023. As at 31 December 2022, the 2021 ICAAP is the relevant assessment of capital for the AUKIG.

Risk concentration

Concentration risk for financial risks is measured and managed at the following levels:

- Concentration per risk type: Risk exposures are measured per risk type as part of AUK Group's
 internal model. A risk tolerance framework is in place which sets risk limits per risk type, and
 which promotes diversification across risk types;
- Concentration per counterparty: Risk exposure is measured, and risk limits are in place per counterparty as part of the Credit Name Limit Policy; and
- Concentration per sector, geography, and asset class: AUK Group's investment strategy is translated in investment mandates for its internal and external asset managers. Through these investment mandates limits on sector, geography, and asset class are set.

Moreover, concentration of financial risks is measured in the AUK Group business planning cycle. As part of business planning, the resilience of AUK Group's business strategy is tested in adverse scenarios:

- Plausible Adverse Scenario, reflecting a downturn in financial markets, combined with nonfinancial stresses.
- Stagflation Scenario, reflecting market stresses in a high inflation scenario (higher inflation, interest rates, credit spreads and an equity downwards shock) and non-market stresses.
- Inflation Scenario, which reflects the impact of expenses remaining at inflated prices significantly impacting policyholder behavior including lower new business and increased policyholder exits.

No allowance is made in these adverse scenarios for management actions that are available to mitigate the impact of the scenarios.

Risk mitigation

Risk mitigation techniques are employed within the business. Techniques are adopted to reduce risk exposures within risk appetite. Examples include reinsurance, Unit Matching and derivative hedging programmes.

Reinsurance is actively adopted for the Protection products that we sell through SE plc. A Reinsurance Use policy is in place to set the limits for reinsurance use and the processes and controls required to be in place. This is subject to regular review and oversight.

Derivatives and Unit Matching are both used in SE plc as part of our ALM strategy to mitigate our exposures to market movements. A Derivatives Use Policy is in place to set limits for derivative use and the processes and controls required to be in place. This and the ongoing management of the Unit Matching programme are both subject to regular review and oversight.

Risk sensitivities

Sensitivity and scenario analysis is utilised to test the overall financial strength of the business and the exposure to specified risk exposures. Sensitivities and scenario analysis is a core part of the risk framework in allowing the business to measure, monitor and manage risk exposures at any time. The methods and assumptions used primarily rely on the PIM whereby the probability and impact of risk events, either individually or combined can be determined. The models, scenarios, and assumptions used are reviewed regularly and updated as necessary.

Results of AUK Group's sensitivity analyses, as at 31 December 2022, are presented throughout this section to show the estimated sensitivity of the Solvency II financial strength to various potential risk events. Management action is taken into account to the extent that it is part of Aegon's regular policies

and procedures, such as established hedging programmes. The sensitivities are updated on a quarterly basis and form a key component of the ORSA.

This section discusses each risk category, per the Solvency II Delegated Acts Article 95, in turn as follows:

- Underwriting risk (C1)
- Market risk (C2)
- Credit risk (C3)
- Liquidity risk (C4)
- Operational risk (C5)
- Other material risk (C6)

The risk factors identified as for the ICAAP derives directly from the Aegon Enterprise Risk Management Framework, and so are consistent with the risk factors adopted in the insurance companies for capital assessment under Solvency II.

The table below shows the breakdown of the SF SCR components by risk module. The total net SCR after diversification is £1,477m.

Solvency Capital Requirement for AUK Group

| Amounts in GBP Millions | | 2022 |
|---|---|---------|
| C.2 Market risk | Market Risk | 1,180.1 |
| C.3 Credit risk* | Counterparty default risk | 117.0 |
| C.1 Underwriting risk | Life underwriting risk | 1,411.5 |
| | Health underwriting risk | 16.0 |
| | Diversification | (625.8) |
| Basic Solvency Capital Requirement | | 2,098.8 |
| C.5 Operational risk | Operational risk | 46.8 |
| | LAC-TP ** | (292.5) |
| C.6 Other material risk | LAC-DT | (444.8) |
| | Capital requirement for other financial sectors | 68.4 |
| SF SCR *** | | 1,476.7 |

^{*} In this summary presentation, the credit risk values represent counterparty exposure only, with other credit risk relating to financial investments (spread risk, migration risk and default risk) included within Market Risk.

Significant risk exposure change in the period

In 2022, as part of the equity hedging strategy, SE plc continued with the active Unit Matching programme, rebalancing quarterly to re-align with risk appetite. The equity put options were also restruck at 80% 'moneyness' during September 2022 to give the same level of protection as the previous year and consistent with the assumption in the SE plc business planning cycle.

^{**} Loss absorbing capacity of technical provisions (LAC-TP) refers to the management actions available to the With-Profits Sub-Fund (WPSF) to reduce the impact of stressed scenarios. These are a combination of regular management actions, such as change of investment strategy, and other management actions that may be implemented in more extreme conditions to maintain the solvency of the fund.

Prudent Person Principle

AUK Group only invests in assets that we can properly identify, measure, manage, control, and report. Assets held to cover Technical Provisions are invested in a manner appropriate to the nature and duration of the corresponding insurance liabilities. The overall aim is aligned to Article 132 of the Solvency II Directive to only make investments for AUK Group clients that a "prudent person" would make.

The assets backing unit–linked technical provisions are invested as closely as is possible to the corresponding unit-linked liabilities, other than where Unit Matching is applied.

SE plc may hold small investments in each underlying unit-linked fund in excess of the amount required to cover the underlying technical provisions in order to facilitate the investment and disinvestment of assets in these funds. The vast majority of these investments in excess of technical provisions account for the value of future profits from customer investments in the funds. We may also consider it appropriate to pool liquidity across funds where it is in the interests of our customers to do so.

Assets covering other Technical Provisions are invested in line with our agreed risk tolerance and to ensure that our liabilities to customers can be met as they fall due. We also set our investment strategy to avoid concentration risk as set out above.

Off-balance positions and Special Purpose Vehicles

There are no significant off-balance sheet positions for AUK Group. The Group does not currently utilise Special Purpose Vehicles.

C.1 Underwriting risk

C.1.1 Underwriting risk description

Underwriting risk exposures arise as a result of changes in demographic experience such as mortality and persistency.

The following sources of underwriting risk are recognised under the Risk Management Framework:

| Risk | Description |
|------------------|---|
| Longevity | The risk that improvements in life expectancy result in higher-than-expected |
| | benefit payments for annuity business |
| Mortality | The risk of higher numbers of deaths than expected resulting in lower profits |
| | and/or higher than expected claim payments on unit-linked and protection |
| | business |
| Life Catastrophe | The risk that a one-off event could cause a large increase in claim payments |
| | over the next year e.g. a pandemic |
| Morbidity | The risk that higher levels of sickness or lower levels of recovery rates result in |
| | higher-than-expected claims for protection business |
| Lapse / | The risk that lapse rates are higher or lower than expected resulting in lower |
| Policyholder | profits and/or higher claim payments than expected |
| Behaviour | The risk that policyholder behaviour leads to higher or lower guarantee claims |
| Expenses | The risk that the value of future expenses is higher than expected resulting in |
| | lower profits |

SE plc monitors and manages its underwriting risk by underwriting risk type. Attribution analysis is performed on earnings and reserve movements in order to understand the source of any material variation in actual results from what was expected. SE plc also performs experience studies for

underwriting risk assumptions, comparing SE plc experience both to expected industry experience as well as combining SE plc's experience and industry experience based on the depth of the history of each source to Aegon's underwriting assumptions. AUK Group may take action to reduce expense levels over time in order to mitigate any unfavourable expense variation.

C.1.2 Underwriting risk assessment

AUK Group is exposed to underwriting risk as follows:

| Risk | Exposures |
|------------------|--|
| Longevity | SE plc: |
| , | Value of NPSF inwardly reinsured annuities from Phoenix Group |
| | Value of Guaranteed Annuity Options and Guaranteed Minimum Pensions in |
| | the WPSF |
| | AUKIG: |
| | Not applicable in AUKIG firms |
| | AUK: |
| | Value of liabilities of the staff defined benefit pension scheme |
| Mortality | SE plc: |
| | Value of individual protection liabilities (although largely reinsured) |
| | Value of future fee income on NPSF unit-linked Traditional Products and |
| | Platform business |
| | AUKIG: |
| Life Catestuands | Not applicable in AUKIG firms |
| Life Catastrophe | SE plc: |
| | Value of individual protection liabilities (although largely reinsured) Value of future fee income on NPSF unit-linked Traditional Products and |
| | Platform business |
| | AUKIG: |
| | Not applicable in AUKIG firms |
| Morbidity | SE plc: |
| , | Value of individual protection liabilities (although largely reinsured) |
| | AUKIG: |
| | Not applicable in AUKIG firms |
| Lapse / | SE plc: |
| Policyholder | Value of NPSF unit-linked Traditional Products and Platform business |
| Behaviour | Value of individual protection liabilities |
| | Value of net cost of guarantees in the WPSF |
| | Value of Guaranteed Annuity Options (GAOs) in the WPSF |
| | AUKIG: |
| | Value of future fee income |
| Expenses | SE plc |
| | Value of future expenses in the NPSF |
| | AUKIG: |
| | Value of future expenses |

Risk exposure is measured using the Solvency II Standard Formula and ICAAP for each risk type for SE plc and AUKIG respectively.

Risk profile change in period:

Assumption update

The annual assumptions update took place in Q4 2022. Multiple updates were made to underwriting assumptions and actuarial models. The most relevant are:

- The SE plc unit-linked persistency assumptions were updated. The updated assumptions include allowances for the anticipated impact of the cost of living crisis and Pensions Dashboard on policyholder behaviour.
- The maintenance expense assumptions were reviewed to reflect an updated cost analysis and our best estimate view of the effects of a number of cost management initiatives. The updated assumptions allow for the impact of +1% overlay to salary inflation to reflect that the salary inflation allowed for in the MTP is a stretching target.

For other underwriting risks, AUK Group manages the risks by regularly reviewing the experience, holding capital to cover the extreme adverse events to ensure policyholder benefits are protected to a high degree, monitoring the risk exposures against risk limits (which are set in accordance with the Risk Appetite), and actively looking for risk mitigation opportunities where appropriate.

C.1.3 Risk concentration

Risk limits are set for each underwriting risk type (mortality, longevity, policyholder behaviour, and expenses) as outlined in Sections B and C. AUK Group uses reinsurance transactions with the external market to lower the concentration of certain risks, e.g. through excess of loss or quota share reinsurance contracts, within SE plc.

C.1.4 Risk mitigation

Mortality and Morbidity

The general approach adopted by AUK Group in relation to the SE plc Protection portfolio is to limit risk through widespread use of reinsurance. Currently this results in reinsurance of around 95% of the benefit at risk for long term individual protection business. Group protection business was recaptured in 2021. Variations from this level will occur from time to time to reflect the terms available in the market, the type of business (life, critical illness, permanent health insurance) and the length of risk involved.

Expense Risk

This is the risk that expenses increase by more than expected due to reduced efficiency and other factors. AUK Group has in place expense management processes to mitigate this risk, and the partnership deal with Atos completed in 2019 reduces AUK Group's expense risk going forward.

Lapse Risk

The Group is exposed to lapse risk under contracts where it takes a number of years for annual charges to recoup expenses incurred. The Group has a number of processes in place which are designed to improve the retention of in-force business.

Longevity Risk

The only annuity business remaining during 2022 was an inward reinsurance from Phoenix Group. No new annuity business is written in Aegon UK Group, with an arrangement in place under which Legal & General may provide annuities arising from vesting policies. This significantly reduces the Group's exposure to longevity risk.

C.1.5 Risk sensitivity

AUK Group undertakes a range of stress and sensitivity testing to determine both the potential losses that could arise as a result of changes in underwriting experience and also any additional impacts on solvency coverage levels that could arise, for example as a result of changes in Risk Margin or SCR.

The Standard Formula sensitivities are calculated by applying risk-level movements in the equivalent internal model sensitivities to the Standard formula base position. There is no allowance for movement in the Staff Pension Scheme in the Standard Formula sensitivities due to materiality.

Based on stress scenarios calibrated according to the Aegon PIM and allowing for the impact of risk mitigating strategies, the potential losses that may arise from key underwriting risks are set out below. The sensitivities represent an increase or decrease in lapse rates, a decrease in mortality rates over best estimate and an increase in expenses, resulting in an increase/decrease in solvency ratio. Delta shows the impact on SF solvency position at Q4 2022 (156%).

Risk Sensitivity

| Amounts in GBP millions | Own Funds | SCR | Ratio | Delta |
|-----------------------------|-----------|---------|-------|-------|
| Underwriting | | | | |
| 20% increase in lapse rates | (216.7) | (115.0) | 153% | (3%) |
| 20% decrease in lapse rates | 291.6 | 117.4 | 163% | 7% |
| 5% decrease in mortality | (7.0) | - | 155% | (0%) |
| Expenses | | | | |
| 5% increase in expenses | (51.6) | (7.0) | 153% | (3%) |

Own Funds are exposed to an increase in lapse rates as this reduces the future profits of the business which are recognised on the Solvency II balance sheet. The Solvency II SCR, and ICAAP capital requirements, would however reduce as the future profits lost in a further stress event would be lower. The SCR reduces to a lesser extent than Own Funds resulting in a decrease in the solvency ratio in this scenario. Conversely, a decrease in lapse rates increases future profits and SCR, resulting in an increase in solvency ratio.

Own Funds within SE plc are exposed to improved longevity. The methodology for the internal model longevity sensitivity only models changes due to movement in the Staff Pension Scheme surplus. As the Staff Pension Scheme is unchanged under the Standard Formula sensitivities there is no change in SCR. This scenario results in a decrease in solvency ratio. Similar but more significant impacts are observed in the expense sensitivity.

C.2 Market risk

C.2.1 Market risk description

Market risk exposures arise as a result of investments in assets which may fall in value, including equities, properties or other alternative asset classes. Such exposures may be indirect, for example where a fall in the value of investments held on behalf of customers results in a fall in expected future management fees.

The following sources of market risk are recognised under the Risk Management Framework:

| Risk | Description |
|--------------------------------|--|
| Equity Risk | The risk that the market value of equity-like investments fluctuates because of changes in the financial condition, reduced prospects, or a change in relative value of the issuing Group. |
| Alternative Investment Risk | The risk that the market value of alternative asset classes (e.g. property) changes because of changes in the financial condition of the underlying entity, reduced prospects, or a change in other underlying risk drivers. |

| Risk | Description |
|-------------------|---|
| Equity Volatility | The risk that the value of assets or liabilities decreases/increases because of a |
| Risk | change in equity volatilities. |
| Interest Rate | The risk that the value of assets and the value of liabilities have different |
| Risk | sensitivities to a change in interest rates. It is the risk that the net value of the |
| | business decreases with an adverse change in the level of interest rates. |
| Inflation Risk | The risk that the value of assets and the value of liabilities have different |
| | sensitivities to a change in market implied future inflation rates. It is the risk that |
| | the net value of the business decreases with an adverse change in the level of |
| | expected future inflation. |
| Interest Rate | The risk of unequal fluctuations in the value of assets and the value of liabilities |
| Volatility Risk | given a change in interest rate volatility levels. It is the risk that the net value of |
| | the business decreases with an adverse change in interest rate volatility. |
| Currency Risk | The risk of unequal fluctuations in the value of assets and the value of liabilities |
| | given a change in relative currency rates. It is the risk that the net value of the |
| | business decreases with changes in relative currency rates. |

Market risks in this context exclude those arising from credit or counterparty exposures. These are considered separately under Section C.3. They also exclude the risk that investments cannot be readily realised in order to meet liability commitments, or the risk of short-term timing mismatches between asset and liability cash flows. These are considered separately under Section C.4.

C.2.2 Market risk assessment

AUK Group is exposed to market risk as follows:

| Risk | Exposures |
|-------------------|--|
| Equity Risk | SE plc: |
| , , | • The value of future fee income on NPSF unit-linked Traditional Products and Platform business to the extent that the underlying assets are invested in equities. |
| | The cost of investment guarantees in the WPSF. |
| | Equity holdings in the Staff Pension Scheme. |
| | Shareholder equity holdings, e.g. seed investment in AIL funds. AUKIG: |
| | The value of future fee income. |
| Alternative | SE plc: |
| Investment Risk | The value of future fee income less expenses on NPSF unit-linked Traditional Products and Platform business to the extent that the underlying assets are invested in property and other alternative investments. The cost of investment guarantees in the WPSF. |
| | AUKIG: |
| | The value of future fee income. |
| Equity Volatility | SE plc |
| Risk | The value of investment guarantees in the WPSF. |
| | The value of hedging instruments held to protect the value of fee income from the NPSF unit-linked Traditional Products and Platform business. AUKIG: |
| | Not applicable in AUKIG firms. |

| Risk | Exposures |
|----------------|---|
| Interest Rate | SE plc: |
| Risk | The value of future fee income and expenses on NPSF unit-linked Traditional Products and Platform business. The cost of investment guarantees in the WPSF, including those related to Guaranteed Annuity Options and Guaranteed Minimum Pensions. Mismatches between asset and liability cash flows in respect of annuity business and Staff Pension Scheme. Change in value in other assets within Own Funds. The value of hedging instruments held to protect against interest rate movements. AUKIG: The value of future fee income. The value of future interest on cash at bank. AUK: At AUK level there is additional volatility from the Staff Pension Scheme arising from specifics of the Solvency II treatment – notably the IAS19 |
| | valuation approach and the requirement to cap the recognition of any surplus at the SCR attributable to the Scheme. |
| Inflation Risk | SE plc: The value of provisions held to cover the expected future cost of maintaining business already written may go up if we expect future inflation to be higher. The value of benefit commitments made to policyholders which are linked to inflation may go up if we expect future inflation to be higher. The value of obligations under the Staff Pension Scheme may increase if we expect future inflation to be higher. The value of hedging instruments held to protect against inflation rate movements |
| Currency Risk | SE plc: The value of future fee income on the value of overseas investments in customer funds. AUKIG: The value of future fee income on the value of overseas investments in customer funds. The value of non-sterling cash balances held by AUKIG entities. |

Risk exposure is measured using the Solvency II Standard Formula and ICAAP for each risk type for SE plc and AUKIG respectively.

Risk profile change in period:

In 2022 as part of the equity hedging strategy, SE plc continued with the active Unit Matching programme, rebalancing quarterly to re-align with risk appetite. The equity put options were also restruck at 80% 'moneyness' during September to give the same level of protection as the previous year and consistent with the assumption in the AUK Group business planning cycle.

Note: Under Unit Matching in SE plc, SE plc holds less than 100% of unit-linked assets to back its unit-linked liability. SE plc then undertakes to buy the remaining assets at a future date. This creates a negative market exposure which acts as a hedge against the market exposure on fee income from the underlying assets.

C.2.3 Risk concentration

Risk limits are set for each market risk type in the same way as Underwriting risks, as outlined in Sections B and C. AUK Group expects to remain within risk appetite and where limits are breached or in the warning zone, management will take actions to return the position within risk appetite.

C.2.4 Risk mitigation

AUK Group manages the investment of its own assets in order to ensure market risk exposure remains within an acceptable tolerance, in line with the Asset Liability Management strategy.

A core part of this strategy is to hold investments that match liabilities as closely as possible by timing, amount, and currency.

The Staff Pension Scheme currently hedges its interest rate and inflation exposure by reference to the trustee funding basis.

A portfolio of interest rate swaps and zero-coupon inflation swaps is held to provide protection against the effect of falling interest rates leading to increased Risk Margin and Solvency Capital Requirements, while providing additional protection against the risk of future inflation leading to higher than anticipated operating costs. This portfolio is also used to align overall balance sheet sensitivity within target levels.

SE plc also maintains an equity hedging strategy which combines a portfolio of put options and a Unit Matching programme. Unit Matching is targeted to hedge a proportion of expected fee income over the medium term, with rebalancing being reviewed quarterly. The portfolio of put options are held and rebalanced on an annual basis to ensure residual equity risk remains below our limit for equity exposure. We have a potential management action available to increase the level of Unit Matching should more equity risk hedging be required – this is our preference over an increased level of equity put options.

The cost of guarantees in the WPSF are hedged using portfolios of interest rate derivatives designed to protect the fund against certain market movements. The volume of interest rate derivatives held by the WPSF was reduced over 2022.

C.2.5 Risk sensitivity

AUK Group undertakes a range of stress and sensitivity testing to determine both the potential losses that could arise as a result of market movements, and also any additional impacts on solvency coverage levels that could arise, for example as a result of changes in Risk Margin or SCR.

The Standard Formula sensitivities are calculated by applying risk-level movements in the equivalent internal model sensitivities to the Standard formula base position. There is no allowance for movement in the Staff Pension Scheme in the Standard Formula sensitivities due to materiality.

Based on stress scenarios calibrated according to the Aegon PIM, and allowing for the impact of the risk mitigating strategies, the potential losses that may arise from key market risks have been assessed as set out below. The sensitivities show the impact that a range of stress events could have on overall solvency coverage of AUK Group. Delta shows the impact on SF solvency position at Q4 2022 (156%).

Risk Sensitivity

| Amounts in GBP millions | Own Funds | SCR | Ratio | Delta |
|--------------------------|-----------|---------|-------|-------|
| Interest | | | | |
| Interest rate curve -1% | 42.0 | 27.6 | 156% | (0%) |
| Interest rate curve +1% | (57.9) | (17.9) | 154% | (2%) |
| Equity | | | | |
| 25% increase in equities | 208.3 | 221.4 | 148% | (8%) |
| 25% decline in equities | (202.9) | (217.3) | 167% | 11% |

Own Funds increase when interest rates fall, primarily due to changes in the value of the interest and inflation swaps held to hedge this risk. The SCR also increases when interest rates fall, primarily due to increases in longevity and credit capital. The solvency ratio decreases slightly in this scenario given the relative movements in Own Funds and SCR. An increase in interest rates decreases Own Funds and SCR, also resulting in a decrease in solvency ratio.

Similar to lapse risk, when the value of equities falls there is a reduction in Own Funds as the value of future profits i.e. charges on unit linked business falls. The SCR also reduces because there is then less exposure to further stress. Overall, the solvency ratio does not materially change in these scenarios, assisted by our equity hedging strategy.

Exposures to other market risks are less material.

C.3 Credit risk

C.3.1 Credit risk description

Credit risk arises principally as a result of the failure of any third party to make contractual payments to AUK Group, or as a result in changes in the value of any assets or liabilities that arise principally as a result of changes in the credit risk environment.

The following sources of credit risk are recognised under the Risk Management Framework:

| Risk | Description |
|-------------------|---|
| Credit Risk | The risk that the market value of fixed income investments fluctuates because of changes in the financial condition of the obligor or the appetite in the market for this risk. |
| Counterparty Risk | The risk that the counterparty in a risk mitigating contract is unable to meet its obligations to the insurer. |

C.3.2 Credit risk assessment

AUK Group is exposed to credit risk as follows:

| Risk | Exposures |
|-------------|--|
| Credit Risk | SE plc: The value of bonds and similar fixed income assets held to cover insurance liabilities, including those in respect of annuity business and the WPSF asset shares. The value of bonds and similar fixed income assets held to meet business |
| | expenses (including Unit Matching buyback commitments and project costs) as they arise. |

| Risk | Exposures |
|-------------------|--|
| | • The value of future fee income on NPSF unit-linked Traditional Products and Platform business to the extent that the underlying assets are invested in bonds and similar fixed income assets. AUKIG: |
| | • The value of future fee income on Cofunds and AISL business to the extent that the underlying assets are invested in bonds and similar fixed income assets. AUK: |
| | The value of bonds and similar fixed income assets held in the Staff Pension Scheme. |
| | • Changes in the discount rate used to determine the value of the Staff Pension Scheme liabilities under International Accounting Standard (IAS) 19. |
| Counterparty Risk | • The value of expected recoveries from reinsurance counterparties, including those in respect of reinsured external fund links and protection. |
| | • The value of any derivative assets, net of any collateral held in respect of these positions. |
| | The value of cash deposits held. For SE plc, cash deposits are held within the Aegon Enhanced fund but for AUKIG entities significant levels of cash are held in operating accounts owned by counterparties due to operating model requirements. |

Credit and counterparty risk exposures in AUK Group arise from a number of sources.

Investment funds managed on behalf of policyholders include investments in bonds and other credit linked assets. Any fall in the value of these investments will result in a fall in the value of future fee income to AUK Group.

SE plc also maintains direct investments in bonds or other similar assets in order to cover direct liabilities, including annuity liabilities or as investment of the surplus assets. The value of these bonds, including any gilts issued by the UK Government, may fall relative to the liabilities that they are being held to cover. Certain Immediate Annuity liabilities in SE plc are held in separately identifiable portfolios managed in accordance with the Matching Adjustment rules under Solvency II. The value placed on these liabilities generally tracks the value of the matching assets with the result that the sensitivity of the overall solvency position to changes in the value of these assets is substantially reduced.

The treatment of the Staff Defined Benefit Pension Scheme ("the Staff Pension Scheme") for AUK Group Solvency II reporting is included in Section D. In relation to credit risk, we note that the Staff Pension Scheme holds bonds and other similar investments in order to fund pension commitments. Any default or other fall in value of these bonds may increase the level of future contributions required from the Group to the Staff Pension Scheme. In addition, under IAS 19 the value of the pension scheme surplus/deficit for reporting purposes is determined with reference to the yields that can be obtained on high quality corporate bonds. Changes in these market yields can therefore impact the reported solvency of AUK Group regardless of the underlying performance of the actual assets held since the discount rate and value of assets are only indirectly related.

AUK Group has reinsurance arrangements in respect of protection insurance business with a small number of key counterparties. To support continued protection new business activity (in line with the 2023-25 Medium Term Plan), the Group's Board and Aegon Group have agreed to maintain an increased risk appetite for the plan period for our panel of key counterparties.

AUK Group also makes certain externally managed unit-linked investment funds available to customers by means of reinsurance arrangements with insurance subsidiaries of third-party asset managers. The nature of these arrangements gives rise to counterparty risks in AUK Group, which remain within risk tolerance.

Due to the operating model for AUK Insurance Group entities, significant levels of cash are held in operating accounts owned by counterparties. To manage the counterparty risk, counterparty exposure is managed within limits set out in the Aegon Group Credit Name Limit policy.

SE plc will regularly undertake derivative transactions with investment banks in order to achieve risk management or other investment objectives.

Risk profile change in period:

The Group continues to hold a proportion of surplus liquidity in short-term bonds, rather than entirely cash and gilts, to seek higher returns on these surplus assets. This initiative increases credit risk, though not materially.

To support continued protection new business activity (in line with the 2023-25 Medium Term Plan), the Group's Board and Aegon Group have agreed to maintain an increased risk appetite for the plan period for our panel of key counterparties. This is not materially different to the agreement in place for 2022.

C.3.3 Risk concentration

AUK Group manages concentrations of credit risk exposure in line with the Aegon Group Credit Name Limit Policy. The Group aims to avoid over-concentration of exposure to any individual issuer or counterparty, to any industry sector or asset type, to any credit rating band or to any currency of issue. Details of current concentrations of risk are set out below.

Credit Exposures by Rating (excludes unit-linked and WPSF)

| credit Exposures by Rating (excludes difficultied and WF3F) | |
|---|-------|
| Amounts in GBP millions | 2022 |
| AAA | 48.5 |
| AA | 408.9 |
| A | 395.6 |
| BBB | 108.9 |
| BB | 0.7 |
| Assets not rated | 22.9 |
| Total Assets by Credit Risk | 985.5 |
| Financial assets above comprises | |
| Financial assets above comprise: | |
| Amounts in GBP millions | 2022 |
| Derivative financial instruments | 22.9 |
| Debt securities and money market investments | 799.0 |
| Cash and cash equivalents | 163.6 |
| Total Assets by Category | 985.5 |
| | |

Credit Exposures by Sector for Debt securities and money market investments

| Amounts in GBP millions | | 2022 |
|---------------------------|---------------------------------------|-------|
| Asset-backed securities: | Asset-backed securities - Other | 47.4 |
| | Commercial mortgage-backed securities | 83.5 |
| Financial | | 180.8 |
| Industrial | | 139.3 |
| Utility | | 61.6 |
| Sovereign exposure | | 286.4 |
| Total Credit Risk Concent | rations for Debt securities and MMI | 799.0 |

Separate Treasury Cash Limits are maintained for cash, recognising that the counterparties under these exposures are restricted to a more limited range of financial institutions.

Aegon Group Credit Name Limit Policy also applies to the reinsurance arrangements in respect of protection insurance business. Broadly, the exposure limit to each insurer is based on their external credit rating. However, we have specific agreement from Aegon Group for certain extended limits (reviewed annually) which take in to account the more limited range of reinsurers and the need to support continued protection insurance new business activity to support the Medium-Term Plan.

Exposure to reinsured externally managed unit-linked investment funds is also monitored in line with the Aegon Group Credit Name Policy. Where external credit ratings are not available for counterparties the credit rating used to determine their exposure limit is based on the published SCR in their most recently available SFCR in line with Standard Formula rules.

C.3.4 Risk mitigation

Credit Risk

The principal strategy adopted by AUK Group to mitigate credit risk exposures is to ensure that aggregate credit risk exposure is maintained within accepted limits.

Credit spread risks, which relate to the loss of market value of credit investments in the absence of any other defaults or credit rating migrations, are offset in part on the balance sheet as a result of the valuation of the Staff Pension Scheme Deficit on the Group balance sheet. The matching adjustment offsets credit spread risk for annuities in the matching adjustment portfolios.

Counterparty Risk

Counterparty exposures arising through derivative or reinsurance arrangements are mitigated wherever possible through appropriate collateral arrangements. All derivative positions are either subject to Central Clearing arrangements or established under industry standard ISDA/CSA terms and are fully collateralised.

The reinsurance arrangements (for protection insurance business and those which provide access to externally managed investment funds) are not formally collateralised, but in the event of a default by one of these counterparties AUK Group would have a claim on the underlying investment assets. The reinsurance contracts ensure that the Group would rank equally with all other investors in such an event, and the entities themselves are regulated insurance companies.

The Group undertakes ongoing risk monitoring and due diligence of all derivative and reinsurance counterparties.

C.3.5 Risk sensitivity

AUK Group undertakes a range of stress and sensitivity testing to determine both the potential losses that could arise as a result of changes in credit risk and also any additional impacts on solvency coverage levels that could arise, for example as a result of changes in Risk Margin or SCR.

The Standard Formula sensitivities are calculated by applying risk-level movements in the equivalent internal model sensitivities to the Standard formula base position. There is no allowance for movement in the Staff Pension Scheme in the Standard Formula sensitivities due to materiality.

Based on stress scenarios calibrated according to the Aegon PIM and allowing for the impact of risk mitigating strategies, the potential losses that may arise from key credit risks have been assessed as set out below. The sensitivities represent an increase or decrease in the credit spreads, resulting to an increase/decrease in solvency ratio. Delta shows the impact on SF solvency position at Q4 2022 (156%).

Risk Sensitivity

| Amounts in GBP millions | Own Funds | SCR | Ratio | Delta |
|------------------------------------|-----------|-------|-------|-------|
| Credit | | | | |
| Non-government bond spreads -0.50% | 11.2 | 6.5 | 156% | 0% |
| Non-government bond spreads +0.50% | (11.6) | (4.3) | 156% | (0%) |

The increase in Own Funds when credit spreads narrow is primarily attributable to unitised business. The SCR increases when credit spreads narrow, primarily due to increases in longevity capital. A widening of spreads decreases Own Funds and SCR, also resulting in a decrease in solvency ratio.

C.4 Liquidity risk

C.4.1 Liquidity risk description

Liquidity risk arises where there are insufficient liquid assets to meet payments as they are due to be made. Each asset purchased and liability incurred has its own liquidity characteristics with some liabilities being able to be surrendered on short notice while some assets, such as privately placed loans, mortgage loans, real estate and limited partnership interests, can have low liquidity. If AUK Group requires significant cash assets to meet payments on short notice and cannot access this through existing credit facilities, it may not be able to sell these low liquidity investments at attractive prices or in a timely manner.

AUK Group's liquidity risk does not give rise to a capital requirement.

C.4.2 Liquidity risk assessment

Liquidity risk exists in the investment funds managed by AUK Group on behalf of customers. Generally, these funds are managed with sufficient liquid assets to ensure that inflows and outflows can be managed without impacting investment returns. However, in the event of significant requests to withdraw from these funds, the managers may need to sell underlying investments which could have a detrimental impact on the fund performance.

In extreme circumstances, or where the underlying fund investments are difficult or costly to sell quickly (for example direct property investments), the Group may need to exercise rights to delay encashments from the affected funds. The specific powers that AUK Group retains in such circumstances are set out in Policy Provisions.

Liquidity risks also arise in AUK Group as a result of the need to meet day to day business commitments, for example the payment of insurance claims or business expenses. AUK Group must ensure that sufficient cash is available at all times to meet any payment commitments that may arise.

The AUKIG entities, Cofunds and AISL, are bound by the requirements of CASS regulations which set out the framework under which firms can hold and manage Client Assets. In the context of liquidity risk management CASS 6 (governing the holding of client assets) and CASS 7 (governing the holding of client monies) are of particular importance and a key source of liquidity risk. Under the CASS rules, client money accounts cannot be overdrawn and this means that corporate cash is required to deal with any timing mismatches in the settling of trades and purchases. To monitor operational liquidity risks in Cofunds and AISL a detailed operational liquidity risk management framework is in place with clear limits and ongoing real-time monitoring in place to ensure limits are not breached. The Funding Incident Team (FiT) are in place to identify any issues as they arise and clear decision tree processes are in place which allow for issues to be escalated and key decisions taken as and when required. In extreme cases this can mean refusing to release monies when inflows have been delayed.

These risks are not as significant for SE plc as products are sold through an insurance wrapper.

Liquidity is also required to support the strategic initiatives of AUK Group. This will include planned payments of dividends to Aegon Group and other projects within the business.

Liquidity is also needed to maintain the collateral arrangements that are used to mitigate the counterparty risks arising from derivative contracts and reinsurance arrangements. These arrangements often have tight restrictions on the types and quality of assets that may be posted as collateral, and it is necessary to ensure that there are sufficient eligible assets available to enable the Group to cover its collateral posting obligations under a wide range of potential future scenarios.

Risk profile change in period:

Over 2022 we continued our active Unit Matching programme as part of our equity hedging. This involved the quarterly rebalancing of the position, generating liquidity in line with new business written and market movements to broadly offset the cost of unit buy backs that occur daily as previously matched fee income is received.

At the end of 2020 we implemented an initiative to seek higher returns on surplus cash through investments in short-term bonds, rather than only holding cash and gilts. This initiative continues and, although it reduces available liquidity, the proceeds from these bonds are used to meet business expenses as they arise, meaning liquidity requirements are reduced by approximately the same amount (the maximum investment amount made available is optimised to ensure this is the case). Thus, surplus liquidity is broadly unchanged as a result of this initiative.

C.4.3 Risk concentration

A number of concentrations of liquidity risk exist in AUK Group.

In the event that large numbers of customers seek to withdraw their investments within a short space of time, where the liquid assets in the underlying investment funds are insufficient to fund the requested withdrawals, then the investment managers may be forced to sell assets at below market value in order to allow these investments to be withdrawn. This may adversely impact the performance of the funds affected or lead to delays in withdrawals being made available.

The day-to-day operating cash that is maintained in AUK Group may be insufficient to meet a significantly large claim or operating cost, so that less liquid long-term investments may need to be sold to make the necessary payment.

Within AUKIG where operational liquidity risks are higher there are concentrations of liquidity risk due to the potential actions of larger corporate schemes or advisors who may look to rebalance their clients' portfolios. Any timing mismatches in the settlement of large trades carried out is a source of liquidity risk.

In the WPSF, a significant portfolio of derivatives is held to cover the cost of Guaranteed Annuity Options and other historical investment guarantees as well as interest rate swaps held to cover interest rate risk exposure. A significant rise in long term interest rates may result in a requirement to post collateral against these derivatives, so we need to ensure that sufficient collateral assets are available to post.

In the NPSF, there is also a portfolio of interest rate swaps and zero-coupon inflation swaps to cover interest rate risk exposure and inflation risk exposure. A significant change in long term interest rates or inflation may similarly require collateral to be posted.

SE plc has a Unit Matching programme in place whereby it has undertaken to buy back units as it receives fee income from the underlying funds. A combined stress of an increase in equity markets with a mass lapse event could give rise to a liquidity strain where the units must be bought back earlier than expected.

C.4.4 Risk mitigation

AUK Group operates liquidity monitoring controls in line with the Aegon Group Liquidity Risk Policy. This policy is designed to ensure that businesses in the Aegon Group maintain sufficient levels of cash or other highly liquid assets to meet cash demands by policyholders and account holders over the next two years. Potential cash demands are assessed under a stress scenario which includes a significant rise in interest rates. A detailed Operational Liquidity Risk framework is in place for with pre agreed triggers and limits in place by entity with monitoring happening on a real-time basis. Where a transaction is outwith Operational Liquidity Risk tolerances it will be refused or an alternative approach will be found. To mitigate this AUK Group work collaboratively with counterparties to ensure we are suitably prepared for any significant transactions and clear expectations are set.

C.4.5 Risk sensitivity

Liquidity levels in AUK Group are generally predictable and capable of management control.

Rising long term interest rates are recognised as the most significant risk factor to future levels of liquidity. Such a rise could lead to falls in the value of highly liquid assets that could otherwise be sold to release cash, and also to a requirement to post collateral in respect of NPSF and WPSF derivative positions.

Unit Matching is exposed to a combined shock of equities up and a mass lapse where the equity shock increases the cost of buying back units and the lapse shock accelerates the time over which the units need to be bought back.

C.4.6 Expected profit included in future premiums (EPIFP)

The reported solvency position of AUK Group includes the value attributable to profits that are expected to be made on future premiums in SE plc – that are expected but have not yet been received.

The value placed on total future profits at 31 December 2022 is £777m.

C.5 Operational risk

C.5.1 Operational risk description

Operational risk is inherent in Aegon's businesses and may manifest itself in many ways, including business interruption, poor vendor performance, information systems malfunctions or failures, regulatory breaches, processing errors, modelling errors, and/or internal and external fraud. These events may result in financial loss, harm Aegon's reputation, or hinder Aegon's operational effectiveness.

Aegon defines operational and conduct risk as a potential event which may result in (complete or partial) non-achievement of the Group's business objectives. Operational and conduct risks are further defined as follows:

- Operational risk: Risk of losses resulting from inadequate or failed internal processes and controls, people and systems or from external events.
- Conduct risk: Risk of losses resulting from a Group's products, services, people, and actions
 failing to deliver the reasonable expectations of its customers and other stakeholders and
 resulting in poor outcomes.

These definitions highlight the four causes of operational risk events: (1) external events; (2) inadequate or failing processes and controls; (3) people; and (4) systems.

C.5.2 Operational risk assessment

The Group has identified eight risk event categories in line with the Aegon risk universe. This risk event categorisation also supports the preparation of operational risk reporting and analysis that can be interpreted meaningfully across Aegon as it defines a common language for the Aegon Group. These are detailed below:

C.5.2.1 Legal, Regulatory, Conduct and Compliance risk

Legal and compliance risk is the risk that losses occur resulting from non-voluntary legal liabilities, inadequate legal documentation; or products, services, people and actions failing to deliver the reasonable expectations of its customers and other stakeholders; or failure to comply with laws, regulations and internal Group rules and policies, as well as late identification of significant and potential legal and regulatory developments.

C.5.2.2 Processing risk

Processing risk is the risk of losses due to inadequate or failing administrative processes and related internal controls, inadequate capturing of source data, reporting errors, modelling errors and failing outsourcing and supplier arrangements.

C.5.2.3 Business risks

Business risk is the risk of losses due to failed or inadequate strategy execution, marketing and sales practices, distribution channels, pricing, investment returns, handling of customer complaints, or late reaction to changes in the business environment.

C.5.2.4 Tax risk

Tax risk is the risk of losses due to fiscal authorities challenging AUK Group's tax treatment of transactions on technical grounds or as a result of inconsistent argumentation, imperfections in implementation of restructuring or projects, concentration risk and late identification of significant tax developments in relevant jurisdictions, possibly resulting in an inability to influence the final outcome.

C.5.2.5 Financial crime risk

Financial crime risk is the risk of losses due to a wrongful act (including money laundering), omission, breach of duty or trust, intentionally performed by an AUK Group employee, intermediary or external party, which potentially could or results in a disadvantage to AUK Group or another.

C.5.2.6 People risk

The risk of losses due to acts inconsistent with employment, health or safety laws or agreements; from payment of personal injury claims or from diversity/discrimination incidents; or losses resulting from an insufficient number of, or appropriately trained, personnel.

C.5.2.7 Facility risk

Facility risk is the risk of losses due to inadequate or failing physical asset management (including physical security incidents and inefficient procurement) and events causing damage to physical assets (vandalism, water damage, fire, explosions, etc.).

C.5.2.8 Information Technology and business disruption risk

The risk of losses due to a failure, misuse of IT and associated assets or inefficiency utilization of assets. This comprises of poor IT service delivery, IT performance and capacity issues, insufficient implementation or execution of information security controls, poor incident management practices, inadequate or failed business continuity and disaster recovery planning and execution.

C.5.2.9 Exposures

Operational risk exposure in AUK Group is dominated by processing risks and Legal, Regulatory, Conduct and Compliance risks.

Processing risks arise both from day-to-day business operations supporting the servicing of business written, and from the wider financial management of the business. Inaccuracies in financial models in particular could still have a significant adverse effect on AUK Group's business, results of operations and financial condition. Reliance on various financial models to measure risk, price products and establish key results, is critical to the Group's operations. If these models or the underlying assumptions prove to be inaccurate, this could have a significant adverse effect on the Group's business or performance.

Legal and Compliance risks can arise as a result of changes in the regulatory environment. These risks have not significantly changed from last year. Legal and Compliance risk continues to be monitored given the external regulatory and political agenda both in the UK and in Europe, and in light of the uncertainties associated with the Brexit process.

The risk around systems and business disruption has risen due to the increasing number of attempted hacking and denial of service attacks. We operate a series of due processes and controls identified to mitigate these risks.

C.5.3 Risk concentration

Operational risk concentration can occur where specific risk exposures are in excess of operational risk appetite. For AUK Group, a range of Key Risk Indicators are utilised to monitor and manage operational risk exposures against appetite. This is reported regularly to Management and Board governance as detailed in Section B.

C.5.4 Risk mitigation

Operational risks in AUK Group are mitigated by maintaining a strong risk control framework and culture. The internal control framework was outlined in Section B of this report. Where risk events arise, the Group has in place a clear and governed rectification process to ensure risks are mitigated.

Outsourcing arrangements are subject to appropriate oversight and managed through service level agreements.

C.5.5 Risk sensitivity

Within the 2022 results the risk capital is measured on a Standard Formula basis. Internal scenario analysis allows the business to test sensitivities to the risk exposure.

C.6 Other material risk

Deferred tax assets and changes in the loss-absorbing capacity of deferred taxes (LAC-DT) are material risks. At a high level, the adjustment for the LAC-DT is equal to the change in the value of deferred taxes that would result from an instantaneous loss in a 1-in-200 worst-case shock. The LAC-DT is the tax benefits we expect to receive – by way of tax refunds, reduced future tax bills or the tax free unwind of temporary differences – after a stress occurs.

There is a risk that the assessment of availability of future taxable profit is inaccurate resulting in reduced deferred tax assets or LAC-DT being able to be recognised. A deferred tax risk policy is in place, and this provides the framework for ongoing monitoring of underlying assumptions including ensuring changes in financial position or business strategy are taken in account.

C.7 Any other information

All material information regarding the Risk Profile of AUK Group is covered earlier in this section.

D. Valuation for Solvency Purposes

General

This section outlines the valuation of the assets, liabilities, and technical provisions of the Group for Solvency II purposes. Under Solvency II, the assets are valued at market value and are typically observable from market data directly. Where a market observable price is not available, the market value of the asset is ascertained using methodology aligned to the Solvency II rules. Liabilities are valued as the sum of the best estimate liability (BEL) and the Risk Margin, as described in Section D.2, in accordance with the Solvency II rules for determining Technical Provisions.

The valuation of assets and technical provisions for Solvency II purposes are derived predominantly from the same data and models as used in preparation of the Statutory Accounts, and a key internal process control is to reconcile from the audited Statutory Accounts to the valuation of assets and technical provisions for Solvency II reporting. In this section, the International Accounting Standards in conformity with the requirements of the Companies Act 2006 balance sheet is reconciled to the Solvency II balance sheet.

Valuation principles for non-insurance entities

For undertakings other than insurance, the Group follows the principles set out by the Solvency II Directive and specifically:

• Other non-insurance entities (Other financial sector, Other non-regulated and Holdings entities are included based on the local sectoral rules).

The approach taken to reconcile the balance sheet under IFRS and Solvency II is illustrated below:

As a starting point, the IFRS balance sheets of all business units are collected and aggregated (AUK Group Accounts). These are then aligned to the Quantitative Reporting Template ('QRT') format as prescribed by the Solvency II regulations (step 1). After performing the reconciliation steps (step 2 - 5), the IFRS balance sheet in QRT format is reconciled to the Solvency II balance sheet. The detailed steps in the reconciliation process are described below:

Step 1: To ensure accuracy of the reconciliation and correctness of the adjustments performed, the audited AUK Group IFRS balance sheet is converted into its QRT equivalent.

Step 2: Other financial sector entities (OFS) and Other non-regulated entities (ONR) are excluded for their IFRS value. These entities are added back at their Solvency II value in step 5 below.

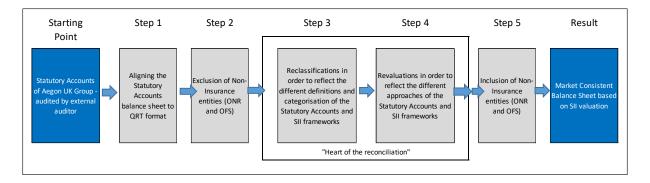
Step 3: Certain balance sheet items might differ in classification between the IFRS and Solvency II balance sheet. To align with the definitions and categorisations under Solvency II, some IFRS balance sheet items or classes within the balance sheet item are reclassified.

Step 4: Adjustments for balance sheet items that differ in method of valuation between IFRS and Solvency II are included through this step. This step is also used to de-recognise balance sheet items that are valued at nil on the Solvency II balance sheet such as goodwill, deferred expenses (including Deferred Policy Acquisition Costs (DPAC)) and other intangible assets.

Step 5: The entities excluded in step 2 above are included in the Group's Solvency II Own Funds according to local regulatory rules for OFS and adjusted equity method for ONR.

Approach towards IFRS to Solvency II balance sheet reconciliation

The approach can be illustrated as follows:



Balance sheet reconciliation overview

The table below shows the IFRS to Solvency II balance sheet reconciliation for each applicable class of asset and liability. The full SII balance sheet can be seen in QRT S.02.01.01.

In the sections that follow, the reconciliation for each balance sheet item is discussed in more detail.

| As at December 31, 2022 | | | | | | | |
|--|---------|-----------|------------------|------------------|-------------|--------------------|-------------|
| | | Statutory | IFRS ONR & OFS | Reclassification | Revaluation | SII ONR & OFS | Solvency II |
| Amounts in GBP million | Section | Accounts | entities removal | adjustments | adjustments | entities inclusion | Total |
| Assets | | | | | | | |
| Goodwill | D.1.1 | 48.1 | - | - | (48.1) | - | - |
| Deferred acquistion costs | D.1.2 | 645.2 | - | - | (645.2) | - | - |
| Intangibles | D.1.3 | 17.9 | - | - | (17.9) | - | - |
| Deferred tax assets | D.1.4 | 162.6 | (9.4) | 270.7 | (423.9) | - | - |
| Pension benefit surplus | D.1.5 | 77.3 | - | - | - | - | 77.3 |
| Property, plant & equipment held for own use | D.1.6 | 92.4 | (21.4) | - | - | - | 71.0 |
| Investments (other than held for index- and unit-linked funds) | D.1.7 | 1,362.8 | (0.2) | 2,569.7 | (8.0) | 120.3 | 4,044.6 |
| Assets held for index- and unit-linked funds | D.1.8 | 78,653.8 | - | (8,603.9) | 1.2 | - | 70,051.1 |
| Reinsurance recoverables | D.1.9 | 594.3 | - | 6,269.2 | (453.6) | - | 6,409.9 |
| Insurance & intermediaries receivables | | 38.9 | - | - | - | - | 38.9 |
| Reinsurance receivables | | 47.0 | - | - | - | - | 47.0 |
| Receivables (trade, not insurance) | D.1.10 | 1,312.4 | (73.1) | (221.4) | 0.5 | - | 1,018.4 |
| Cash and cash equivalents | D.1.11 | 163.6 | (110.0) | - | - | - | 53.6 |
| Any other assets | D.1.12 | 57.6 | - | (56.4) | - | - | 1.2 |
| Total assets | | 83,273.9 | (214.1) | 227.9 | (1,595.0) | 120.3 | 81,813.0 |
| | | | | | | | |
| Liabilities | | | | | | | |
| Technical provisions: life (excluding index- and unit-linked) | D.2.1 | 1,295.2 | - | 2,775.5 | (912.2) | - | 3,158.5 |
| Technical provisions: index- and unit-linked | D.2.1 | 79,497.7 | - | (2,781.4) | (1,963.2) | - | 74,753.1 |
| Provisions other than technical provisions | D.3.1 | 2.6 | (2.6) | | - | - | |
| Deferred tax liabilities | D.3.2 | | - | 270.7 | - | - | 270.7 |
| Derivatives | D.3.3 | 772.7 | - | (41.7) | - | - | 731.0 |
| Insurance & intermediaries payables | | 149.4 | - | - | - | - | 149.4 |
| Reinsurance payables | | 9.7 | - | - | - () | - | 9.7 |
| Payables (trade, not insurance) | D.3.4 | 236.3 | (23.3) | 115.8 | (19.1) | - | 309.7 |
| Any other liabilities | D.3.5 | 232.5 | (67.9) | (111.0) | (52.9) | - | 0.7 |
| Total liabilities | | 82,196.1 | (93.8) | 227.9 | (2,947.4) | - | 79,382.8 |
| Crown aguity | | 1,077.8 | (120.2) | | 1,352.4 | 120.3 | 2,430.2 |
| Group equity | | 1,0//.8 | (120.3) | - | 1,352.4 | 120.3 | 2,430.2 |

D.1 Assets

D.1.1 Goodwill

| Goodwill | 48.1 | | | (48.1) | - | |
|------------------------|-------|------------------|------------------|-------------|--------------------|-------------|
| Amounts in GBP million | Total | entities removal | adjustments | adjustments | entities inclusion | Total |
| | IFRS | IFRS ONR & OFS | Reclassification | Revaluation | SII ONR & OFS | Solvency II |

Goodwill represents the difference between the acquisition cost of a subsidiary and the subsidiary's net fair value at that time.

IFRS Treatment

Goodwill is recognised as an intangible asset for interests in subsidiaries and is measured as the positive difference between the acquisition cost and the Group's interest in the net fair value of the

entity's identifiable assets, liabilities and contingent liabilities. Subsequently, goodwill is carried at cost less accumulated impairment charges. It is derecognised on disposal of the interest in the subsidiary.

Solvency II Treatment

Solvency II regulations do not recognise Goodwill and so value at nil.

D.1.2 Deferred acquisition costs

| | IFKS | IFRS ONR & OFS | Reclassification | Revaluation | SII ONR & OFS | Solvency II |
|---------------------------|-------|------------------|------------------|-------------|--------------------|-------------|
| Amounts in GBP million | Total | entities removal | adjustments | adjustments | entities inclusion | Total |
| Deferred acquistion costs | 645.2 | _ | | (645.2) | | - |

Deferred acquisition costs (DAC) represent directly attributable acquisition costs with regard to the selling, underwriting and initiating of insurance contracts, and are allocated to future reporting periods.

IFRS Treatment

Deferred Acquisition Costs (DAC) – presented in the Statutory Accounts under Deferred expenses – are related to insurance contracts as well as investment contracts with discretionary participation features. Deferred acquisition costs are amortised over time and include:

- Deferred expenses and commission;
- Deferred costs of reinsurance; and
- Deferred transaction costs.

Solvency II Treatment

Solvency II regulations do not recognise DAC. Under Solvency II, these costs are captured under insurance liabilities, which for Solvency II embody all the acquisition costs and servicing costs within the contract boundaries defined. For the valuation of the insurance liabilities, the principles of accrual-based accounting and the matching principle are not applied.

D.1.3 Intangibles

| | IFRS | IFRS ONR & OFS | Reclassification | Revaluation | SII ONR & OFS | Solvency II |
|------------------------|-------|------------------|------------------|-------------|--------------------|-------------|
| Amounts in GBP million | Total | entities removal | adjustments | adjustments | entities inclusion | Total |
| Intangibles | 17.9 | - | - | (17.9) | - | - |

Intangibles include software and other intangible assets.

IFRS Treatment

Software and other intangible assets are recognised to the extent that the assets can be identified, are controlled by the Group, are expected to provide future economic benefits and can be measured reliably. The Group does not recognise internally generated intangible assets arising from research or internally generated goodwill, brands, customer lists and similar items.

Software and other intangible assets are carried at cost less accumulated depreciation and impairment losses. Depreciation of the asset is over its useful life as the future economic benefits emerge and is recognised in the consolidated income statement as an expense. The depreciation period and pattern are reviewed at each reporting date, with any changes recognised in the consolidated income statement.

Solvency II Treatment

Solvency II intangible assets are given an economic value only when they can be sold separately and where there are existing quoted prices in an active market for the assets. These are valued at nil.

D.1.4 Deferred tax assets

| Amounts in GBP million | TOTAL | entities removai | adjustments | adjustments | entities inclusion | Total |
|---|-------|------------------|------------------|------------------------|--------------------|-------------|
| Amounts in GBP million Deferred tay assets | Total | entities removal | adjustments | adjustments (423 9) | entities inclusion | Total |
| | IFKS | IFRS ONK & OFS | Reclassification | Revaluation | SII ONK & OFS | Solvency II |

Deferred tax assets (DTA) are recognised for the estimated future tax effects of temporary differences between the carrying value of an item and its tax value with the exception of differences arising from the initial recognition of goodwill, and of assets and liabilities that do not impact taxable or accounting profits. The DTAs recognised have no expiry date and can be carried forward indefinitely.

IFRS Treatment

International Accounting Standard (IAS) 12 prescribes the accounting treatment for Income Taxes, including IAS 12.5 and IAS 12.46 for (deferred) tax. A tax asset is recognised for tax loss carry forwards to the extent that it is probable at the reporting date that future taxable profits will be available against which the unused tax losses and unused tax credits can be utilised (IAS 12.5). Current tax liabilities or assets for the current and prior periods shall be measured at the amount expected to be paid to or recovered from the taxation authorities, using the tax rates that have been enacted or substantively enacted by the end of the reporting period (IAS 12.46). Deferred tax assets and liabilities are measured at the tax rates that are expected to apply to the period when the asset is realised or the liability is settled, based on tax rates/laws that have been enacted or substantively enacted by the end of the reporting period (IAS 12.47).

Solvency II Treatment

The Solvency II methodology for the calculation of deferred tax follows the provisions of IAS 12 Income Taxes. Deferred tax assets and liabilities are recognised for Solvency II purposes on the basis of the temporary differences between the carrying amounts of the assets and liabilities in the Solvency balance sheet and the tax balance sheet values according to local tax regulations of the insurance Group. A deferred tax accrual is calculated at corporate tax rate expected to apply when the temporary differences unwind. Tax losses carried forward are recognised as deferred tax assets if their future benefit is probable.

In line with the IFRS approach, Solvency II does not require discounting of deferred tax assets and liabilities.

IFRS to Solvency II reconciliation adjustments

Considering the requirements outlined above - IFRS to Solvency II balance sheet reconciliation adjustments of deferred tax items should comprise of Deferred Tax Assets (DTA) and Deferred Tax Liabilities (DTL) reflecting the tax impact of all the individual revaluations processed for all relevant components of the Balance Sheet. If it is the case that the sum of all the adjustments made for revaluation of the balance sheet from an IFRS Balance Sheet to a Solvency II Balance Sheet, results in the DTA or DTL changing their sign to negative - effectively becoming DTL and DTA respectively – an additional reclassification adjustment is required to move the DTA or DTL to the correct – opposite – side of the Balance Sheet.

Reconciliation difference: IFRS ONR & OFS entities removal

OFS & ONR entities are excluded for their IFRS value of £(9.4)m. These entities are added back at their Solvency II value in one entry at Investments (other than assets held for index- and unit-linked funds).

Reconciliation difference: Reclassification Adjustments

To reconcile the IFRS deferred tax position with the Solvency II deferred tax position on the balance sheet, it is necessary to reclassify the net DTA balance under IFRS from assets to liabilities under

Solvency II. A total amount of £270.7m was reclassified, as a result of movement from overall deferred tax asset to deferred tax liability.

Reconciliation difference: Revaluation Adjustments

The difference between the balance sheet valuation of the deferred tax assets according to IFRS or Solvency II is purely driven by the differences in the valuation of the relevant balance sheet elements between the IFRS balance sheet and Solvency II balance sheet. Where tax bases do not change, revaluation adjustments related to DTA balances must then be equal to the revaluation adjustments for other balance sheet elements multiplied by applicable tax rates.

The revaluation adjustments in respect of the DTA amounts to £(423.9)m are, in the main, due to the write-down of intangible assets, DAC, DIR and VIF £90.6m and the revaluation of technical provisions from the IFRS to Solvency II basis £(514.0)m.

D.1.5 Pension Benefit Surplus

| | IFRS | IFRS ONR & OFS | Reclassification | Revaluation | SII ONR & OFS | Solvency II |
|-------------------------|-------|------------------|------------------|-------------|--------------------|-------------|
| Amounts in GBP million | Total | entities removal | adjustments | adjustments | entities inclusion | Total |
| Pension benefit surplus | 77.3 | - | - | - | - | 77.3 |

IFRS Treatment

The AUK Group Staff Pension Scheme surplus is reported in the Statutory Accounts of Aegon UK plc, the sponsoring employer.

The IFRS treatment for pension benefit obligations is regulated by IAS 19 Employee benefits. The pension benefit obligations are based on AUK Group's defined benefit plan and the terms and conditions applicable at the balance sheet date. In measuring the defined benefit pension obligation, the Group uses the projected unit credit method and actuarial assumptions that represent the best estimate of future variables.

The benefits are discounted using an interest rate based on the market yield for high-quality corporate bonds that are denominated in the currency in which the benefits will be paid and that have terms to maturity that approximate the terms of the related pension liability. Actuarial assumptions used in the measurement of the liability include the discount rate, mortality rates, and price inflation. To the extent that actual experience deviates from these assumptions, the valuation of the defined benefit plans and the level of pension expenses recognised in the future may be affected. Plan improvements (either vested or unvested) are recognised in the income statement at the date when the plan improvement occurs. Plan assets are qualifying insurance policies and assets held by long-term employee benefit funds that can only be used to pay the employee benefits under the plan and are not available to the Group's creditors. They are measured at Fair Value and are deducted from the defined benefit obligation in determining the amount recognised on the statement of financial position.

The cost of the defined benefit plans are determined at the beginning of the year and comprise the following components:

- Current year service cost which are recognised in Profit or Loss; and
- Net interest on the net defined benefit asset which is recognised in Profit or Loss.

Re-measurement of the net defined benefit asset is recognised in comprehensive income and revisited quarterly. It is also not to be reclassified to Profit or Loss in a subsequent period. Net interest on the net defined benefit asset comprises of interest income on plan assets and interest cost on the defined benefit obligation and is determined by multiplying the net defined benefit asset by the applicable discount rate. Interest income on plan assets is a component of the return on plan assets and is

determined by multiplying the Fair Value of the plan assets by the applicable discount rate. The difference between the interest income on plan assets and the actual return on plan assets is included in the re-measurement of the net defined benefit asset.

Re-measurements of the net defined benefit asset comprise of:

- Actuarial gains and losses;
- The return on plan assets, excluding amounts included in net interest on the net defined benefit asset; and
- Any change in the effect of the asset ceiling, excluding amounts included in net interest on the net defined benefit asset.

Solvency II Treatment

EIOPA 'Guidelines on valuation of assets and liabilities other than technical provisions' prescribes application of IAS 19 Employee Benefits for pension benefit obligations valuation under Solvency II i.e., Solvency II valuation treatment for pension benefit obligations is the same as IFRS valuation treatment, which is the application of IAS 19. See the above section, IFRS treatment, for more information regarding IAS 19.

Currently the sole statutory employer is Aegon UK Corporate Services Ltd (AUKCS) which is a subsidiary of AUK plc. The process within Aegon UK is to allocate the expense of the Staff Pension Scheme to other group entities based on cash contributions. The sponsoring employer of the Staff Pension Scheme, in line with IAS 19, is AUK plc and as such the surplus of the Staff Pension Scheme, as measured under IAS 19, is reported in the AUK plc Statutory Accounts. Under Solvency II we report the Solvency II position for AUK Group at a consolidated group level.

Reconciliation difference: Reclassification Adjustments No reclassification adjustments were required.

Reconciliation difference: Revaluation Adjustments

No revaluation adjustments were required between the Statutory Accounts and Solvency II.

D.1.6 Property, plant & equipment held for own use

| | IFRS | IFRS ONR & OFS | Reclassification | Revaluation | SII ONR & OFS | Solvency II |
|--|-------|------------------|------------------|-------------|--------------------|-------------|
| Amounts in GBP million | Total | entities removal | adjustments | adjustments | entities inclusion | Total |
| Property, plant & equipment held for own use | 92.4 | (21.4) | - | - | - | 71.0 |

Property, plant & equipment held for own use comprises real estate for own use, office equipment and motor vehicles.

IFRS Treatment

Property, plant & equipment held for own use are initially measured at cost and subsequently measured at amortised cost.

Solvency II Treatment

Solvency II requires that property, plant & equipment held for own use are held at Fair Value ('market value').

Reconciliation difference: IFRS OFS & ONR entities removal

OFS & ONR entities are excluded for their IFRS value of $\pounds(21.4)$ m. These entities are added back at their Solvency II value in one entry at Investments (other than assets held for index- and unit-linked funds).

Reconciliation difference: Revaluation Adjustments

There are no differences in value between IFRS and Solvency II.

D.1.7 Investments (other than assets held for index- and unit-linked funds)

| | IFRS | IFRS ONR & OFS | Reclassification | Revaluation | SII ONR & OFS | Solvency II |
|---|---------|------------------|------------------|-------------|--------------------|-------------|
| Amounts in GBP million | Total | entities removal | adjustments | adjustments | entities inclusion | Total |
| Investments (other than held for index- and unit-linked | | | | | | |
| funds) | 1,362.8 | (0.2) | 2,569.7 | (8.0) | 120.3 | 4,044.6 |

Investments (other than assets held for index- and unit-linked funds) include equities, bonds, and other financial assets held by the NPSF but exclude those assets backing index- and unit-linked business. These assets are held to back an annuity book and surplus assets backing the NPSF's capital requirement. For Solvency II reporting, assets including property, equities, bonds, and other financial assets held by the WPSF are reclassified to this line item.

IFRS Treatment

IAS 39 Financial Instruments: Recognition and Measurement defines four categories of financial instruments excluding derivatives:

- 1. Fair Value through Profit or Loss (FVTPL) these are held for trading or are designated as such;
- 2. Held-to-maturity (HTM);
- 3. Loans and receivables; and
- 4. Available for (AFS) sale assets these are any other types of financial instruments.

Categories 2 and 3 are measured at amortised cost (i.e. value at time of purchase reduced gradually over time until maturity). Categories 1 and 4 are measured at Fair Value in the IFRS balance sheet.

Solvency II Treatment

Irrespective of whether investments in financial instruments are FVTPL, HTM, Loans, and receivables or AFS, Solvency II requires Fair Value, or equivalently "market value", to be applied for value measurement. There were no judgement, valuation, or recognition assumption changes during the year.

IFRS to Solvency II reconciliation adjustments

To bridge between IFRS and Solvency II, the investment in financial assets valued at amortised cost under IFRS needs to be measured at Fair Value for Solvency II.

Reconciliation difference: IFRS ONR & OFS entities removal

ONR & OFS entities are excluded for their IFRS value of $\pounds(0.2)$ m. These entities are added back at their Solvency II value in one entry at Investments (other than assets held for index- and unit-linked funds).

Reconciliation difference: Reclassification Adjustments

The reclassification adjustments of £2,569.7m comprise the reallocation of policyholder accounts related assets from 'Assets held for index-linked and unit-linked funds' to 'Investments (other than assets held for index- and unit-linked funds) in respect of the WPSF £2,583.1m, inclusion of accrued interest £24.0m and exclusion of index- and unit-linked derivatives £(37.4)m.

Reconciliation difference: Revaluation Adjustments

The revaluation adjustments represent the removal of IFRS10 gross up for SII reporting. An equal and opposite liability removal can be seen in D.3.5 Payables (trade, not insurance) below.

Reconciliation difference: SII ONR & OFS entities inclusion

The total value of assets under ONR & OFS entities of £120.3m removed are added back in one line under SII ONR & OFS entities inclusion.

D.1.8 Assets held for index- and unit-linked funds

| | IFRS | IFRS ONR & OFS | Reclassification | Revaluation | SII ONR & OFS | Solvency II |
|--|----------|------------------|------------------|-------------|--------------------|-------------|
| Amounts in GBP million | Total | entities removal | adjustments | adjustments | entities inclusion | Total |
| Assets held for index- and unit-linked funds | 78,653.8 | - | (8,603.9) | 1.2 | _ | 70,051.1 |

Assets held for index- and unit-linked funds consist of investments in financial assets, as well as real estate. Investment returns on these assets are passed on to the index- and unit-linked policyholders.

IFRS Treatment

IFRS does not separately distinguish assets held for index- and unit-linked funds. These assets are (generally) classified as Fair Value through Profit or Loss. These are the policyholder assets within the unit-linked funds and are reported under Investments for account of policyholders. This category also includes the assets of the WPSF, but those assets are not index- or unit-linked.

Solvency II Treatment

Under Solvency II, assets held for index- and unit-linked funds are presented as a separate category. The valuation approach is the same for both IFRS and Solvency II. There were no judgement, valuation, or recognition assumption changes during the year.

Reconciliation difference: Reclassification Adjustments

The £(8,603.9)m reclassifications are analysed as follows:

- the relocation of policyholder accounts related assets from 'Assets held for index-linked and unit-linked funds' to 'Investments (other than assets held for index- and unit-linked funds)' in respect of the WPSF £(2,583.1)m;
- the reclassification of reinsured External Fund Linked ("EFL") assets for £(6,275.2)m, accounted
 for as unit-linked investments under IFRS and reclassified as reinsurance assets under
 Solvency II;
- the reclassification of index and unit-linked current assets and Derivatives as Assets Held for Index and Unit-linked Funds £254.8m;
- £41.3m reclassification in relation to accrued interest.;
- inclusion of £(41.7)m derivative liabilities.

Reconciliation difference: Revaluation Adjustments

The valuation rules for this group of assets are aligned between IFRS and Solvency II as the majority of the assets are valued at market value for both IFRS and Solvency II. A late adjustment to the valuation of unit-linked investments in the statutory accounts £1.2m has not been made for Solvency II due to timing and materiality.

D.1.9 Reinsurance recoverables

| | IFRS | IFRS ONR & OFS | Reclassification | Revaluation | SII ONR & OFS | Solvency II |
|--------------------------|-------|------------------|------------------|-------------|--------------------|-------------|
| Amounts in GBP million | Total | entities removal | adjustments | adjustments | entities inclusion | Total |
| Reinsurance recoverables | 594.3 | - | 6,269.2 | (453.6) | - | 6,409.9 |

Reinsurance recoverables comprise the amount of reinsurers' share of technical provisions.

IFRS Treatment

Reinsurance contracts are contracts signed by SE plc to receive compensation for losses on contracts written by SE plc (outgoing reinsurance) in order to reduce the risk exposure of SE plc to certain underwriting risks. For contracts transferring sufficient insurance risk, a reinsurance asset is recognised for the expected future benefits, less expected future reinsurance premiums. Reinsurance

contracts with insufficient insurance risk transfer are accounted for as investment or service contracts, depending on the nature of the agreement.

Reinsurance premiums, commissions, and claim settlements are accounted for in the same way as the original contracts for which the reinsurance was concluded. The insurance premiums for the original contracts are presented gross of reinsurance premiums paid.

Solvency II Treatment

For Solvency II value measurement, a Fair Value approach is used for the reinsurance receivables. It is similar to the valuation of insurance liabilities, however without a Risk Margin and after adjusting for counterparty default risk. There were no judgement, valuation, or recognition assumption changes during the year.

IFRS to Solvency II reconciliation adjustments

Reconciliation to Solvency II requires similar adjustments as those presented in Section D.2 'Technical provisions', with the exception of Risk Margin. For Solvency II, the reinsurance Risk Margin is included on the liabilities side – netted against the insurance liabilities Risk Margin.

Reconciliation difference: Reclassification Adjustments

£6,269.2m was reclassified for EFLs (typically investment funds managed by an external party, not Aegon) assets deemed to be reinsurance assets for Solvency II purposes. This figure differs by £(6.0)m from the amount transferred out of Assets held for index- and unit-linked funds due to the inclusion of a capital adjustment for Reinsurance Default Allowance.

Reconciliation difference: Revaluation Adjustments

The AUK Group reinsurance asset has been revalued downwards by £453.6m. The difference in valuation relates to the underlying reinsured liabilities. As outlined in the technical provision section, there are differences in the valuation of insurance liabilities under IFRS compared to Solvency II and the value of the reinsurance assets covering these liabilities changes as a result. These adjustments include different use of Risk Margin and different discount rates (IFRS historical rates versus Solvency II current market rates).

D.1.10 Receivables (trade, not insurance)

| | IFRS | IFRS ONR & OFS | Reclassification | Revaluation | SII ONR & OFS | Solvency II |
|------------------------------------|---------|------------------|------------------|-------------|--------------------|-------------|
| Amounts in GBP million | Total | entities removal | adjustments | adjustments | entities inclusion | Total |
| Receivables (trade, not insurance) | 1,312.4 | (73.1) | (221.4) | 0.5 | _ | 1,018.4 |

The IFRS receivables (trade, not insurance) comprises accrued interest, unsettled balances from investment managers relating to investment transactions and tax recoverable.

IFRS Treatment

Trade and other receivables are measured at amortised cost.

Solvency II Treatment

Solvency II requires that receivables are held at Fair Value ('market value'). There were no judgement, valuation, or recognition assumption changes during the year.

Reconciliation difference: IFRS ONR & OFS entities removal

ONR & OFS entities are excluded for their IFRS value of $\pounds(73.1)$ m. These entities are added back at their Solvency II value in one entry at Investments (other than assets held for index- and unit-linked funds).

Reconciliation difference: Reclassification Adjustments

The reclassification adjustment of £(221.2)m relates to policyholder assets which are relocated under 'Assets held for index-linked and unit-linked contracts' for SII reporting £(205.4)m, the reallocation of accrued interest £(65.3)m, and inclusion of tax recoverable £12.3m, prepayments and other debtors £37.2m.

Reconciliation difference: Revaluation Adjustments

Given the short-term nature of these receivables, there are no differences between amortised cost for IFRS and Fair Value for Solvency II. A late adjustment to the valuation of unit-linked investments in the statutory accounts £0.5m has not been made for Solvency II due to timing and materiality.

D.1.11 Cash and cash equivalents

| | IFRS | IFRS ONR & OFS | Reclassification | Revaluation | SII ONR & OFS | Solvency II |
|---------------------------|-------|------------------|------------------|-------------|--------------------|-------------|
| Amounts in GBP million | Total | entities removal | adjustments | adjustments | entities inclusion | Total |
| Cash and cash equivalents | 163.6 | (110.0) | - | - | - | 53.6 |

Cash and cash equivalents represent cash held at banks.

IFRS Treatment

Cash and cash equivalents are measured at amortised cost.

Solvency II Treatment

Solvency II requires that cash and cash equivalents are held at Fair Value ('market value').

Reconciliation difference: IFRS ONR & OFS entities removal

ONR & OFS entities are excluded for their IFRS value of £(110.0)m. These entities are added back at their Solvency II value in one entry at Investments (other than assets held for index- and unit-linked funds).

Reconciliation difference: Reclassification Adjustments

There were no reclassification adjustments.

Reconciliation difference: Revaluation Adjustments

Given the short-term nature of these cash and cash equivalents there are no differences between amortised cost for IFRS and Fair Value for Solvency II.

D.1.12 Any other assets

| | IFRS | IFRS ONR & OFS | Reclassification | Revaluation | SII ONR & OFS | Solvency II |
|------------------------|-------|------------------|------------------|-------------|--------------------|-------------|
| Amounts in GBP million | Total | entities removal | adjustments | adjustments | entities inclusion | Total |
| Any other assets | 57.6 | - | (56.4) | - | - | 1.2 |

The IFRS Any other assets comprise dividends receivable, tax recoverable and prepayments.

IFRS Treatment

Dividends receivable, tax recoverable and prepayments are measured at amortised cost.

Solvency II Treatment

Solvency II requires that dividends receivable, tax recoverable and prepayments are held at Fair Value ('market value').

Reconciliation difference: Reclassification Adjustments

The reclassification adjustment of £(56.4)m relates to £(11.9)m dividend receivable which are relocated under 'Assets held for index-linked and unit-linked contracts', £(10.6)m tax recoverable and £(33.9)m prepayments and other debtors allocated to Receivables (trade, not insurance) for SII reporting.

Reconciliation difference: Revaluation Adjustments

Given the short-term nature of these other assets, there are no differences between amortised cost for IFRS and Fair Value for Solvency II.

D.2 Technical provisions

This section provides the value of technical provisions including the amount of the best estimate liability (BEL) and the Risk Margin, as well as a description of the bases, methods, and main assumptions used.

D.2.1 Value of Technical Provisions

| Amounts in GBP million | Insurance with profit participation | Index-linked and unit-linked Insurance | Other life insurance excluding Protection | Accepted reinsurance | Protection & Health insurance | Total |
|---|---|--|---|----------------------|-------------------------------------|----------|
| SII Technical provisions | 2,640.3 | 74,753.0 | 55.8 | 435.9 | 26.6 | 77,911.6 |
| - SII Risk Margin | - | (681.3) | - | (2.8) | (40.0) | (724.2) |
| Liability valuation difference | 135.2 | 2,804.6 | (33.1) | 5.5 | 693.1 | 3,605.4 |
| IFRS Technical provisions -life, including index-linked and unit linked | 2,775.5 | 76,876.3 | 22.7 | 438.5 | 679.7 | 80,792.8 |

The "Technical Provisions" row in the above table is consistent with the Solvency II balance sheet where the liabilities are calculated without allowance for reinsurance, and the assets include the value of reinsurance recoverables. The second part of the table then shows the impact of adjusting the liabilities to allow for reinsurance. Technical provisions are only applicable to SE plc, non insured entities with AUK plc do not have a technical provision associated with them, instead an asset is held.

For the purposes of this comparison, Protection business has been removed from Other Life and combined with Health.

D.2.2 Bases, Methods, Assumptions, Uncertainty and Simplifications

D.2.2.1 Bases

AUK Group's Solvency II technical provisions are calculated taking into account the requirements of the Solvency II directive, implementing measures and guidance.

D.2.2.2 Key models and methodologies

Technical provisions are the sum of the Best Estimate Liability (the BEL) and the Risk Margin (RM). BEL is defined as the best-estimate value of liability cashflows and has been calculated in accordance with the SII rules and regulations (specifically, Article 77 of Directive). To calculate BEL, future cashflows are projected assuming best estimate assumptions for all demographic risks. BEL for liabilities with no embedded options and guarantees is calculated deterministically. For liabilities with financial options and guarantees within the WPSF, BEL is calculated using stochastically generated economic scenarios.

Risk neutral valuation is used to obtain arbitrage-free market consistent values. In a deterministic valuation, all cashflows are projected and discounted back at a risk-free rate derived from the current term structure of the swap curve. All swap curves are subject to a Credit Risk Adjustment.

In a stochastic valuation, risk neutral economic scenarios are used to project future cashflows. These stochastic scenarios are generated using the Numerix Economic Scenario Generator (ESG) and are calibrated to current market conditions.

Some liabilities are discounted at the risk-free curve plus either a Matching Adjustment or a Volatility Adjustment. These adjustments are described in Sections D.2.8 and D.2.9 respectively.

The Risk Margin has been calculated to ensure the Technical Provisions are equivalent to the amount insurers would be expected to require in order to take over and meet the insurance obligations as aligned to Article 77. The Risk Margin is described further in Section D.2.13.

D.2.2.3 Assumptions – Best estimate non-economic assumptions

Non-economic assumptions made when projecting cash-flows to calculate BEL include:

- Persistency: assumptions about the rates at which policies surrender, lapse, or cease to pay regular premiums
- Expenses: assumptions about future costs, e.g. administration and investment
- Mortality / longevity: assumptions about the probabilities of dying / surviving
- Morbidity and claim recovery rates: assumptions about the probabilities of becoming ill, and about recovery
- Guaranteed Annuity Option (GAO) take-up rates: for policies with GAOs, the likelihood of the option being exercised
- Reinsurance provision risk of default: adjustment to discount rates to allow for risk of default by reinsurers

Considering each line of business, the most significant non-economic assumptions are:

- unit-linked policies: persistency and expenses
- insurance with-profits participation: persistency, GAO take-up rates and longevity assumptions underlying guaranteed annuity or guaranteed minimum pension benefits
- annuities (other life assurance and accepted reinsurance): longevity
- protection (Other life assurance and Health): mortality, morbidity, claim recovery rates and persistency

D.2.2.4 Assumptions – Economic assumptions

Economic assumptions made when projecting cash-flows to calculate BEL include:

- Risk free investment returns: set by PRA
- Credit risk adjustment: set by PRA
- Matching adjustment: see Section D.2.8
- Volatility adjustment: set by PRA
- Inflation: internally derived curve based on RPI swap data
- Equity volatility: calibrated using term dependent market implied volatility of equity put options
- Interest rate volatility: calibrated using term dependent market implied volatility of interest rate swaptions
- Tax rates

D.2.2.5 Level of uncertainty associated with the value of the technical provisions

The main source of uncertainty associated with the technical provisions is in the setting of assumptions where a significant level of judgement may be required about how future experience may differ from

past experience. The assessment of uncertainty in this case is addressed by undertaking sensitivity testing of key assumptions so that the governing body can understand how different choices would impact the technical provisions. The internal model and derivation of SCR measures the range of potential impacts from a change in experience or uncertainty in the assumptions.

The Risk Margin relates to the cost of holding capital to allow for uncertainty around the best estimate assumptions and are included in the technical provisions as an addition to the best-estimate liabilities.

D.2.2.6 Significant simplified methods used to calculate the technical provisions

The BEL is derived using modelling techniques as earlier described. For policies other than those with financial options and guarantees within the WPSF a deterministic approach has been used.

The Risk Margin has been derived in line with Article 58 of the Solvency II delegated act, which allows for the use of simplified methods. For the with-profits fund Risk Margin derivation, a simplified approach is taken appropriate to the nature of the fund while aligning to the regulatory requirements. The Risk Margin is described further in Section D.2.13.

D.2.3 BEL - Index-linked and unit-linked insurance

D.2.3.1 NPSF Unit-Linked (UL) Business

Policyholder contributions are invested in units in a pooled fund. BEL is the market value of the unit fund less the discounted value of the future profit cashflows to the shareholder (assuming best-estimate mortality, lapse, and expenses).

The economic value of these contracts to AUK Group arises from any excess of future fee income over future expenses. Future cashflows include management fees and charges minus expenses. These cashflows vary with the return on the underlying assets so they contain market risk. The product has no embedded guarantees and hence a deterministic valuation is appropriate. The future investment return on all assets is set equal to the forward rates derived from the current swap curve. The projected profit cashflows are then discounted at the swap rate.

Contract Boundaries

Under the Solvency II Delegated Act Articles 17 and 18, short contract boundaries are applied to a portion of unitised business. This means that future premiums cannot be included in the calculation of future profits for this business. Short contract boundaries are not applied in respect of unitised business where premiums are invested in the default funds for which the DWP charge cap applies. The DWP charge cap creates a discernible guarantee and therefore allows future premiums to be recognised.

D.2.3.2 WPSF Charges and Expense

UWP and NGWP business is written within the NPSF as a unit-linked contract where the customer has opted to invest part or all of their fund within the WPSF. Management charges are deducted from the associated with-profits asset shares and paid by the WPSF to the NPSF. The NPSF meets all administration and investment expenses associated with UWP and NGWP policies in the same way as for any other unit-linked policy. The charges, together with relevant expenses, are taken into account in the valuation of future cash-flows and included in the overall unit-linked BEL. Note that no contract boundaries restriction is applied for UWP business as there are various guarantees offered to policyholders invested in these funds.

D.2.4 BEL – Insurance with-profit participation

SE WPSF Traditional With-Profits (TWP), UWP, and GAOs

The with-profits business contains investment guarantees, guaranteed annuity options, and guaranteed minimum pensions. The WPSF is also liable for the cost of guaranteed annuity options offered on unit-linked business with no investment in the WPSF. Stochastic scenarios are used to project future liability cash flows.

The total BEL is equal to the asset shares accrued for UWP and TWP policies plus the stochastically calculated cost of future guarantees of the unit fund less deductions made to asset shares as a contribution to the cost of guarantees within the fund.

The business is grouped into model points reflecting the underlying characteristics of the portfolio. Stochastic simulations are used to project forward the asset share and the unit fund. The WPSF applies smoothing rules under which a certain percentage of smoothed asset share will be paid to policyholders if the guarantee does not bite. Therefore, the impact of the 'smoothing' rules need to be considered when projecting the liability cash flows. Each simulation projects the following items:

- A. guarantee cost (= pay-out with guarantees pay-out without guarantees (based on projected smoothed asset share))
- B. deduction from asset share towards the cost of guarantees within the fund
- C. smoothing profits or losses (= unsmoothed asset share smoothed asset share)

The net cost of guarantees equals the average of [PV(A)-PV(B)-PV(C)] across 7,500 simulations (where PV is the Present Value).

A Volatility Adjustment is applied as described in Section D.2.9 below.

The WPSF uses specific actions to manage the solvency and risk appetite of the fund in both normal and extreme circumstances. Those applied in normal circumstances are included when calculating the best estimate liability and those expected to be applied following an extreme event are applied to the derivation of the SCR and subsequently the Risk Margin.

Normal management actions include adjustments to reversionary and terminal bonus rates, plus adjustments to the proportion of asset shares invested in equities. Further management actions following an extreme event include reductions in reversionary bonus, increases in the deduction towards the cost of guarantees, removal of past discretionary increases to asset shares from the surplus assets of the fund, changes in asset mix, and reductions in basic asset share.

SE New Generation With-Profits

The best estimate liability within the WPSF is the unsmoothed asset share for NGWP business. The value of charge income less administration and investment expenses for this business resides within the NPSF. In the event that the smoothed NGWP liability cannot be met from the NGWP assets, a liability is added to the NPSF BEL. This liability is assessed using stochastic techniques.

D.2.5 BEL - Other Life insurance and Accepted reinsurance

SE NPSF Annuities (Reinsurance Accepted)

BEL is the present value of expected future liability outgo assuming best-estimate mortality and expenses. The future outgo includes claims payments, annuity payments, and expenses. The expected outgo is discounted at the swap rate plus the Matching Adjustment. The liabilities do not contain any options and so a deterministic valuation is used.

SE NPSF Protection

BEL is the present value of expected future net liability outgo. Protection business is heavily reinsured, so a reinsurance asset is held on the balance sheet to reflect the value of the reinsurance in place.

The liabilities are discounted at risk free rate without Matching Adjustment or Volatility Adjustment and a deterministic valuation approach is used.

Reviewable protection business allows AUK Group to review without limit the premiums payable under the contract at every quinquennial anniversary. However, as the contracts are only underwritten at the policy level at outset, under current guidance it is recognised that the insurer cannot fully recognise the risk at contract level in the revised premiums and hence the contract boundary remains the term of the contract.

The liability cashflows do not depend on market conditions so a deterministic valuation is used.

SE WPSF Deferred Annuities for post NRD policies

BEL is the present value of expected future liability outgo for WPSF policies that have past their NRD. At this point the terminal bonus due to each policy is crystallised and these policies are taken out of the with-profit funds. As they are no longer participating in the profits of the fund these policies have been moved out of the "Insurance with-profit participation" section and into "Other Life".

D.2.6 BEL - Health insurance

SE NPSF Health Insurance

Health, as part of the protection business, is heavily reinsured so a reinsurance asset is held on the balance sheet to reflect the value of the reinsurance in place.

The liabilities are discounted at risk free rate without Matching Adjustment or Volatility Adjustment and a deterministic valuation approach is used.

D.2.7 Comparison of Solvency II and Financial Statements

The following table compares the Solvency II technical provisions with the IFRS Statutory Accounts technical provisions. This section provides a reconciliation and explanation between the results.

| | | | Other life | | | |
|--|---------------|------------------|------------|-------------|-------------------------|----------|
| | Insurance | Index-linked and | insurance | | Protection & | |
| | with profit | unit-linked | excluding | Accepted | Health | |
| Amounts in GBP million | participation | Insurance | Protection | reinsurance | insurance | Total |
| SII Technical provisions | 2,640.3 | 74,753.0 | 55.8 | 435.9 | 26.6 | 77,911.6 |
| - SII Risk Margin | - | (681.3) | - | (2.8) | (40.0) | (724.2) |
| Liability valuation difference | 135.2 | 2,804.6 | (33.1) | 5.5 | 693.1 | 3,605.4 |
| IFRS Technical provisions -life, | | | | | | |
| including index-linked and unit linked | 2,775.5 | 76,876.3 | 22.7 | 438.5 | 679.7 | 80,792.8 |

It can be seen that the Solvency II Technical Provisions (SII TP) of £77,911.6m are £2,881.2m lower than the Financial Statements Technical Provisions (FS TP) of £80,792.8m.

For the purposes of this comparison, Protection business has been removed from Other Life and combined with Health.

Risk Margin

Under Solvency II a Risk Margin is held over and above best estimate liabilities. The concept of Risk Margin is not required under IFRS reporting. The Solvency II amount included in the technical provisions offsets other differences by £724.2m.

Liability Valuation Rules

The rules for liability valuation differ under the two regimes, with the result that SII TP are £3,605.4m lower:

- The difference of £135.2m for with-profits participation arises mainly because the WPSF Fund for Future Appropriations is treated as a policyholder liability in the Financial Statements Technical Provisions.
- The differences of £2,804.6m for unit-linked, and £(33.1)m for Other Life (excluding Protection), are mainly because the Financial Statements Technical Provisions do not allow for the discounted value of the future profit cashflows (or 'PVFP') to the shareholder from management fees and charges minus expenses. In addition, different treatment applies to some other cashflows, reserves, and reinsurance.
- The difference of £5.50m for Accepted reinsurance, is due to different assumptions used in the valuation of annuity liabilities. Under IFRS, assumed investment returns are based on the yields on the assets actually held adjusted to allow for credit risk, while under Solvency II they are based on the yields on risk-free assets (subject to a Matching Adjustment as described in Section D.2.8).
- The difference of £693.1m for Protection and Health insurance arises because assumptions under IFRS are based on assumptions which are, for each cohort, determined at inception of the business and which include a margin for risk and adverse deviations.

D.2.8 Matching Adjustment

The Matching Adjustment (MA) is designed to protect insurers with long-term liabilities from the impact of asset volatility on the insurers' solvency position. It is calculated based on cashflow matching between the insurers' assets and the liabilities.

SE plc's Matching Adjustment application was accepted in November 2015. Following the completion of the sale of the majority of the annuity book during 2017, the Matching Adjustment now only applies to the Annuities described in Section D.2.5, and the assets assigned to that business.

Impact of setting Matching Adjustment to zero

| Amounts in GBP millions | 2022 |
|--------------------------------|--------|
| Technical provisions | 23.6 |
| Basic Own Funds | (17.7) |
| Eligible Own Funds to meet SCR | (17.7) |
| SCR | 7.6 |

We note that in the event that the Matching Adjustment were to be set to zero at 31 December 2022, AUK Group would continue to be able to have sufficient capital to meet 100% of the SCR.

D.2.9 Volatility Adjustment

Some of SE plc's liabilities do not meet the strict Matching Adjustment eligibility criteria as set out in Article 77. However, they do retain some of the same features (i.e. are reasonably predictable, minimal exposure to policyholder behaviour, etc.). SE plc's Volatility Adjustment application was approved in 2015 in respect of a number of WPSF items, namely: the projection of WP asset shares used in the calculation of investment and GMP guarantee costs; and the discounting of the investment and GMP guarantee costs.

The principle of a VA is similar to the MA – namely that it aims to reduce balance sheet volatility by adjusting the discount rate in response to fluctuations in asset prices. Unlike the MA however, the VA is specified by the supervisory authorities and thus is independent of an individual firm's portfolios or

matching position. Commensurate with the relaxation of the eligibility criteria and the reduced restrictions on portfolio management, the magnitude of the VA is lower and hence the Own Funds benefit is lower.

Impact of setting Volatility Adjustment to zero

| Amounts in GBP millions | 2022 |
|--|------|
| Technical provisions | 12.2 |
| AUK Group Basic Own Funds (after RFFR) | 0.1 |
| Eligible Own Funds to meet SCR | 0.1 |
| SCR | 0.1 |

We note that in the event that the Volatility Adjustment were to be set to zero at 31 December 2022, SE plc would continue to be able to have sufficient capital to meet 100% of the SCR. The reason that Own Funds changes by the same amount as SCR is because of the way the Ring-Fenced Fund restriction (RFFR) operates (see Chapter E. Capital Management).

D.2.10 Transitional risk-free interest rate-term structure

SE plc does not apply the Transitional risk-free interest rate-term structure – as described in Article 308c of Directive 2009/138/EC.

D.2.11 Transitional deduction

SE plc received permission to use the Transitional Measure on Technical Provisions (TMTP) – as described in Article 308d of Directive 2009/138/EC - at 2016 year-end. Following the sale of the annuity portfolio this was recalculated as zero and approval to use the TMTP was withdrawn in 2017.

D.2.12 Recoverables from reinsurance contracts and Special Purpose Vehicles

Reinsurance contracts are valued using a similar methodology to Technical Provisions. The reinsurance cash flows are based on the nature of the reinsurance arrangements. The value of the reinsurance is calculated consistently with the boundaries of the underlying insurance contracts to which it relates.

The reinsurance cash flows only include payments in relation to the compensation of insurance events and unsettled insurance claims. The value of the reinsurance asset allows for a best estimate default provision. The asset is reduced to allow for the likely level of reinsurer defaults.

The current provision is derived by treating the reinsurance contract as being equivalent to a rated bond. The contract is re-valued allowing for the best estimate risk of default with the difference between the two values taken as the provision.

Individual protection business is reinsured on a net level premium quota share basis. The percentage of each plan reinsured varies from between 80% and 100% of the sum insured depending upon the nature of the risk. Each and every plan is reinsured and may be ceded across multiple reinsurers depending upon the size and nature of the risk.

SE plc has in place a series of reinsurance arrangements with respect to reinsured EFLs. A reinsurance default provision has been set up for these EFLs to address the Solvency II requirement to include best estimate default provisions for reinsured EFLs. This has reduced over the period, primarily due to the implementation of reinsured EFL data refinements.

AUK Group does not have any recoverables from Special Purpose Vehicles.

D.2.13 Risk Margin

The Risk Margin (RM) has been calculated to ensure the Technical Provisions are equivalent to the amount insurers would be expected to require in order to take over and meet the insurance obligations as aligned to Article 77.

The RM which relates to uncertainty around the best estimate assumptions for a non-hedgeable risk, is held in respect of the following risks:

- Mortality / Longevity Risks
- Morbidity Risk
- Lapse Risk
- Expense Risk
- Operational Risk
- Counterparty Risk

Market risks, other than counterparty exposures, are treated as hedgeable.

The calculation of RM should reflect the price at which AUK Group expects to be able to transfer the non-hedgeable risks in the market and cannot be directly observed. AUK Group has adopted the Market Cost of Capital approach which is required by the Solvency II guidance. The concept underlying this approach is to calculate current and future SCR for non-hedgeable risks and the RM is then calculated as the cost of holding this capital, *i.e.*

$$RM = \sum_{t} PV[CoC\ spread * SCR\ after\ diversification(t)]$$

Where,

- RM is Risk Margin,
- CoC is the Cost of Capital (gross of tax), equal to 6% for this reporting period
- SCR is the Solvency Capital Requirement (pre-tax) for non-hedgeable risks
- The PV calculation discounts the stream of capital charges at Risk Free i.e. swaps-10bps

The allowance for diversification includes only diversification between non-hedgeable risks – i.e. excludes diversification between non-hedgeable risks and market risks.

Annuities, Unitised and Protection business are valued using a prospective method to calculating Risk Margin. In practice this generally means deriving the SCR at each point in time and rebasing the stress valuation at time t to allow for best estimate assumptions until time t and then stressing the assumptions thereafter.

For With-Profits business the capital requirements are calculated as the change in Own Funds under shock and Risk Margin calculations are calculated by assuming that capital run off is in line with the cost of guarantees. Specified With-Profits management actions, e.g. allowing for bonus rates to be lowered following a shock, are used to reduce the required capital by offsetting risks. Consistent with this approach the Risk Margin is calculated with allowance of the management actions to offset the non-hedgeable risks.

D.2.14 Material changes in assumptions made in calculations of technical provisions

Assumptions have been reviewed and, where appropriate, updated in line with experience. This is performed annually or more frequently as required.

Various non-economic assumptions were updated as a result of the annual review of best estimate assumptions in the period. The most significant impacts on NPSF Technical Provisions (where BEL is shown gross of reinsurance and Risk Margin is shown net of reinsurance) were an increase of c. £86m due to changes in expense assumptions, an increase of c. £3m for updated persistency assumptions, an increase of c. £5m due to updated morbidity assumptions, and an increase of c. £30m from updated mortality and longevity assumptions.

For WPSF the best estimate assumptions for GAO take-up and pre-vesting mortality were updated, leading to £6m and £1.5m respective increases in Technical Provisions.

D.3 Other liabilities

D.3.1 Provisions other than technical provisions

| | IFRS | IFRS ONR & OFS | Reclassification | Revaluation | SII ONR & OFS | Solvency II |
|--|-------|------------------|------------------|-------------|--------------------|-------------|
| Amounts in GBP million | Total | entities removal | adjustments | adjustments | entities inclusion | Total |
| Provisions other than technical provisions | 2.6 | (2.6) | - | - | - | |

Provisions other than technical provisions comprise amounts provided in respect of potential future obligations arising from past events.

IFRS Treatment

A provision is recognised for present legal or constructive obligations arising from past events, when it is probable that it will result in an outflow of economic benefits and the amount can be reliably estimated. Management exercises judgement in evaluating the probability that a loss will be incurred. The amount recognised as a provision is the best estimate of the expenditure required to settle the present obligation at the statement of financial position date, considering all its inherent risk and uncertainties, as well as the time value of money. The unwinding of the effect of discounting is recorded in the income statement as an interest expense.

Solvency II Treatment

Solvency II requires that provisions are held at Fair Value ('market value').

Reconciliation difference: IFRS ONR & OFS entities removal

ONR & OFS entities are excluded for their IFRS value of $\pounds(2.6)$ m. These entities are added back at their Solvency II value in one entry at Investments (other than assets held for index- and unit-linked funds).

Reconciliation difference: Revaluation Adjustments

There are no differences between amortised cost for IFRS and Fair Value for Solvency II.

D.3.2 Deferred tax liabilities

| | IFRS | IFRS ONR & OFS | Reclassification | Revaluation | SII ONR & OFS | Solvency II |
|--------------------------|-------|------------------|------------------|-------------|--------------------|-------------|
| Amounts in GBP million | Total | entities removal | adjustments | adjustments | entities inclusion | Total |
| Deferred tax liabilities | - | - | 270.7 | | _ | 270.7 |

IFRS Treatment

See the explanation in Section D.1.4 'Deferred tax assets'.

Solvency II Treatment

See the explanation in Section D.1.4. 'Deferred tax assets'.

Reconciliation difference: Reclassification Adjustments

To reconcile the IFRS deferred tax position with the Solvency II deferred tax position on the balance sheet, it is necessary to reclassify the net DTA balance under IFRS from assets to liabilities under Solvency II. A total amount of £270.7m was reclassified, as a result of movement from overall deferred tax asset to deferred tax liability.

Reconciliation difference: Revaluation Adjustments

The difference between the revaluation of the deferred tax liabilities according to IFRS and Solvency II is purely driven by the valuation of relevant balance sheet elements. Where the tax basis does not change, revaluation adjustments related to DTL balances must be equal to the revaluation adjustments for the relevant balance sheet elements multiplied by applicable tax rates. Revaluation adjustments to deferred tax are explained in assets section.

Closing Deferred Tax Liability

The £270.7m SII Deferred Tax Liability at YE22 is made up of the following items:

| | | Technical | Defined benefit | | Losses and | Non-recognised | | |
|------------------------|-------------|------------|-----------------|-------|-------------|----------------|-------|-------|
| Amounts in GBP million | Investments | provisions | plans | Debts | tax credits | DTA | Other | Total |
| At December 31, 2022 | 0.0 | 514.0 | 0.0 | 0.0 | -265.1 | 61.3 | -39.5 | 270.7 |

Within the £270.7m DT Liability, there are a number of Deferred Tax Assets which can be set against the DTL and so reduce the final amount reported. In the UK, there is no expiry date for these assets with the material ones being:

| DTA | Amount | Location in above table |
|-------------------------|---------|-------------------------|
| Non-BLAGAB Trade Losses | £212.3m | Losses and tax credits |
| Excess Expenses | £37.2m | Other |

These DTAs are on the IFRS Balance Sheet and are held at the same value in SII.

Future Tax Rate reductions have been enacted in advance, with enacted Corporation tax rates being:

| In force at 31 December 2022 | 19.0% |
|----------------------------------|-------|
| Enacted change from 1 April 2023 | 25.0% |

The deferred tax balances above have been calculated using the tax rates that are expected to apply to the period they will unwind at.

There was no change to the Policyholder Tax Rate used to value the Policyholder items (Excess Expenses and CGT), which remained at 20% over the period.

Non-BLAGAB trade tax losses

The utilisation of the trade tax losses depends on there being sufficient future taxable profits available. To assess the recoverability of the DTA, we looked at the following items on an IFRS Basis:

- expected future IFRS profits from the in force Non BLAGAB business (being Pension and Protection business); and
- the impact of the loss relief restriction rules enacted as part of Finance (No.2) Act 2017 whereby losses can only be set against a maximum £5m plus 50% of the remaining profit in any year.

Given the long-term nature of the pension business, the expected future profits from in-force business are projected over a 30-year period. It is considered that profits expected to arise within this timeframe satisfy the probable test for deferred tax asset recognition. Based on the projections at 31 December 2022, the deferred tax asset recognised in respect of the Trade losses is expected to be recovered in full over 7 to 8 years.

The most significant assumptions relate to retention of in-force pension business, expense assumptions, fixed interest, and equity investment returns.

Excess Expenses

There is a deferred tax asset of £37.2m recognised in respect of Excess Expenses, the recoverability is considered probable taking into account:

- expected income from in-force onshore bond business
- expected income from in-force with-profits business

The asset is expected to be recovered over 5 to 6 years.

The most significant assumptions relate to lapse rates on in-force onshore bond business, and fixed interest and equity investment returns for in-force onshore bond and with-profits business.

Unrecognised Deferred Tax Assets

No deferred tax asset is recognised in the statement of financial position in respect of trade losses carried forward of £193.8m (2021: £180.5m) with a potential tax value of £48.4m (2021: £45.1m), decelerated capital allowances of £34.3m (2021: £33.5m) with a potential tax value of £8.6m (2021: £8.4m) and deferred revenue of £0.2m (2021: £0.3m) with a potential tax value of £0.1m (2021: £0.1m).

No deferred tax asset is recognised on the statement of financial position in respect of policyholder capital losses arising under capital gains tax legislation of £21.3m (2021: £21.3m) with a potential tax value of £4.3m (2021: £4.3m).

The deferred tax asset in respect of excess management expenses has been fully recognised. The losses may carry forward without expiry.

D.3.3 Derivatives

| | IFRS | IFRS ONR & OFS | Reclassification | Revaluation | SII ONR & OFS | Solvency II |
|------------------------|-------|------------------|------------------|-------------|--------------------|-------------|
| Amounts in GBP million | Total | entities removal | adjustments | adjustments | entities inclusion | Total |
| Derivatives | 772.7 | | (41.7) | - | - | 731.0 |

IFRS Treatment

All derivatives are recognised on the statement of financial position at fair value. The fair value is calculated net of the interest accrued to date and is based on market prices, when available. When market prices are not available, other valuation techniques, such as option pricing or stochastic modelling, are applied. The valuation techniques incorporate all factors that market participants would consider and are based on observable market data, when available. All changes in fair value are recognised in the income statement unless the derivative has been designated as a hedging instrument in a cash flow hedge.

Solvency II Treatment

Similar to IFRS, a Fair Value approach is prescribed for Solvency II. There were no judgement, valuation, or recognition assumption changes during the year.

Reconciliation difference: Reclassification Adjustments

The reclassification of index and unit-linked Derivatives as Assets Held for Index and Unit-linked Contracts £(41.7)m.

Reconciliation difference: Revaluation Adjustments No revaluation adjustments were required.

D.3.4 Payables (trade, not insurance)

| | IFRS | IFRS ONR & OFS | Reclassification | Revaluation | SII ONR & OFS | Solvency II |
|---------------------------------|-------|------------------|------------------|-------------|--------------------|-------------|
| Amounts in GBP million | Total | entities removal | adjustments | adjustments | entities inclusion | Total |
| Payables (trade, not insurance) | 236.3 | (23.3) | 115.8 | (19.1) | - | 309.7 |

Payables (trade, not insurance) relates to non-insurance trade payables, including amounts due to employees, suppliers and investments purchased not settled at period end.

IFRS Treatment

Payables (trade, not insurance) are to be valued at amortised cost or Fair Value. If valued at Fair Value, then the discount rates should also include the OCS.

Solvency II Treatment

For Solvency II, a Fair Value approach is prescribed, excluding the effect of changes in OCS since initial recognition. There were no judgement, valuation, or recognition assumption changes during the year.

IFRS to Solvency II reconciliation adjustments

Revaluation of the liabilities kept for IFRS at amortised costs needs to be performed as part of the reconciliation. For items measured for IFRS at Fair Value, an adjustment is required reversing the impact of OCS movement between the issuance date and reporting date (own credit gain or loss).

Reconciliation difference: IFRS ONR & OFS entities removal

ONR & OFS entities are excluded for their IFRS value of $\pounds(23.3)$ m. These entities are added back at their Solvency II value in one entry at Investments (other than assets held for index- and unit-linked funds).

Reconciliation difference: Reclassification Adjustments

The reclassification adjustment £115.8m relates to the residual tax payable balance under SII following relocation of tax recoverable balance to Assets held for index-linked and unit-linked contracts £1.7m, reallocation of lease liabilities £110.9m to Any other liabilities, and £3.2m other creditors.

Reconciliation difference: Revaluation Adjustments

The revaluation adjustment £(19.1)m comprises the removal of IFRS10 Gross Up liability £(8.0)m and £(11.1)m in respect of Aegon UK's long term incentive plan which had been provided for on a Group equity basis rather than a statutory cash basis in the statutory accounts.

D.3.5 Any other liabilities

| | IFRS | IFRS ONR & OFS | Reclassification | Revaluation | SII ONR & OFS | Solvency II |
|------------------------|-------|------------------|------------------|-------------|--------------------|-------------|
| Amounts in GBP million | Total | entities removal | adjustments | adjustments | entities inclusion | Total |
| Any other liabilities | 232.5 | (67.9) | (111.0) | (52.9) | - | 0.7 |

Any other liabilities under IFRS consists primarily of lease liabilities and deferred revenue liabilities.

IFRS Treatment

Any other liabilities are to be valued at amortised cost or Fair Value. If valued at Fair Value, then the discount rates should also include the OCS.

Solvency II Treatment

For Solvency II, a Fair Value approach is prescribed, excluding the effect of changes in OCS since initial recognition. There were no judgement, valuation, or recognition assumption changes during the year.

IFRS to Solvency II reconciliation adjustments

Revaluation of the liabilities, kept for IFRS at amortised cost, needs to be performed as part of the reconciliation. For items measured for IFRS at Fair Value, an adjustment is required reversing the impact of OCS movement between the issuance date and reporting date (own credit gain or loss).

Reconciliation difference: IFRS ONR & OFS entities removal

ONR & OFS entities are excluded for their IFRS value of \pounds (67.9)m. These entities are added back at their Solvency II value in one entry at Investments (other than assets held for index- and unit-linked funds).

Reconciliation difference: Reclassification Adjustments

Reclassification adjustments were required between Statutory Accounts and Solvency II of reallocation of lease liabilities $\pounds(110.9)$ m to Payables and other creditors $\pounds(0.1)$ m.

Reconciliation difference: Revaluation Adjustments

Deferred Revenue liabilities are not recognised under Solvency II and for this reason they are eliminated (i.e. revalued to nil with corresponding adjustment of reducing equity/Own Funds) as one of the reconciliation steps. The IFRS deferred revenue liability of £(52.9)m is therefore eliminated.

D.4 Alternative methods for valuation

This section includes information regarding assets for which alternative valuation methods are used. An overview is provided below.

Assets - Alternative valuation methods

| Amounts in GBP millions | Level 3 | Total |
|---|---------|----------|
| Investments (other than assets held for index-linked and unit-linked contracts) | 116.3 | 2,946.3 |
| Property (other than for own use) | 106.9 | 106.9 |
| Equities | - | 889.3 |
| Equities - listed | - | 889.3 |
| Equities - unlisted | - | - |
| Bonds | - | 1,659.6 |
| Government bonds | - | 794.7 |
| Corporate bonds | - | 708.6 |
| Collateralised securities | - | 156.3 |
| Collective Investments Undertakings | - | 14.8 |
| Derivatives | 9.3 | 32.9 |
| Deposits other than cash equivalents | - | 242.8 |
| Other Investments | | |
| Assets held for index-linked and unit-linked contracts | 455.6 | 70,051.1 |

Property (other than own use)

Valuations of Level III investments in real estate and real estate held for own use are conducted in full by independent external appraisers at least every three to five years and reviewed at least once a year

by qualified internal appraisers to ensure the value correctly reflects the fair value at the reporting date. Appraisals are different for each specific local market, but are based on market guidelines such as International Valuation Standards. Valuations are mostly based on active market prices, adjusted for any difference in the nature, location or condition of the specific property. If such information is not available, other valuation methods are applied, considering the value that the property's net earning power will support, the value indicated by recent sales of comparable properties and the current cost of reproducing or replacing the property. Discount rates used in the valuation of real estate reflect the risk embedded in the projected cash flows for the asset being valued. Capitalisation rates represent the income rate for a real estate property that reflects the relationship between a single year's net operating income expectancy and the total property price or value. For property held for own use, appraisers consider the present value of the future rental income cash flows that could be achieved had the real estate been rented to a third party.

Corporate Bonds

Valuations of corporate bonds are monitored and reviewed on a monthly basis. The pricing hierarchy is dependent on the possibility of corroboration of market prices when available. If no market prices are available, valuations are determined by a discounted cash flow methodology using an internally calculated yield. The yield is comprised of a credit spread over a given benchmark. In all cases the benchmark is an observable input. The credit spread contains both observable and unobservable inputs. Aegon starts by taking an observable credit spread from a similar bond of the given issuer, and then adjust this spread based on unobservable inputs. These unobservable inputs may include subordination, liquidity and maturity differences. During 2022, there were no corporate bonds that met the policy threshold to be internally modeled.

Collateralised Securities

Valuations of RMBS, CMBS and ABS are monitored and reviewed on a monthly basis. Valuations per asset type are based on a pricing hierarchy which uses a waterfall approach that starts with market prices from indices and follows with third-party pricing services or brokers. The pricing hierarchy is dependent on the possibilities of corroboration of the market prices. If no market prices are available, Aegon uses internal models to determine fair value. Significant inputs included in the internal models are generally determined based on relative value analyses, which incorporate comparisons to instruments with similar collateral and risk profiles. Market standard models may be used to model the specific collateral composition and cash flow structure of each transaction. The most significant unobservable input is the liquidity premium which is embedded in the discount rate.

Collective Investment Undertakings

The fair values of investments held in non-quoted investment funds are determined by management after taking into consideration information provided by the fund managers. Aegon reviews the valuations each month and performs analytical procedures and trending analyses to ensure the fair values are appropriate. The net asset value is considered the best valuation method that approximates the fair value of the funds.

Assets held for index-linked and unit-linked contracts

Given the nature of the underlying assets, the valuation of assets held for indexed-linked and unit-linked contracts are similar to the valuation of Collective investment undertakings as described above.

Derivatives

All derivatives are recognised on the statement of financial position at fair value. The fair value is calculated net of the interest accrued to date and is based on market prices, when available. When market prices are not available, other valuation techniques, such as option pricing or stochastic modelling, are applied. The valuation techniques incorporate all factors that market participants would consider and are based on observable market data, when available.

D.5 Any other information

All material information regarding AUK Group's Valuation for Solvency Purposes is covered earlier in this section.

E. Capital Management

General

The financial strategy for AUK Group supports the execution of its business strategy. The key financial strategy themes for the period 2023-25 are:

- Execution of strategic priorities allocation of capital towards core products, with investment planned to grow the business over the Plan period.
- Return capital to shareholders maintain an attractive capital return in the form of dividends to allow investors to share in the performance of the Group, while balancing the reinvestment to meet growth aspirations, as stated above.
- Maintaining capital as protection for policyholders.

The capital management strategy supports the execution of the financial strategy. The main capital management themes are described in this section.

Solvency II Ratio for AUK Group split by entity

The SII ratios by entity on a SF basis are set out below. The Group will change to report on a UK PIM basis with effect from Q1 2023 following approval by the PRA on 16 March 2023.

Solvency II

As at December 31, 2022

| Amounts in GBP millions | SE plc | AUKIG | ACSL | AUK plc | AUK Total |
|-------------------------|---------|-------|------|---------|------------------|
| Own Funds * | 2,008.2 | 120.8 | 6.6 | 168.4 | 2,304.0 |
| SCR ** | 1,381.4 | 62.4 | - | 32.9 | 1,476.7 |
| Surplus / (Deficit) | 626.8 | 58.4 | 6.6 | 135.4 | 827.3 |
| Solvency II ratio | 145% | 194% | n/a | 511% | 156% |

^{*} ACSL Own Funds includes Pension Geeks

Under the AUK Group capital management policy:

- AUK Group aims to maintain solvency coverage at an "operating level" of 165% of SCR.
- Actions to restore solvency will be formally triggered if this ratio falls below 145% of SCR.
- AUK Group may also have access to additional capital held by Aegon NV the immediate parent of AUK Group. The operating level for Aegon UK plc under the policy has been set at 165% on a UK Partial Internal Model basis and the Group's year-end solvency ratio assessed on this basis was above the Operating level. The operating level and the formal trigger level have not been calibrated to a Standard Formula, even though the Group's reported year-end solvency ratio is assessed on a Standard Formula basis, as we use the UK Partial Internal Model results for internal decision-making and the Group will report its solvency on a UK Partial Internal Model basis with effect from O1 2023.

Although the WPSF is ring-fenced, the SCR for the WPSF impacts the solvency ratio at AUK Group level. An increase in Own Funds in the WPSF would result in an increase in surplus and an equal increase in the RFFR and hence would have no impact on the AUK Group ratio. However, an increase in WPSF SCR would result in both an increase in Own Funds and SCR at AUK Group level and hence a change in the overall AUK Group solvency ratio.

^{**} SCR is unaudited for non-SE plc entities

Capital Management Policy

In addition to the regulatory capital requirements required under Solvency II, additional capital is maintained in accordance with the Capital Management Policy approved by the Board and in line with the Aegon Group Capital Management Policy. This additional capital aims to protect the Group from breaching its regulatory capital requirements following a range of adverse events.

The Group utilises and targets capital management zones associated with different levels of SCR coverage in line with the Aegon Group Capital Management Policy.

Under the Capital Management Policy, a level of additional capital is targeted such that the Group can withstand moderate risk events and still meet its regulatory capital requirement. Where coverage falls into the Recovery Zone, a plan will be expected to be formed to return to the Target Zone within 12 months. This plan would include reduction or non-payment of planned dividends and any other appropriate management actions to strengthen the capital position.

In addition to the overall Capital Management Policy, the WPSF is targeted to maintain sufficient assets to cover 100% of the regulatory capital requirements associated with the liabilities of the WPSF plus further assets sufficient to maintain an appropriate amount of working capital within the fund and allow the fund to withstand a range of adverse scenarios without recourse to shareholder support.

The Capital Management Policy is reviewed at least annually by the Board. The current position against the capital and risk tolerance policy is subject to regular monitoring at Board level and discussion with regulators.

A full formal Budgeting and Medium-Term Planning process is undertaken each year involving a detailed review of AUK Group's business plan including detailed projections of the expected level of Own Funds, SCR, and IFRS earnings over a three-year projection period. This takes into account the Group's best estimate of future investment conditions, new business sales, expenses, and business experience such as persistency and mortality rates. This plan is approved by the Board and forms part of the overall Aegon N.V. MTP.

More frequently reviewed forecasts are also maintained showing the expected capital position against target at future points in time, taking into account known upcoming internally or externally driven factors, including new business plans. These forecasts are regularly discussed by the Board and shared with regulators.

IAIS Holistic Framework

In November 2022 the Financial Stability Board (FSB) confirmed that the annual identification of Global Systemically Important Insurers (G-SII's) was being discontinued. Aegon was previously identified as a G-SII. This decision was made in consultation with the International Association of Insurance Supervisors (IAIS) following the initial years of implementation of the IAIS Holistic Framework for the assessment and mitigation of systemic risk in the insurance sector which started in 2019.

As part of the Holistic Framework Aegon will continue to have a liquidity risk management plan, a systemic risk management plan, an ex-ante recovery plan. These plans are updated on an annual basis and are submitted to the DNB and Crisis Management Group (CMG). In addition, the Aegon Group's Resolution Authority (the Dutch Central Bank) is responsible for the development of Aegon's resolution plan.

Some of the provisions of the Holistic Framework are included in the IAIS Insurance Core Principles (that apply to all insurers), while others are included in ComFrame (the Common Framework for the Supervision of Internationally Active Insurance Groups, or IAIGs).

The Holistic Framework consists of an enhanced set of supervisory policy measures and powers of intervention, an annual IAIS global monitoring exercise, and an assessment of consistent implementation of supervisory measures. ComFrame establishes supervisory standards and guidance focusing on the effective group-wide supervision of IAIGs. ComFrame is a comprehensive and outcome-focused framework that provides supervisory minimum requirements tailored to the international activities and sizes of IAIGs. ComFrame builds on the Insurance Core Principles that are applicable to the supervision of all insurers. The provisions of both ComFrame and the Insurance Core Principles must be implemented in local legislation in order to have a binding effect.

Aegon remain subject to ComFrame and ICS, to the extent these will be implemented in local legislation. In Europe, the relevant international standards are expected to be implemented in the Solvency II Framework through the Solvency II Review. The European Commission's proposal to amend the Solvency II Directive includes a number of macro-prudential tools. The legislative proposal to introduce a European Insurance Recovery & Resolution Directive (IRRD) is expected to include IAIGs based in the European Union. In the UK, a consultation was published in January 2023 on proposals to align the UK to international standards in insurer resolution to enhance UK financial stability in the event of insurer failure.

E.1 Own Funds

E.1.1 Aggregation methods

For the purpose of determining AUK Group's solvency position, the solvency position of each related entity belonging to AUK Group is calculated on a legal entity level. For each legal entity the aggregation method is based on its nature and characteristics.

E.1.2 Tiering of Own Funds

The Own Funds are divided into three Tiers. An overview of the general characteristics of the three Tiers of Own Funds is visualised in the figure below.

| Tier 1 | Tier 2 | Tier 3 |
|--|---|--|
| Unrestricted Tier 1 Equity (Share Capital and share premium) Restricted Tier 1 Perpetual subordinated capital instruments with loss absorbtion | Dated or perpetual Subordinated capital instruments With an original maturity of at least 10 years Limited loss absorbtion With suspension of payments and deferral of interest | Dated or perpetual Subordinated capital instruments With an original maturity of at least 5 years Limited loss absorbtion With suspension of payments and deferral of interest Net deferred tax assets |

Restrictions apply to the eligibility of Restricted Tier 1, as well as the eligibility of Tier 2 and Tier 3 capital. Restricted Tier 1 may not exceed 20% of Tier 1 Own Funds and the total of Tier 2 and Tier 3 Own Funds may not exceed 50% of the SCR, while Tier 3 Own Funds is limited to 15% of SCR.

AUK Group has a simple capital structure, and all of its capital is Tier 1. AUK Group includes a ring-fenced WPSF where a restriction is applied to the availability of Own Funds. Any free surplus in the ring-fenced fund in excess of the stand-alone SCR is not available to meet the SCR of the remaining legal entity, and a ring-fenced fund restriction is therefore reported with this value. Additionally, a fungibility constraint is applied so only a proportion of the staff DB Pension Scheme surplus is allowed

for in the Group Own Funds such as not to exceed the required capital held in respect of the staff DB Pension Scheme.

The tables below set out the Solvency II Own Funds per tier for the end of the reporting period (31 December 2022).

| SII Group Own Funds (as at 31 December 2022) | Tiers | Tier 1 | Tier 1 | Tier 2 | Tier 3 |
|---|---------|--------------|------------|--------|--------|
| Amounts in GBP millions | Total | unrestricted | restricted | | |
| Basic Own Funds | | | | | |
| Ordinary share capital | 169.5 | 169.5 | | | |
| Share premium account | - | - | | | |
| Reconciliation reserve | 2,134.5 | 2,134.5 | | | |
| Subordinated liabilities | - | - | | | |
| Amount equal to the value of net deferred tax assets | - | - | | | |
| Other basic own funds approved by supervisory authority | - | - | | | |
| Total Basic Own Funds before adjustments | 2,304.0 | 2,304.0 | - | - | - |
| | | | | | |
| Non-available own funds | - | - | | | |
| Participations investment firms, credit- and financial institutions | - | - | | | |
| Available Own Funds | 2,304.0 | 2,304.0 | - | - | - |
| - Solvency II entities | 2,183.7 | 2,183.7 | | | |
| - Other Non Regulated entities | (4.2) | (4.2) | | | |
| - Other Financial Sector entities | 124.5 | 124.5 | | | |
| | | | | | |
| Eligible Own Funds to Meet Group SCR | 2,304.0 | 2,304.0 | | | |
| Eligible Own Funds to meet minimum consolidated Group SCR | 2,183.7 | 2,183.7 | | | |
| | | | | | |
| Consolidated Group SCR* | 1,476.7 | | | | |
| Minimum Consolidated Group SCR | 531.4 | | | | |
| | | | | | |
| Solvency II ratio | 156% | | | | |
| Group MCR | 411% | | | | |
| * SCR for non-SE plc entities is unaudited | | | | | |

In the section below, the Own Funds items in Tier 1, Tier 2, and Tier 3 for year-end 2022 are discussed in more detail.

Ordinary share capital

The amount £169.5m presented here in Tier 1 unrestricted aligns with the data published in the Statutory Accounts.

Reconciliation reserve

The reconciliation reserve is calculated as follows:

Reconciliation reserve

| Amounts in GBP millions | 2022 |
|--------------------------------------|---------|
| Excess of Assets over Liabilities | 2,430.2 |
| Less other Basic OF items including: | |
| Share Capital and Share Premium | (169.5) |
| Other non-available own funds | (66.2) |
| Amount equal to deferred taxes | - |
| Ring Fenced restriction | (60.0) |
| Treasury Shares | - |
| Reconciliation reserve | 2,134.5 |

The availability adjustments are changes to the availability of own funds of the Group due to the Solvency II requirements. These can be grouped into the following:

- Adjustment for restricted own fund items in respect of ring fenced funds £60.0m; and
- DB Pension Scheme fungibility constraint £66.2m. The fungibility constraint is applied so only a proportion of the staff DB Pension Scheme surplus is allowed for in the Group Own Funds as described above.

Amount equal to the value of net deferred tax assets

Under Solvency II, AUK Group has a deferred tax liability at the end 2022.

Tiering restrictions

All AUK Group's funds are Tier 1 and unrestricted.

E.1.3 Difference between Solvency II Own Funds and IFRS Shareholders Equity

The main difference between the Solvency II Own Funds and IFRS Shareholders Equity as reported in AUK Group's Statutory Accounts is primarily caused by a difference in the valuation of the insurance liabilities and treatment of deferred acquisition costs. This is explained in detail in Sections D.2.7 and D.1.1 respectively.

For a quantitative explanation of the material differences between equity as shown in the financial statements and the excess assets over liabilities as calculated for Solvency II purposes refer to Section D. Valuation for Solvency II Purposes - Balance sheet reconciliation overview – and the table disclosed as part of the Reconciliation reserve in Section E.1.2 Tiering of Own Funds.

E.1.4 Transitional arrangements

AUK Group has not included transitional arrangements as defined in article 308b of Directive 2009/138/EC.

E.1.5 Ancillary Own Funds

AUK Group did not include any Ancillary Own Funds as defined by article 89(1) of Directive 2009/138/EC.

E.1.6 Description of items deducted from Own Funds

AUK Group has no deductions from Own Funds.

E.1.7 Distributions to shareholders

During the year, dividends of £100m were paid by AUK Group to its parent Group. The Directors do not propose a final dividend payment for the year ended 31 December 2022.

E.1.8 Deferred Taxes

Deferred tax assets have been recognised in respect of carried forward tax losses and other tax attributes including timing differences between IFRS (and the basis of UK tax) and Solvency II liabilities. These assets are netted against Deferred tax liabilities when reported on the overall Balance Sheet. The table in D3.2 Deferred tax liabilities provides further information regarding these assets including the basis of recognition and expected future usage.

E.2 Solvency Capital Requirement and Minimum Capital Requirement

E.2.1 Solvency Capital Requirement

This section outlines the full year 2022 Solvency Capital Requirement (SCR) based on the Standard Formula (SF) for AUK Group.

Solvency Capital Requirement

| Amounts in GBP millions | 2022 |
|------------------------------------|---------|
| Eligible own funds to meet the SCR | 2,304.0 |
| SCR* | 1,476.7 |
| Solvency II ratio | 156% |

^{*} SCR for non-SE plc entities is unaudited

SCR based on the Standard Formula

At 31 December 2022, AUK Group's SCR based on the SF was £1,476.7m. The Minimum Capital Requirement based on the SF was £531.4m.

E.2.2 SCR split by risk module

The table below shows the breakdown of the SF SCR components by risk module. The total net SCR after diversification is £1,477m.

Solvency Capital Requirement for AUK Group

| Amounts in GBP Millions | | 2022 |
|---|---|---------|
| C.2 Market risk | Market Risk | 1,180.1 |
| C.3 Credit risk* | Counterparty default risk | 117.0 |
| C.1 Underwriting risk | Life underwriting risk | 1,411.5 |
| | Health underwriting risk | 16.0 |
| | Diversification | (625.8) |
| Basic Solvency Capital Requirement | | 2,098.8 |
| C.5 Operational risk | Operational risk | 46.8 |
| | LAC-TP ** | (292.5) |
| C.6 Other material risk | LAC-DT | (444.8) |
| | Capital requirement for other financial sectors | 68.4 |
| SF SCR *** | | 1,476.7 |

^{*} In this summary presentation, the credit risk values represent counterparty exposure only, with other credit risk relating to financial investments (spread risk, migration risk and default risk) included within Market Risk.

^{**} Loss absorbing capacity of technical provisions (LAC-TP) refers to the management actions available to the With-Profits Sub-Fund (WPSF) to reduce the impact of stressed scenarios. These are a combination of regular management actions such as change of investment strategy and other management actions that may be implemented in more extreme conditions to maintain the solvency of the fund.

^{***} SCR for non-SE plc entities is unaudited

E.2.3 Simplified calculations

AUK Group does not apply simplified calculations for calculating the Standard Formula SCR.

E.2.4 Undertaking- specific parameters (Article 104(7) of Directive 2009/138/EC)

AUK Group does not apply undertaking specific parameters as defined in article 104(7) of the Directive 2009/138/EC for calculating the Standard Formula SCR.

E.2.5 Article 51(2) of Directive 2009/138/EC

In the calculation of its SCR, AUK Group is not required by the supervisory authorities to hold a capital add-on nor to use undertaking specific parameters in the calculation of the Standard Formula components.

E.2.6 Capital Requirement: Minimum Capital Requirement

The Minimum Capital Requirement (MCR) is calculated in accordance with a prescribed formula, which is subject to a defined floor and cap based on the SCR. The MCR of AUK Group for 2022 is £531.4m. The inputs used to calculate the MCR were:

Minimum Capital Requirement (MCR) Inputs

| Amounts in GBP millions | 2022 |
|--|----------|
| Best estimate (net of reinsurance) | |
| With-profits - guaranteed benefits | 2,053.0 |
| With-profits - future discretionary benefits | 587.0 |
| Unit-linked | 67,802.2 |
| Other Life and Health | 335.3 |
| Capital at risk (net of reinsurance) | 5,482.2 |

E.3 Use of the duration-based equity risk sub-module

AUK Group does not make use of the duration-based equity risk sub-module set out in article 304 of Directive 2009/138/EC for the calculation of the Standard Formula SCR.

E.4 Non-compliance with capital requirements

There have not been any instances during 2022 where the estimated AUK Group Solvency II ratio was below the SCR, nor the MCR level. To ensure that AUK Group maintains adequate solvency levels, actual and expected capital positions are monitored against capitalisation zones that are defined in the Aegon UK Capital Management and Dividend Policy. Several activities are performed to monitor and assess the future development of the Group's solvency position, such as the annual MTP process and periodic management reporting. Decisions to return capital to shareholders are based on solvency assessments that consider the impact of the decisions on the current and future projected solvency position.

Any solvency position is subject to risks and AUK Group therefore continuously monitors such risks. These are quantified to determine the impact of such risks on the current and the projected solvency position. The Capital Management and Dividend Policy provides actions that need to be performed as soon as the identified risks could cause the projected Solvency II ratio to fall within a particular capitalisation zone.

E.5 Any other information

All material information regarding the Capital Management of AUK Group is covered earlier in this section.

E.5.1 Loss absorbing capacity of deferred tax (LAC-DT)

The table below sets out the impact of LAC-DT on the SCR and the relevant components regarding justification of recognition. There has been no inclusion of carried back losses in calculating the LAC-DT position.

LAC-DT (Unaudited)

Amounts in GBP million

| LAC-DT reducing SCR | 385.7 |
|---|-------|
| LAC-DT justified by reversion of deferred tax liabilities | 286.9 |
| LAC-DT justified by reference to probable future taxable | 98.8 |

Future taxable profits are projected over a 30-year period in order to assess the recoverability of deferred tax.

The Solvency II "short contract boundary" restriction on existing business is removed and the cash flows arising as a result of the inclusion of additional future premiums included in the projection of future profits. This means that profits from future premiums are allowed for on a basis that the Group believes to be economically realistic.

Profits from future new business sales are included based on the Group's business plan which is based on the Medium-Term Plan projection. Five years of future new business sales are included. Future taxable profits arising from new business sales and contract boundaries are adjusted to reflect the impact of a 1 in 200-year scenario.

Recapitalisation following a shock, if it is required, is assumed to occur linearly over 3-year period to a post shock SCR.

Risk free income on post shock and post recapitalisation Own Funds is included as a future profit.

Risk margin is not used as a source of future taxable profit. We perform a check that the unwind of Risk Margin on existing business is sufficient to cover the expected set up of Risk Margin for new business. If the risk margin in respect of new business is higher, a haircut is applied to the value of new business to ensure there is no excess risk margin included.

F. Governing Body Certification

Solvency & Financial Condition Report
Acknowledgement of content under PRA supervisory statement SS11/16
Aegon UK Group
Financial year ended 31 December 2022

We certify that:

- (a) the Solvency & Financial Condition Report ('SFCR') for Aegon UK Group has been properly prepared in all material respects in accordance with the PRA rules and Solvency II Regulations; and
- (b) we are satisfied that:
 - (i) throughout the financial year in question, Aegon UK Group and its insurance subsidiary Scottish Equitable plc have complied in all material respects with the requirements of the PRA rules and Solvency II Regulations as applicable at the level of the group; and
 - (ii) it is reasonable to believe that, at the date of the publication of the SFCR, Aegon UK Group and its insurance subsidiary Scottish Equitable plc continue so to comply, and will continue so to comply in future.

| M. HOLLIDAY-WILLIAMS, Chief Executive |
|---------------------------------------|
| J. EWING, Director |
| J. LWING, DIRECTOR |

Edinburgh, 11 May 2023

G. Report of the External Independent Auditors to the Directors of Aegon UK plc

Report of the external independent auditors to the Directors of Aegon UK plc ('the Company') pursuant to Rule 4.1 (2) of the External Audit Part of the PRA Rulebook applicable to Solvency II firms Report on the Audit of the relevant elements of the Group Solvency and Financial Condition Report Opinion

Except as stated below, we have audited the following documents prepared by the Company as at 31 December 2022:

- The 'Valuation for solvency purposes' and 'Capital Management' sections of the Group Solvency and Financial Condition Report of the Company as at 31 December 2022, ('the Narrative Disclosures subject to audit'); and
- Group templates S.02.01.02, S.22.01.22, S.23.01.22, S.25.01.22 and S.32.01.22 ('the Templates subject to audit').

The Narrative Disclosures subject to audit and the Templates subject to audit are collectively referred to as the 'relevant elements of the Group Solvency and Financial Condition Report'.

We are not required to audit, nor have we audited, and as a consequence do not express an opinion on the **Other Information** which comprises:

- The 'Summary', 'Business and performance', 'System of governance' and 'Risk profile' elements of the Group Solvency and Financial Condition Report;
- Group templates S.05.01.02;
- The written acknowledgement by management of their responsibilities, including for the
 preparation of the Group Solvency and Financial Condition Report ('the Responsibility
 Statement');
- Information which pertains to an undertaking that is not a Solvency II undertaking and has been prepared in accordance with PRA rules other than those implementing the Solvency II Directive or in accordance with an EU instrument other than the Solvency II regulations ('the sectoral information') as identified in the Appendix to this report.

To the extent the information subject to audit in the relevant elements of the Group Solvency and Financial Condition Report includes amounts that are totals, sub-totals or calculations derived from the Other Information, we have relied without verification on the Other Information.

In our opinion, the information subject to audit in the relevant elements of the Group Solvency and Financial Condition Report of the Company as at 31 December 2022 is prepared, in all material respects, in accordance with the financial reporting provisions of the PRA Rules and Solvency II regulations on which they are based, as modified by relevant supervisory approvals.

Basis for opinion

We conducted our audit in accordance with International Standards on Auditing (UK) (ISAs (UK)) including ISA (UK) 800 and ISA (UK) 805, and applicable law. Our responsibilities under those standards are further described in the *Auditors' Responsibilities for the Audit of the relevant elements of the Group Solvency and Financial Condition Report* section of our report. We are independent of the Company in accordance with the ethical requirements that are relevant to our audit of the Group Solvency and Financial Condition Report in the UK, including the FRC's Ethical Standard as applied to public interest entities, and we have fulfilled our other ethical responsibilities in accordance with these

requirements. We believe that the audit evidence we have obtained is sufficient and appropriate to provide a basis for our opinion.

Conclusions relating to going concern

Our evaluation of the Directors' assessment of the Company's ability to continue to adopt the going concern basis of accounting included:

- Performed a risk assessment to identify factors that could impact the going concern basis of
 accounting, including impact from the post pandemic events such as rising interest rates,
 inflationary pressures on costs and market volatility and the heightened economic uncertainty
 as a result of recent global events;
- Obtained and evaluated the Directors' Going Concern assessment and material assumptions using our knowledge of the Group's business;
- Considered management's assessment of the regulatory Solvency coverage and liquidity position in the forward looking scenarios considered in the preparation of the Directors' Going Concern assessment;
- Reviewed all regulatory correspondence and Risk Committee board minutes to identify any scenarios that could impact management's assessment of going concern, as well as attending all Audit Committee meetings; and
- Considered information obtained during the course of the audit and publicly available market information to identify any evidence that would contradict management's assessment of going concern.

Based on the work we have performed, we have not identified any material uncertainties relating to events or conditions that, individually or collectively, may cast significant doubt on the Company's ability to continue as a going concern for a period of at least twelve months from the date on which the Group Solvency and Financial Condition Report is authorised for issue.

In auditing the Group Solvency and Financial Condition Report, we have concluded that the Directors' use of the going concern basis of accounting in the preparation of the Group Solvency and Financial Condition Report is appropriate.

However, because not all future events or conditions can be predicted, this conclusion is not a guarantee as to the Company's ability to continue as a going concern.

Our responsibilities and the responsibilities of the Directors with respect to going concern are described in the relevant sections of this report.

Emphasis of Matter - Basis of Accounting

We draw attention to the 'Valuation for solvency purposes' and 'Capital Management' sections of the Group Solvency and Financial Condition Report, which describe the basis of accounting. The Group Solvency and Financial Condition Report is prepared in compliance with the financial reporting provisions of the PRA Rules and Solvency II regulations, and therefore in accordance with a special purpose financial reporting framework. The Group Solvency and Financial Condition Report is required to be published, and intended users include but are not limited to the Prudential Regulation Authority. As a result, the Group Solvency and Financial Condition Report may not be suitable for another purpose. Our opinion is not modified in respect of this matter.

Other Information

The Directors are responsible for the Other Information.

Our opinion on the relevant elements of the Group Solvency and Financial Condition Report does not cover the Other Information and we do not express an audit opinion or any form of assurance conclusion thereon.

In connection with our audit of the Group Solvency and Financial Condition Report, our responsibility is to read the Other Information and, in doing so, consider whether the Other Information is materially inconsistent with the relevant elements of the Group Solvency and Financial Condition Report, or our knowledge obtained in the audit, or otherwise appears to be materially misstated. If we identify such material inconsistencies or apparent material misstatements, we are required to determine whether there is a material misstatement in the relevant elements of the Group Solvency and Financial Condition Report or a material misstatement of the Other Information. If, based on the work we have performed, we conclude that there is a material misstatement of this Other Information, we are required to report that fact. We have nothing to report in this regard.

Responsibilities of Directors for the Group Solvency and Financial Condition Report

The Directors are responsible for the preparation of the Group Solvency and Financial Condition Report in accordance with the financial reporting provisions of the PRA rules and Solvency II regulations supplemented by the approvals made by the PRA under section 138A of FSMA, the PRA Rules and Solvency II regulations on which they are based, as detailed below:

- In accordance with regulation 43 of the Solvency II Regulations 2015, the Prudential Regulation Authority ('PRA') has decided to grant the firm approval to apply a volatility adjustment to the relevant risk-free interest rate term structure.
- In accordance with regulation 42 of the Solvency II Regulations 2015, the PRA has decided to grant the firm approval to apply a matching adjustment to the risk-free interest rate term structure.

The Directors are also responsible for such internal control as they determine is necessary to enable the preparation of a Group Solvency and Financial Condition Report that is free from material misstatement, whether due to fraud or error.

Auditors' Responsibilities for the Audit of the relevant elements of the Group Solvency and Financial Condition Report

It is our responsibility to form an independent opinion as to whether the information subject to audit in the relevant elements of the Group Solvency and Financial Condition Report is prepared, in all material respects, in accordance with the financial reporting provisions of the PRA Rules and Solvency II regulations on which they are based.

Our objectives are to obtain reasonable assurance about whether the relevant elements of the Group Solvency and Financial Condition Report are free from material misstatement, whether due to fraud or error, and to issue an auditors' report that includes our opinion. Reasonable assurance is a high level of assurance, but it is not a guarantee that an audit conducted in accordance with ISAs (UK) will always detect a material misstatement when it exists. Misstatements can arise from fraud or error and are considered material if, individually or in the aggregate, they could reasonably be expected to influence the decision making or the judgement of the users taken on the basis of the Group Solvency and Financial Condition Report.

Irregularities, including fraud, are instances of non-compliance with laws and regulations. We design procedures in line with our responsibilities, outlined above, to detect material misstatements in respect of irregularities, including fraud. The extent to which our procedures are capable of detecting irregularities, including fraud, is detailed below.

Based on our understanding of the Company/industry, we identified that the principal risks of non-compliance with laws and regulations related to breaches of UK and European regulatory principles, such as those governed by the PRA and the Financial Conduct Authority (FCA)], and we considered the extent to which non-compliance might have a material effect on the Group Solvency and Financial Condition Report. We also considered those laws and regulations that have a direct impact on the Group Solvency and Financial Condition Report such as PRA Rules and Solvency II regulations. We evaluated management's incentives and opportunities for fraudulent manipulation of the Group Solvency and Financial Condition Report (including the risk of override of controls), and determined that the principal risks were related to posting inappropriate journal entries such as increasing the capital position of the group, and inappropriate management bias in accounting estimates and judgmental areas such as the valuation of technical provisions and the valuation of investments. Audit procedures performed included:

- Discussions with the Board, management, internal audit, senior management involved in the
 risk and compliance function and the company's legal function, including consideration of
 known or suspected instances of non-compliance with laws and regulation and fraud;
- Reviewing relevant meeting minutes including those of the Risk Committee and attending all Audit Committees;
- Assessment of matters reported on the company's whistleblowing helpline register and the results of management's investigation of such matters;
- Reading key correspondence with, reports to and making enquiries of meetings with the Prudential Regulation Authority and the Financial Conduct Authority in relation to compliance with laws and regulations;
- Reviewing data regarding policyholder complaints, the group's register of litigation and claims, internal audit reports, compliance reports in so far as they related to non-compliance with laws and regulations and fraud;
- Identifying and testing journal entries, focusing on those determined by us as displaying higher fraud risk characteristics, such as, but not limited to, unusual account combinations;
- Procedures relating to the valuation of technical provisions and the valuation of investments; and
- Designing audit procedures that incorporated unpredictability around the nature, timing or extent of our testing to material and immaterial balance sheet line items.

There are inherent limitations in the audit procedures described above. We are less likely to become aware of instances of non-compliance with laws and regulations that are not closely related to events and transactions reflected in the Group Solvency and Financial Condition Report. Also, the risk of not detecting a material misstatement due to fraud is higher than the risk of not detecting one resulting from error, as fraud may involve deliberate concealment by, for example, forgery or intentional misrepresentations, or through collusion.

A further description of our responsibilities for the audit is located on the Financial Reporting Council's website at: www.frc.org.uk/auditorsresponsibilities. This description forms part of our auditors' report.

Use of this report

This report, including the opinion, has been prepared for the Board of Directors of the Company in accordance with External Audit rule 2.1 of the Solvency II firms Sector of the PRA Rulebook and for no other purpose. We do not, in providing this report, accept or assume responsibility for any other purpose or to any other party save where expressly agreed by our prior consent in writing.

Report on Other Legal and Regulatory Requirements

Sectoral Information

In our opinion, in accordance with Rule 4.2 of the External Audit Part of the PRA Rulebook, the sectoral information has been properly compiled in accordance with the PRA rules and EU instruments relating to that undertaking from information provided by members of the group and the relevant insurance group undertaking.

Other Information

In accordance with Rule 4.1 (3) of the External Audit Part of the PRA Rulebook for Solvency II firms we are also required to consider whether the Other Information is materially inconsistent with our knowledge obtained in the audit of the Company's statutory financial statements. If, based on the work we have performed, we conclude that there is a material misstatement of this other information, we are required to report that fact. We have nothing to report in this regard.

PricewaterhouseCoopers LLP Chartered Accountants Edinburgh 11 May 2023

Appendix A: Acronyms

| Acronym | Term |
|-----------|--|
| AC | AUK Group Audit Committee |
| AFS | Available For Sale |
| AGGRF | Aegon Group Global Remuneration Framework |
| AUK Board | Aegon UK plc Board |
| AUKG | Aegon UK plc Group |
| BEL | Best Estimate Liability |
| BLAGAB | Basic Life Assurance and General Annuity Business |
| CEO | Chief Executive Officer |
| CFO | Chief Financial Officer |
| CoC | Cost of Capital |
| CRO | Chief Risk Officer |
| DAC | Deferred Acquisition Costs |
| DNB | De Nederlandsche Bank |
| DS | Digital Solutions |
| DTA | Deferred Tax Asset |
| DTL | Deferred Tax Asset Deferred Tax Liability |
| DWP | · |
| EB | Department of Work and Pensions |
| | Existing Business |
| EBR | Equity Backing Ratio |
| EC | AUKG Executive Committee |
| EFLS | External Fund Links |
| EIOPA | European Insurance and Occupational Pensions Authority |
| EPIFP | Expected profit included in future premiums |
| ERM | Enterprise Risk Management |
| FCA | Financial Conduct Authority |
| FSB | Financial Stability Board |
| FVTPL | Fair Value through Profit or Loss |
| G-SII | Global Systemically Important Insurer |
| GAO | Guaranteed Annuity Option |
| HRG | Homogeneous Risk Group |
| HTM | Held To Maturity |
| IAIS | International Association of Insurance Supervisors |
| IAS | International Accounting Standard |
| IFRS | International Financial Reporting Standards |
| L&G | Legal & General |
| LAC-DT | Loss Absorbing Capacity of Deferred Taxes |
| MA | Matching Adjustment |
| MCR | Minimum Capital Requirement |
| MTP | Medium-Term Plan |
| NGWP | New Generation With-Profits |
| NPSF | Non-Profit Sub-Fund |
| NRD | Normal Retirement Date |
| OCS | Own Credit Spread |
| OF | Own Funds |
| ORSA | Own Risk and Solvency Assessment |

| Acronym | Term |
|-----------|--|
| PIM | Partial Internal Model |
| PPFM | Principles and Practices of Financial Management |
| PMA | Preferred Management Action |
| PRA | Prudential Regulation Authority |
| PUP | Paid-up Policy |
| QRT | Quantitative Reporting Template |
| REMCO | AUKG Remuneration Committee |
| RFFR | Ring-Fenced Fund Restriction |
| RM | Risk Margin |
| RSR | Regular Supervisory Report |
| SII | Solvency II |
| SCR | Solvency Capital Requirement |
| AUK Group | Aegon UK Group |
| SEPT | Scottish Equitable Policyholders' Trust Ltd |
| SF | Standard Formula |
| SFCR | Solvency and Financial Condition Report |
| SMCR | Senior Manager and Certification Regime |
| SOx | Sarbanes-Oxley |
| TP | Technical Provisions |
| TWP | Traditional With-Profits |
| UL | Unit-Linked |
| UWP | Unitised With-Profits |
| VA | Volatility Adjustment |
| VOBA | Value of Business Acquired |
| WPF | With-Profits Forum |
| WPSF | With-Profits Sub-Fund |

Appendix B: Glossary

| Term | Description |
|--|--|
| Aegon N.V. | The parent entity of the global Aegon Group |
| Available For Sale | A categorisation of financial instruments under IAS 39 |
| Best Estimate Liability | The expected or mean value (probability weighted average) of the present value of future cash flows for current obligations, projected over the contract's run-off period, taking into account all up-to-date financial market and actuarial information. |
| Chief Executive Officer | The CEO of AUK Group is Mike Holliday-Williams |
| Chief Financial Officer | The CFO of AUK Group is Jim Ewing |
| Cost of Capital | The opportunity cost of funds used to finance a business. It is the rate of return that could have been earned by putting the same money into a different investment with equal risk. |
| Chief Risk Officer | The CRO of AUK Group is Alison Morris |
| De Nederlandsche Bank | The Dutch National Bank, and the authority responsible for Solvency II group supervision of the Aegon N.V. Group |
| Deferred Tax Asset | A deferred tax asset is recognised for deductible temporary differences, unused tax losses and unused tax credits to the extent that it is probable that taxable profit will be available against which the deductible temporary differences can be utilised |
| Deferred Tax Liability | A deferred tax liability is recognised for income taxes payable in future periods in respect of taxable temporary differences |
| Economic Balance Sheet | The Solvency II balance sheet |
| Enterprise Risk Management | The AUKG risk management framework |
| European Insurance and Occupational Pensions Authority | EIOPA is a financial regulatory institution of the European Union |
| Fair Value through Profit or Loss | A categorisation of financial instruments under IAS 39 |
| Financial Conduct Authority | The FCA is a financial regulatory body in the UK |
| Held To Maturity | A categorisation of financial instruments under IAS 39 |
| Homogeneous Risk Groups | The segmentation of insurance and reinsurance obligations, according to the nature of the risks underlying the obligations, as required under Solvency II when calculating technical provisions. |
| International Accounting Standard | The standards that apply under IFRS |
| Loss Absorbing Capacity of Deferred Tax | Maximum amount of tax relief that can be expected on additional capital following a stress |
| Medium-Term Plan | MTP is also used to refer to the annual budgeting and medium-term planning process, as well as the plan itself. |
| New Generation With- Profits | With NGWP investments, there is no concept of guaranteed benefits (as with TWP and UWP), with benefits being determined by reference to a smoothed unit price that normally changes daily. |
| Non-Profit Sub-Fund | The shareholder-owned funds of AUK Group |
| Own Credit Spread | The difference in yield between a bond held and a sovereign bond of equivalent duration in the country of issue. |

| Term | Description |
|--|--|
| Own Funds | Own Funds is SII terminology for available capital and is the equivalent to Shareholder Equity under IFRS. At its simplest it is calculated as assets less liabilities (or excess of assets over liabilities). There is a restriction (RFFR) over the Own Funds for AUK Group which arises because the Own Funds of the WPSF are ring-fenced. |
| Operational Risk | Operational Risk is assessed using results from scenario analysis workshops and stochastic modelling |
| Own Risk and Solvency Assessment | The ORSA is a Solvency II (Pillar 2) requirement. An ORSA Report must be produced at least annually. |
| Paid-up Policy | Policy for which regular premiums have ceased. |
| Partial Internal Model | An internal model under which some risks are valued using the standard formula approach. |
| Principles and Practices of Financial Management | Directive 147.A.i (LT) issued by the Financial Services Board requires insurers to define, and make publicly available, the Principles and Practices of Financial Management (PPFM) that are applied in the management of their discretionary participation funds (for AUK Group, this relates to the WPSF) |
| Prudential Regulation Authority | The PRA is the relevant competent authority for regulation of Solvency II in the UK |
| Regular Supervisory Report | The RSR is a Solvency II (Pillar 3) requirement. A full RSR must be submitted to the PRA at least every three years, with a summary report annually. It contains both qualitative and quantitative information. The RSR is a private report and is not disclosed publicly. |
| Ring-Fenced Fund Restriction | Net assets (or OF) of the WPSF are owned by the with-profits shareholders. These assets are ring-fenced and cannot normally be used to cover the liabilities or capital requirements of AUK Group shareholders. A restriction is therefore applied to the availability of the Own Funds of AUK Group to ensure that net assets of the WPSF do not contribute to the solvency assessment of AUK Group as a whole. |
| Risk Margin | RMs relate to the uncertainty around the best estimate assumptions for non-hedgeable risks. RMs are derived by calculating the cost of holding SCR in future for the non-hedgeable risks. |
| Sarbanes-Oxley | The Sarbanes–Oxley Act of 2002 (Pub.L. 107–204, 116 Stat. 745, enacted July 30, 2002). An Act to protect investors by improving the accuracy and reliability of corporate disclosures, also known as the "Public Group Accounting Reform and Investor Protection Act" |
| Solvency II | The Solvency II Directive (2009/138/EC) is a Directive in European Union law that codifies and harmonises the EU insurance regulation. |
| Solvency II Ratio | The Solvency II ratio is a measure of a Group's solvency, calculated as OF divided by SCR. |
| Solvency and Financial Condition Report | The SFCR is a Solvency II (Pillar 3) requirement. An SFCR must be produced at least annually. It contains both qualitative and quantitative information. It must be disclosed publicly, as well as submitted to the PRA. |
| Solvency Capital Requirement | In Solvency II, this represents the level of economic capital required, covering all material risks, which will cover the risk of 'ruin' occurring on a one in 200-year basis |
| Staff Pension Scheme | The Aegon UK defined benefit staff pension scheme. |

| Term | Description |
|--------------------------|---|
| | The 'deficit' is the level of shortfall of assets versus liabilities at the valuation date |
| Traditional With-Profits | Investments which offer a level of guaranteed benefit in return for the payment of a premium or a series of premiums |
| Unitised With-Profits | Investments which offer a level of guaranteed benefit linked to the payment of each individual premium, expressed in terms of a unit value. |
| Value at Risk | Value at risk in times of stress |
| With-Profits Sub-Fund | A ring-fenced fund, wholly owned by the with-profits policyholders of AUK Group |

Appendix C: Quantitative Reporting Templates

In line with Solvency II requirements, quantitative reporting templates (or forms) are included to support the AUK Group SFCR.

General information

Participating undertaking name
Group identification code
Type of code of group
Country of the group supervisor
Language of reporting
Reporting reference date
Currency used for reporting
Accounting standards
Method of Calculation of the group SCR
Method of group solvency calculation
Matching adjustment
Volatility adjustment
Transitional measure on the risk-free interest rate
Transitional measure on technical provisions

| Aegon UK Plc |
|---|
| 213800HW5JU8BA4IMC33 |
| LEI |
| GB |
| en |
| 31 December 2022 |
| GBP |
| IFRS |
| Standard formula |
| Method 1 is used exclusively |
| Use of matching adjustment |
| Use of volatility adjustment |
| No use of transitional measure on the risk-free interest rate |
| No use of transitional measure on technical provisions |
| |

List of reported templates

5.02.01.02 - Balance sheet

5.05.01.02 - Premiums, claims and expenses by line of business

S.05.02.01 - Premiums, claims and expenses by country

S.22.01.22 - Impact of long term guarantees measures and transitionals

5.23.01.22 - Own Funds

5.25.01.22 - Solvency Capital Requirement - for groups on Standard Formula

S.32.01.22 - Undertakings in the scope of the group

S.02.01.02

Balance sheet

| Name | | | value |
|--|-------|--|------------|
| R0040 Deferred tax assets 77,319 R0050 Pension benefit surplus 77,319 R0070 Investments (other than assets held for index-linked and unit-linked contracts) 4,044,591 R0080 Property (other than for own use) 106,914 R0090 Holdings in related undertakings, including participations 1,098,274 R0100 Equities 889,322 R0110 Equities - listed 889,322 R0110 Equities - unlisted 889,322 R0110 Government Bonds 794,693 R0130 Bonds 1,659,604 R0140 Government Bonds 794,693 R0150 Corporate Bonds 708,566 R0160 Structured notes 0 R0160 Collateralised securities 156,345 R0180 Collective Investments Undertakings 14,799 R0200 Deposits other than cash equivalents 242,762 R0210 Other investments 242,762 R0210 Other investments 70,051,132 R0211 Other investment | | Assets | C0010 |
| R0050 Pension benefit surplus 77,319 R0060 Property, plant & equipment held for own use 70,950 R0070 Investments (other than assets held for index-linked and unit-linked contracts) 4,044,591 R0080 Property (other than for own use) 106,914 R0100 Equities 889,322 R0110 Equities - listed 889,322 R0120 Equities - unlisted 889,322 R0130 Bonds 1,659,604 R0140 Government Bonds 794,693 R0140 Government Bonds 708,566 R0160 Structured notes 0 R0170 Collateralised securities 0 R0170 Collateralised securities 14,799 R0180 Collective Investments Undertakings 14,799 R0180 Collective Investments Undertakings 14,799 R0210 Deposits other than cash equivalents 242,762 R0210 Deposits other than cash equivalents 70,051,132 R0210 Assets held for index-linked and unit-linked contracts 70,051,132 | R0030 | Intangible assets | |
| R0060 Property, plant fit equipment held for own use 70,950 R0070 Investments (other than assets held for index-linked and unit-linked contracts) 4,044,591 R0080 Property (other than for own use) 106,914 R0090 Holdings in related undertakings, including participations 1,098,274 R0110 Equities - listed 889,322 R0110 Equities - unlisted 889,322 R0120 Equities - unlisted 1,659,604 R0130 Bonds 1,659,604 R0140 Government Bonds 708,566 R0150 Corporate Bonds 708,566 R0160 Structured notes 0 R0170 Collateralised securities 156,345 R0180 Collective Investments Undertakings 114,799 R0180 Derivatives 32,916 R0200 Deposits other than cash equivalents 242,762 R0210 Other investments 0 R0210 Other investments 0 R0220 Asest sheld for index-linked and unit-linked contracts 70,051,132 < | R0040 | Deferred tax assets | |
| Investments (other than assets held for index-linked and unit-linked contracts) | R0050 | Pension benefit surplus | 77,319 |
| R0080 Property (other than for own use) 106,914 R0090 Holdings in related undertakings, including participations 1,098,274 R0100 Equities 889,322 R0110 Equities - unlisted 889,322 R0120 Equities - unlisted | R0060 | Property, plant & equipment held for own use | 70,950 |
| R0090 Holdings in related undertakings, including participations 1,098,274 R0100 Equities 889,322 R0110 Equities - listed 889,322 R0120 Equities - unlisted 889,322 R0130 Bonds 1,659,604 R0140 Government Bonds 794,693 R0150 Corporate Bonds 708,566 R0160 Structured notes 0 R0170 Collacteralised securities 156,345 R0180 Collective Investments Undertakings 14,799 R0200 Deposits other than cash equivalents 242,762 R0210 Other investments 32,916 R0210 Other investments 32,916 R0210 Other investments 32,016 R0210 Other investments 32,016 R0210 Other investments 32,016 R0210 Other investments 32,016 R0221 Other investments 30 R0222 Assets held for index-linked and unit-linked contracts 30 R02 | R0070 | Investments (other than assets held for index-linked and unit-linked contracts) | 4,044,591 |
| R0100 Equities 889,322 R0110 Equities - Insted 889,322 R0120 Equities - Unitied 1,659,604 R0130 Bonds 1,659,604 R0140 Government Bonds 794,693 R0150 Corporate Bonds 708,566 R0160 Structured notes 0 R0170 Collateralised securities 15,6,345 R0180 Collective Investments Undertakings 14,799 R0190 Derivatives 32,916 R0200 Deposits other than cash equivalents 242,762 R0210 Other investments 0 R0220 Assets held for index-linked and unit-linked contracts 70,051,132 R0220 Loans and mortgages 0 R0220 Loans and mortgages to individuals 0 R0250 Loans and mortgages to individual | R0080 | Property (other than for own use) | 106,914 |
| R0110 Equities - listed 889,322 R0120 Equities - unlisted | R0090 | Holdings in related undertakings, including participations | 1,098,274 |
| R0120 Equities - unlisted R0130 Bonds 1,659,604 R0140 Government Bonds 794,693 R0150 Corporate Bonds 708,566 R0160 Structured notes 0 R0170 Collactive Investments Undertakings 14,799 R0180 Collective Investments Undertakings 32,916 R0200 Deposits other than cash equivalents 242,762 R0210 Other investments 0 R0220 Assets held for index-linked and unit-linked contracts 70,051,132 R0230 Loans and mortgages 0 R0240 Loans and mortgages to individuals 0 R0250 Loans and mortgages to individuals 0 R0260 Other loans and mortgages 0 R0270 Reinsurance recoverables from: 6,409,870 R0280 Non-life excluding health 0 R0280 Non-life excluding health 0 R0310 Life and health similar to in-life 0 R0320 Health similar to life, excluding index-linked and unit-linked | R0100 | Equities | 889,322 |
| R0130 Bonds 1,659,604 R0140 Government Bonds 794,693 R0150 Corporate Bonds 708,566 R0160 Structured notes 0 R0170 Collateralised securities 156,345 R0180 Collective Investments Undertakings 14,799 R0190 Derivatives 32,916 R0200 Deposits other than cash equivalents 242,762 R0210 Other investments 0 R0210 Other investments 0 R0220 Assets held for index-linked and unit-linked contracts 70,051,132 R0230 Loans and mortgages 0 R0240 Loans and mortgages to individuals 0 R0250 Loans and mortgages to individuals 0 R0260 Other loans and mortgages to individuals 0 R0270 Roissurance recoverables from: 6,409,870 R0280 Non-life excluding health 0 R0290 Non-life excluding health similar to non-life 0 R0310 Life and health similar to life, excluding in | R0110 | Equities - listed | 889,322 |
| R0140 Government Bonds 794,693 R0150 Corporate Bonds 708,566 R0160 Structured notes 0 R0170 Collateralised securities 155,345 R0180 Collective Investments Undertakings 14,799 R0190 Derivatives 32,916 R0200 Deposits other than cash equivalents 242,762 R0210 Other investments 0 R02210 Other investments 0 R02220 Assests held for index-linked and unit-linked contracts 70,051,132 R0230 Loans and mortgages 0 R0240 Loans and mortgages 0 R0250 Other loans and mortgages 0 R0260 Other loans and mortgages 0 R0270 Reinsurance recoverables from: 6,409,870 R0280 Non-life excluding health 0 R0290 Non-life excluding health 0 R0310 Life and health similar to non-life 0 R0310 Life excluding health and index-linked and unit-linked 132,970 | R0120 | Equities - unlisted | |
| R0150Corporate Bonds708,566R0160Structured notes0R0170Collateralised securities156,345R0180Collective Investments Undertakings14,799R0190Derivatives32,916R0200Deposits other than cash equivalents242,762R0210Other investments0R0220Assets held for index-tinked and unit-linked contracts70,051,132R0230Loans and mortgages0R0240Loans and mortgages to individuals0R0250Loans and mortgages to individuals0R0260Other loans and mortgages6,409,870R0270Reinsurance recoverables from:6,409,870R0280Non-life and health similar to non-life0R0300Health similar to non-life0R0310Life and health similar to life, excluding index-linked and unit-linked140,369R0320Health similar to life, excluding index-linked and unit-linked132,970R0330Life excluding health and index-linked and unit-linked132,970R0340Life index-linked and unit-linked6,269,502R0350Deposits to cedants0R0350Deposits to cedants0R0360Insurance and intermediaries receivables38,888R0370Reinsurance raceivables38,888R0370Reinsurance receivables47,049R0380Receivables (trade, not insurance)1,018,420Own shares (held directly)0R0400Amounts due in r | R0130 | Bonds | 1,659,604 |
| R0160 Structured notes 0 R0170 Collateralised securities 156,345 R0180 Collective Investments Undertakings 14,799 R0190 Derivatives 32,916 R0200 Deposits other than cash equivalents 242,762 R0210 Other investments 0 R0220 Assets held for index-linked and unit-linked contracts 70,051,132 R0230 Loans and mortgages 0 R0240 Loans on policies 0 R0250 Loans and mortgages to individuals 0 R0260 Other loans and mortgages 0 R0270 Reinsurance recoverables from: 6,409,870 R0280 Non-life and health similar to non-life 0 R0280 Non-life excluding health 1 R0310 Life and health similar to life, excluding index-linked and unit-linked 140,369 R0320 Health similar to life 7,399 R0330 Life excluding health and index-linked and unit-linked 132,970 R0330 Life excluding health and index-linked and unit-linked 6,269,502 R0350 Deposits to cedants <t< td=""><td>R0140</td><td>Government Bonds</td><td>794,693</td></t<> | R0140 | Government Bonds | 794,693 |
| R0170 Collateralised securities 156,345 R0180 Collective Investments Undertakings 14,799 R0190 Derivatives 32,916 R0200 Deposits other than cash equivalents 242,762 R0210 Other investments Collective Investments R0210 Other investments R0210 Other investments 70,051,132 R0220 Loans and mortgages 70,051,132 R0230 Loans and mortgages 70,051,132 R0240 Loans on policies 70 R0250 Loans and mortgages to individuals 70 R0260 Other loans and mortgages 70 R0270 Reinsurance recoverables from: 6,409,870 R0280 Non-life excluding health similar to non-life 70 R0290 Non-life excluding health 70 R0300 Health similar to life, excluding index-linked and unit-linked 140,369 R0310 Life and health similar to life, excluding index-linked and unit-linked 132,970 R0330 Life index-linked and unit-linked 132,970 R0330 Life index-linked and unit-linked 6,269,502 R0350 Deposits to cedants 70 R0360 Insurance and intermediaries receivables 70 R0370 Reinsurance receivables 71 R0380 Receivables (trade, not insurance) 1,018,420 R0390 Own shares (held directly) R0400 Amounts due in respect of own fund items or initial fund called up but not yet paid in 7 R0410 Cash and cash equivalents 53,619 R0420 Any other assets, not elsewhere shown 1,137 | R0150 | Corporate Bonds | 708,566 |
| R0180 Collective Investments Undertakings R0190 Derivatives R0200 Deposits other than cash equivalents R0210 Other investments R0210 Other investments R0220 Assets held for index-linked and unit-linked contracts R0230 Loans and mortgages R0240 Loans and mortgages R0240 Loans and mortgages R0240 Loans and mortgages to individuals R0260 Other loans and mortgages R0270 Reinsurance recoverables from: R0280 Non-life and health similar to non-life R0290 Non-life excluding health R0300 Health similar to life, excluding index-linked and unit-linked R0310 Life excluding health similar to life R0310 Life excluding health and index-linked and unit-linked R0310 Receivables R0310 Life excluding health and index-linked and unit-linked R0310 R031 | R0160 | Structured notes | 0 |
| R0190Derivatives32,916R0200Deposits other than cash equivalents242,762R0210Other investments0R0220Assets held for index-linked and unit-linked contracts70,051,132R0230Loans and mortgages0R0240Loans on policies0R0250Loans and mortgages to individuals | R0170 | Collateralised securities | 156,345 |
| R0200 Deposits other than cash equivalents R0210 Other investments R0220 Assets held for index-linked and unit-linked contracts R0230 Loans and mortgages R0240 Loans on policies R0250 Loans and mortgages to individuals R0260 Other loans and mortgages R0270 Reinsurance recoverables from: R0280 Non-life and health similar to non-life R0290 Non-life excluding health R0300 Health similar to non-life R0310 Life and health similar to life, excluding index-linked and unit-linked R0310 Life excluding health and index-linked and unit-linked R0310 Life excluding health and index-linked and unit-linked R0310 Life index-linked and unit-linked | R0180 | Collective Investments Undertakings | 14,799 |
| R0210 Other investments 0 R0220 Assets held for index-linked and unit-linked contracts 70,051,132 R0230 Loans and mortgages 0 R0240 Loans on policies 0 R0250 Loans and mortgages 0 R0260 Other loans and mortgages 0 R0270 Reinsurance recoverables from: 6,409,870 R0280 Non-life and health similar to non-life 0 R0290 Non-life excluding health 1 R0300 Health similar to non-life 1 R0310 Life and health similar to life, excluding index-linked and unit-linked 140,369 R0320 Health similar to life 7,399 R0330 Life excluding health and index-linked and unit-linked 132,970 R0340 Life index-linked and unit-linked 6,269,502 R0350 Deposits to cedants 0 R0360 Insurance and intermediaries receivables 38,888 R0370 Reinsurance receivables 47,049 R0380 Receivables (trade, not insurance) 1,018,420 R0390 Own shares (held directly) R0400 Amounts due in respect of own fund items or initial fund called up but not yet paid in 0 R0410 Cash and cash equivalents 53,619 R0420 Any other assets, not elsewhere shown 1,137 | R0190 | Derivatives | 32,916 |
| R0220 Assets held for index-linked and unit-linked contracts R0230 Loans and mortgages R0240 Loans on policies R0260 Other loans and mortgages R0270 Reinsurance recoverables from: R0280 Non-life and health similar to non-life R0390 Non-life excluding health R0310 Life and health similar to life, excluding index-linked and unit-linked R0310 Life and health similar to life, excluding index-linked and unit-linked R0310 Life excluding health and index-linked and unit-linked R0310 Life index-linked and unit-linked R0310 Deposits to cedants R0360 Insurance and intermediaries receivables R0370 Reinsurance receivables R0370 Reinsurance receivables R0380 Receivables (trade, not insurance) R0380 Receivables (trade, not insurance) R0390 Own shares (held directly) R0400 Amounts due in respect of own fund items or initial fund called up but not yet paid in R0410 Cash and cash equivalents S3,619 R0420 Any other assets, not elsewhere shown R1,137 | R0200 | Deposits other than cash equivalents | 242,762 |
| R0230 Loans and mortgages 0 R0240 Loans on policies 0 R0250 Loans and mortgages to individuals R0260 Other loans and mortgages R0270 Reinsurance recoverables from: 6,409,870 R0280 Non-life and health similar to non-life 0 R0290 Non-life excluding health R0300 Health similar to non-life R0310 Life and health similar to life, excluding index-linked and unit-linked 140,369 R0320 Health similar to life 7,399 R0330 Life excluding health and index-linked and unit-linked 132,970 R0340 Life index-linked and unit-linked 6,269,502 R0350 Deposits to cedants 0 R0360 Insurance and intermediaries receivables 38,888 R0370 Reinsurance receivables 47,049 R0380 Receivables (trade, not insurance) 1,018,420 R0390 Own shares (held directly) R0400 Amounts due in respect of own fund items or initial fund called up but not yet paid in 0 R0410 Cash and cash equivalents 53,619 R0420 Any other assets, not elsewhere shown 1,137 | R0210 | Other investments | 0 |
| R0240 Loans on policies 0 R0250 Loans and mortgages to individuals R0260 Other loans and mortgages R0270 Reinsurance recoverables from: 6,409,870 R0280 Non-life and health similar to non-life 0 R0290 Non-life excluding health R0300 Health similar to non-life R0310 Life and health similar to life, excluding index-linked and unit-linked 140,369 R0320 Health similar to life 7,399 R0330 Life excluding health and index-linked and unit-linked 132,970 R0340 Life index-linked and unit-linked 6,269,502 R0350 Deposits to cedants 0 R0360 Insurance and intermediaries receivables 38,888 R0370 Reinsurance receivables 47,049 R0380 Receivables (trade, not insurance) 1,018,420 R0390 Own shares (held directly) R0400 Amounts due in respect of own fund items or initial fund called up but not yet paid in 0 R0410 Cash and cash equivalents 53,619 R0420 Any other assets, not elsewhere shown 1,137 | R0220 | Assets held for index-linked and unit-linked contracts | 70,051,132 |
| R0250 Loans and mortgages to individuals R0260 Other loans and mortgages R0270 Reinsurance recoverables from: 6,409,870 R0280 Non-life and health similar to non-life R0300 Health similar to non-life R0310 Life and health similar to life, excluding index-linked and unit-linked 140,369 R0320 Health similar to life R0330 Life excluding health and index-linked and unit-linked 132,970 R0340 Life index-linked and unit-linked 6,269,502 R0350 Deposits to cedants 0 6,269,502 R0360 Insurance and intermediaries receivables 38,888 R0370 Reinsurance receivables 47,049 R0380 Receivables (trade, not insurance) 1,018,420 R0390 Own shares (held directly) R0400 Amounts due in respect of own fund items or initial fund called up but not yet paid in 0 R0410 Cash and cash equivalents 53,619 R0420 Any other assets, not elsewhere shown 1,137 | R0230 | Loans and mortgages | 0 |
| R0260 Other loans and mortgages R0270 Reinsurance recoverables from: 6,409,870 R0280 Non-life and health similar to non-life 0 R0290 Non-life excluding health R0300 Health similar to non-life R0310 Life and health similar to life, excluding index-linked and unit-linked 140,369 R0320 Health similar to life R0330 Life excluding health and index-linked and unit-linked 132,970 R0340 Life index-linked and unit-linked 6,269,502 R0350 Deposits to cedants 0 R0360 Insurance and intermediaries receivables 38,888 R0370 Reinsurance receivables 47,049 R0380 Receivables (trade, not insurance) 1,018,420 R0390 Own shares (held directly) R0400 Amounts due in respect of own fund items or initial fund called up but not yet paid in 0 R0410 Cash and cash equivalents 53,619 R0420 Any other assets, not elsewhere shown 1,137 | R0240 | Loans on policies | 0 |
| R0270 Reinsurance recoverables from: R0280 Non-life and health similar to non-life R0290 Non-life excluding health R0300 Health similar to non-life R0310 Life and health similar to life, excluding index-linked and unit-linked R0320 Health similar to life R0330 Life excluding health and index-linked and unit-linked R0340 Life index-linked and unit-linked R0340 Life index-linked and unit-linked R0350 Deposits to cedants R0360 Insurance and intermediaries receivables R0370 Reinsurance receivables R0380 Receivables (trade, not insurance) R0390 Own shares (held directly) R0400 Amounts due in respect of own fund items or initial fund called up but not yet paid in R0410 Cash and cash equivalents S3,619 R0420 Any other assets, not elsewhere shown S6,409,870 R0400 Amounts due in respect of own fund items or initial fund called up but not yet paid in | R0250 | Loans and mortgages to individuals | |
| R0280Non-life and health similar to non-life0R0290Non-life excluding healthR0300Health similar to non-lifeR0310Life and health similar to life, excluding index-linked and unit-linked140,369R0320Health similar to life7,399R0330Life excluding health and index-linked and unit-linked132,970R0340Life index-linked and unit-linked6,269,502R0350Deposits to cedants0R0360Insurance and intermediaries receivables38,888R0370Reinsurance receivables47,049R0380Receivables (trade, not insurance)1,018,420R0390Own shares (held directly)R0400Amounts due in respect of own fund items or initial fund called up but not yet paid in0R0410Cash and cash equivalents53,619R0420Any other assets, not elsewhere shown1,137 | R0260 | Other loans and mortgages | |
| R0290 Non-life excluding health R0300 Health similar to non-life R0310 Life and health similar to life, excluding index-linked and unit-linked 140,369 R0320 Health similar to life 7,399 R0330 Life excluding health and index-linked and unit-linked 132,970 R0340 Life index-linked and unit-linked 6,269,502 R0350 Deposits to cedants 0 R0360 Insurance and intermediaries receivables 38,888 R0370 Reinsurance receivables 47,049 R0380 Receivables (trade, not insurance) 1,018,420 R0390 Own shares (held directly) R0400 Amounts due in respect of own fund items or initial fund called up but not yet paid in 0 R0410 Cash and cash equivalents 53,619 R0420 Any other assets, not elsewhere shown 1,137 | R0270 | Reinsurance recoverables from: | 6,409,870 |
| R0300 Health similar to non-life R0310 Life and health similar to life, excluding index-linked and unit-linked R0320 Health similar to life R0330 Life excluding health and index-linked and unit-linked R0340 Life index-linked and unit-linked R0350 Deposits to cedants R0360 Insurance and intermediaries receivables R0370 Reinsurance receivables R0370 Receivables (trade, not insurance) R0380 Receivables (trade, not insurance) R0390 Own shares (held directly) R0400 Amounts due in respect of own fund items or initial fund called up but not yet paid in R0410 Cash and cash equivalents R0420 Any other assets, not elsewhere shown R1,137 | R0280 | Non-life and health similar to non-life | 0 |
| R0310 Life and health similar to life, excluding index-linked and unit-linked R0320 Health similar to life R0330 Life excluding health and index-linked and unit-linked R0340 Life index-linked and unit-linked R0350 Deposits to cedants R0360 Insurance and intermediaries receivables R0370 Reinsurance receivables R0380 Receivables (trade, not insurance) R0390 Own shares (held directly) R0400 Amounts due in respect of own fund items or initial fund called up but not yet paid in R0410 Cash and cash equivalents R0420 Any other assets, not elsewhere shown 140,369 132,970 132, | R0290 | Non-life excluding health | |
| R0320 Health similar to life 7,399 R0330 Life excluding health and index-linked and unit-linked 132,970 R0340 Life index-linked and unit-linked 6,269,502 R0350 Deposits to cedants 0 R0360 Insurance and intermediaries receivables 38,888 R0370 Reinsurance receivables 47,049 R0380 Receivables (trade, not insurance) 1,018,420 R0390 Own shares (held directly) R0400 Amounts due in respect of own fund items or initial fund called up but not yet paid in 0 R0410 Cash and cash equivalents 53,619 R0420 Any other assets, not elsewhere shown 1,137 | R0300 | Health similar to non-life | |
| R0330 Life excluding health and index-linked and unit-linked R0340 Life index-linked and unit-linked R0350 Deposits to cedants R0360 Insurance and intermediaries receivables R0370 Reinsurance receivables R0380 Receivables (trade, not insurance) R0390 Own shares (held directly) R0400 Amounts due in respect of own fund items or initial fund called up but not yet paid in R0410 Cash and cash equivalents R0420 Any other assets, not elsewhere shown 132,970 6,269,502 8,888 8,888 8,888 8,9370 Reinsurance receivables 47,049 1,018,420 1,018,420 1,018,420 1,018,420 1,018,420 1,018,420 1,137 | R0310 | Life and health similar to life, excluding index-linked and unit-linked | 140,369 |
| R0340 Life index-linked and unit-linked 6,269,502 R0350 Deposits to cedants 0 R0360 Insurance and intermediaries receivables 38,888 R0370 Reinsurance receivables 47,049 R0380 Receivables (trade, not insurance) 1,018,420 R0390 Own shares (held directly) R0400 Amounts due in respect of own fund items or initial fund called up but not yet paid in 0 R0410 Cash and cash equivalents 53,619 R0420 Any other assets, not elsewhere shown 1,137 | R0320 | Health similar to life | 7,399 |
| R0350 Deposits to cedants R0360 Insurance and intermediaries receivables R0370 Reinsurance receivables R0380 Receivables (trade, not insurance) R0390 Own shares (held directly) R0400 Amounts due in respect of own fund items or initial fund called up but not yet paid in R0410 Cash and cash equivalents R0420 Any other assets, not elsewhere shown 0 0 1,137 | R0330 | Life excluding health and index-linked and unit-linked | 132,970 |
| R0360 Insurance and intermediaries receivables R0370 Reinsurance receivables R0380 Receivables (trade, not insurance) R0390 Own shares (held directly) R0400 Amounts due in respect of own fund items or initial fund called up but not yet paid in R0410 Cash and cash equivalents R0420 Any other assets, not elsewhere shown 38,888 47,049 1,018,420 53,619 1,137 | R0340 | Life index-linked and unit-linked | 6,269,502 |
| R0370Reinsurance receivables47,049R0380Receivables (trade, not insurance)1,018,420R0390Own shares (held directly)0R0400Amounts due in respect of own fund items or initial fund called up but not yet paid in0R0410Cash and cash equivalents53,619R0420Any other assets, not elsewhere shown1,137 | R0350 | Deposits to cedants | 0 |
| R0380 Receivables (trade, not insurance) R0390 Own shares (held directly) R0400 Amounts due in respect of own fund items or initial fund called up but not yet paid in R0410 Cash and cash equivalents R0420 Any other assets, not elsewhere shown 1,018,420 53,619 1,137 | R0360 | Insurance and intermediaries receivables | 38,888 |
| R0390 Own shares (held directly) R0400 Amounts due in respect of own fund items or initial fund called up but not yet paid in R0410 Cash and cash equivalents R0420 Any other assets, not elsewhere shown 1,137 | R0370 | Reinsurance receivables | 47,049 |
| R0400 Amounts due in respect of own fund items or initial fund called up but not yet paid in R0410 Cash and cash equivalents R0420 Any other assets, not elsewhere shown 1,137 | R0380 | Receivables (trade, not insurance) | 1,018,420 |
| R0410 Cash and cash equivalents 53,619 R0420 Any other assets, not elsewhere shown 1,137 | R0390 | Own shares (held directly) | |
| R0420 Any other assets, not elsewhere shown 1,137 | R0400 | Amounts due in respect of own fund items or initial fund called up but not yet paid in | 0 |
| | R0410 | Cash and cash equivalents | 53,619 |
| R0500 Total assets 81,812,975 | R0420 | Any other assets, not elsewhere shown | 1,137 |
| | R0500 | Total assets | 81,812,975 |

Solvency II

S.02.01.02

Balance sheet

| | | Solvency II value |
|-------|---|----------------------|
| | Liabilities | C0010 |
| R0510 | Technical provisions - non-life | 0 |
| R0520 | Technical provisions - non-life (excluding health) | 0 |
| R0530 | TP calculated as a whole | |
| R0540 | Best Estimate | |
| R0550 | Risk margin | |
| R0560 | Technical provisions - health (similar to non-life) | 0 |
| R0570 | TP calculated as a whole | |
| R0580 | Best Estimate | |
| R0590 | Risk margin | |
| R0600 | Technical provisions - life (excluding index-linked and unit-linked) | 3,158,574 |
| R0610 | Technical provisions - health (similar to life) | -7,425 |
| R0620 | TP calculated as a whole | |
| R0630 | Best Estimate | -13,359 |
| R0640 | Risk margin | 5,934 |
| R0650 | Technical provisions - life (excluding health and index-linked and unit-linked) | 3,165,999 |
| R0660 | TP calculated as a whole | |
| R0670 | Best Estimate | 3,129,097 |
| R0680 | Risk margin | 36,902 |
| R0690 | Technical provisions - index-linked and unit-linked | 74,753,040 |
| R0700 | TP calculated as a whole | |
| R0710 | Best Estimate | 74,071,699 |
| R0720 | Risk margin | 681,341 |
| R0740 | Contingent liabilities | 0 |
| R0750 | Provisions other than technical provisions | |
| R0760 | Pension benefit obligations | |
| R0770 | Deposits from reinsurers | |
| R0780 | Deferred tax liabilities | 270,687 |
| R0790 | Derivatives | 730,961 |
| R0800 | Debts owed to credit institutions | |
| R0810 | Financial liabilities other than debts owed to credit institutions | |
| R0820 | Insurance & intermediaries payables | 149,450 |
| R0830 | Reinsurance payables | 9,715 |
| R0840 | Payables (trade, not insurance) | 309,645 |
| R0850 | Subordinated liabilities | 0 |
| R0860 | Subordinated liabilities not in BOF | |
| R0870 | Subordinated liabilities in BOF | 0 |
| R0880 | Any other liabilities, not elsewhere shown | 722 |
| R0900 | Total liabilities | 79,382,794 |
| R1000 | Excess of assets over liabilities | 2,430,181 |

S.05.01.02 Premiums, claims and expenses by line of business

Life

| | | | Line | Line of Business for: life insurance obligations | | | Life reinsurance obligations | | | |
|-------|---------------------------------------|---------------------|---|--|-------------------------|---|--|-----------------------|---------------------|-----------|
| | | Health insurance | Insurance with profit participation | Index-linked and unit-linked insurance | Other life insurance | Annuities stemming from non-life insurance contracts and relating to health insurance obligations | Annuities stemming from non-life insurance contracts and relating to insurance obligations other than health insurance obligations | Health reinsurance | Life reinsurance | Total |
| | | C0210 | C0220 | C0230 | C0240 | C0250 | C0260 | C0270 | C0280 | C0300 |
| | Premiums written | | | | | | | | | |
| R1410 | Gross | 24,767 | 24,889 | 8,099,515 | 233,388 | | | | | 8,382,559 |
| R1420 | Reinsurers' share | 16,099 | | 3,590 | 151,797 | | | | | 171,487 |
| R1500 | Net | 8,668 | 24,889 | 8,095,924 | 81,591 | | | | 0 | 8,211,073 |
| | Premiums earned | | | | | | | | | |
| R1510 | Gross | 24,767 | 24,889 | 8,099,515 | 233,388 | | | | | 8,382,559 |
| R1520 | Reinsurers' share | 16,099 | | 3,590 | 151,797 | | | | | 171,487 |
| R1600 | Net | 8,668 | 24,889 | 8,095,924 | 81,591 | | | | 0 | 8,211,073 |
| | Claims incurred | | | | | | | | | |
| R1610 | Gross | 12,124 | 374,026 | 7,580,051 | 206,542 | | | | | 8,172,743 |
| R1620 | Reinsurers' share | 8,298 | | 123 | 141,646 | | | | | 150,068 |
| R1700 | Net | 3,825 | 374,026 | 7,579,928 | 64,896 | | | | 0 | 8,022,675 |
| | Changes in other technical provisions | | | | | | | | | |
| R1710 | Gross | | | | | | | | | 0 |
| R1720 | Reinsurers' share | | | | | | | | | 0 |
| R1800 | Net | 0 | 0 | 0 | 0 | | | | 0 | 0 |
| R1900 | Expenses incurred | 6,285 | 5,877 | 309,317 | 60,448 | | | | 0 | 381,926 |
| R2500 | Other expenses | | | | | | | | | |
| R2600 | Total expenses | | | | | | | | | 381,926 |
| | | | | | | | | | - | |

S.05.02.01

Premiums, claims and expenses by country

Life

| | | C0150 | C0160 | C0170 | C0180 | C0190 | C0200 | C0210 |
|--------|---------------------------------------|--------------|---------------------|---------------------|-----------------------|-------------------|-----------------------|-----------------|
| | | | Top 5 countries (by | amount of gross pre | miums written) - life | Top 5 countries (| by amount of gross | |
| | | Hama Cauntry | | obligations | | premiums writte | n) - life obligations | Total Top 5 and |
| D4 400 | | Home Country | | | | | | home country |
| R1400 | | | | | | | | |
| | | C0220 | C0230 | C0240 | C0250 | C0260 | C0270 | C0280 |
| | Premiums written | | | | | | | |
| R1410 | Gross | 8,382,559 | | | | | | 8,382,559 |
| R1420 | Reinsurers' share | 171,487 | | | | | | 171,487 |
| R1500 | Net | 8,211,073 | | | | | | 8,211,073 |
| | Premiums earned | | | | | | | |
| R1510 | Gross | 8,382,559 | | | | | | 8,382,559 |
| R1520 | Reinsurers' share | 171,487 | | | | | | 171,487 |
| R1600 | Net | 8,211,073 | | | | | | 8,211,073 |
| | Claims incurred | | | | | | | |
| R1610 | Gross | 8,172,743 | | | | | | 8,172,743 |
| R1620 | Reinsurers' share | 150,068 | | | | | | 150,068 |
| R1700 | Net | 8,022,675 | | | | | | 8,022,675 |
| | Changes in other technical provisions | | | | | | | |
| R1710 | Gross | | | | | | | 0 |
| R1720 | Reinsurers' share | | | | | | | 0 |
| R1800 | Net | 0 | | | | | | 0 |
| R1900 | Expenses incurred | 381,926 | | | | | | 381,926 |
| R2500 | Other expenses | <u> </u> | 1 | 1 | | | 1 | |
| R2600 | | | | | | | | 381,926 |
| | • | | | | | | | 11 // 12 |

S.22.01.22 Impact of long term guarantees measures and transitionals

| R0010 | Technical provisions |
|-------|---|
| R0020 | Basic own funds |
| R0050 | Eligible own funds to meet Solvency Capital Requirement |
| R0090 | Solvency Capital Requirement |

| Amount with Long Term Guarantee measures and transitionals | Impact of transitional on technical provisions | Impact of transitional on interest rate | Impact of volatility adjustment set to zero | Impact of matching adjustment set to zero |
|--|---|---|--|--|
| C0010 | C0030 | C0050 | C0070 | C0090 |
| 77,911,614 | 0 | 0 | 12,213 | 23,570 |
| 2,183,691 | 3,009 | 0 | 55 | -17,677 |
| 2,303,967 | 3,009 | 0 | 55 | -17,677 |
| 1,476,748 | 3,009 | 0 | 55 | 7,539 |

S.23.01.22

Own Funds

| Rasic own funds | before deduction | for participations i | n other financial sector |
|-----------------|------------------|----------------------|--------------------------|

| R0010 | Ordinary share capital (gross of own shares) |
|-------|---|
| R0020 | Non-available called but not paid in ordinary share capital at group level |
| R0030 | Share premium account related to ordinary share capital |
| R0040 | Initial funds, members' contributions or the equivalent basic own-fund item for mutual and mutual-type undertakings |
| R0050 | Subordinated mutual member accounts |
| R0060 | Non-available subordinated mutual member accounts at group level |
| R0070 | Surplus funds |
| R0080 | Non-available surplus funds at group level |
| R0090 | Preference shares |
| R0100 | Non-available preference shares at group level |
| R0110 | Share premium account related to preference shares |
| R0120 | Non-available share premium account related to preference shares at group level |
| R0130 | Reconciliation reserve |
| R0140 | Subordinated liabilities |
| R0150 | Non-available subordinated liabilities at group level |
| R0160 | An amount equal to the value of net deferred tax assets |
| R0170 | The amount equal to the value of net deferred tax assets not available at the group level |
| R0180 | Other items approved by supervisory authority as basic own funds not specified above |
| R0190 | Non available own funds related to other own funds items approved by supervisory authority |
| R0200 | Minority interests (if not reported as part of a specific own fund item) |
| R0210 | Non-available minority interests at group level |
| R0220 | Own funds from the financial statements that should not be represented by the reconciliation reserve and do not meet the criteria to be classified as Solvency II own funds |
| R0230 | Deductions for participations in other financial undertakings, including non-regulated undertakings carrying out financial activities |
| R0240 | whereof deducted according to art 228 of the Directive 2009/138/EC |
| R0250 | Deductions for participations where there is non-availability of information (Article 229) |
| R0260 | Deduction for participations included by using D&A when a combination of methods is used |
| R0270 | Total of non-available own fund items |
| R0280 | Total deductions |
| R0290 | Total basic own funds after deductions |
| | Ancillary own funds |
| R0300 | Unpaid and uncalled ordinary share capital callable on demand |
| R0310 | Unpaid and uncalled initial funds, members' contributions or the equivalent basic own fund item for mutual and mutual - type undertakings, callable on demand |
| R0320 | Unpaid and uncalled preference shares callable on demand |
| R0330 | A legally binding commitment to subscribe and pay for subordinated liabilities on demand |
| R0340 | Letters of credit and guarantees under Article 96(2) of the Directive 2009/138/EC |
| R0350 | Letters of credit and guarantees other than under Article 96(2) of the Directive 2009/138/EC |
| R0360 | Supplementary members calls under first subparagraph of Article 96(3) of the Directive 2009/138/EC |
| R0370 | Supplementary members calls - other than under first subparagraph of Article 96(3) of the Directive 2009/138/EC |
| R0380 | Non available ancillary own funds at group level |
| R0390 | Other ancillary own funds |
| R0400 | Total ancillary own funds |
| | Own funds of other financial sectors |
| R0410 | Credit Institutions, investment firms, financial institutions, alternative investment fund managers, UCITS management companies |
| R0420 | Institutions for occupational retirement provision |
| R0430 | Non regulated entities carrying out financial activities |
| R0440 | Total own funds of other financial sectors |
| | |

| Total | Tier 1 unrestricted | Tier 1 restricted | Tier 2 | Tier 3 |
|-----------|------------------------|-------------------|--------|--------|
| C0010 | C0020 | C0030 | C0040 | C0050 |
| 169,500 | 169,500 | | 0 | |
| 0 | | | | |
| 0 | 0 | | 0 | |
| 0 | 0 | | 0 | |
| 0 | | 0 | 0 | 0 |
| 0 | | | | |
| 0 | 0 | | | |
| 0 | 0 | | | |
| 0 | | 0 | 0 | 0 |
| 0 | | | | |
| 0 | | 0 | 0 | 0 |
| 0 | | | | |
| 2,134,467 | 2,134,467 | | | |
| 0 | | 0 | 0 | 0 |
| 0 | | | | |
| 0 | | | | 0 |
| 0 | | | | 0 |
| 0 | 0 | 0 | 0 | 0 |
| 0 | | | | |
| 0 | | | | |
| 0 | | | | |
| | | | | |
| | | | | |
| 120,276 | 120,276 | | | |
| 0 | | | | |
| 0 | | | | |
| 0 | | | | |
| 0 | 0 | 0 | 0 | 0 |
| 120,276 | 120,276 | 0 | 0 | 0 |
| 2,183,691 | 2,183,691 | 0 | 0 | 0 |
| | | | | |
| 0 | | | | |
| 0 | | | | |
| 0 | | | | |
| 0 | | | | |
| 0 | | | | |
| 0 | | | | |
| 0 | | | | |
| 0 | | | | |
| 0 | | | | |
| 0 | | | | |
| 0 | | | 0 | 0 |
| | | | | |
| 124,530 | 124,530 | | | |
| 0 | | | | |
| -4,254 | -4,254 | | | |
| 120,276 | 120,276 | 0 | 0 | 0 |

5.23.01.22

Own Funds

Basic own funds before deduction for participations in other financial sector

| Own funds when using the D&A, exclusively or in combination of met |
|--|
|--|

- R0450 Own funds aggregated when using the D&A and combination of method
- R0460 Own funds aggregated when using the D&A and combination of method net of IGT
- R0520 Total available own funds to meet the consolidated group SCR (excluding own funds from other financial sector and from the undertakings included via D&A)
- R0530 Total available own funds to meet the minimum consolidated group SCR
- R0560 Total eligible own funds to meet the consolidated group SCR (excluding own funds from other financial sector and from the undertakings included via D&A)
- R0570 Total eligible own funds to meet the minimum consolidated group SCR (group)
- R0610 Minimum consolidated Group SCR
- R0650 Ratio of Eligible own funds to Minimum Consolidated Group SCR
- R0660 Total eligible own funds to meet the group SCR (including own funds from other financial sector and from the undertakings included via D&A)
- R0680 Group SCR
- R0690 Ratio of Eligible own funds to group SCR including other financial sectors and the undertakings included via D&A

Reconcilliation reserve

- R0700 Excess of assets over liabilities
- R0710 Own shares (held directly and indirectly)
- R0720 Forseeable dividends, distributions and charges
- R0730 Other basic own fund items
- R0740 Adjustment for restricted own fund items in respect of matching adjustment portfolios and ring fenced funds
- R0750 Other non available own funds
- R0760 Reconciliation reserve

Expected profits

- R0770 Expected profits included in future premiums (EPIFP) Life business
- R0780 Expected profits included in future premiums (EPIFP) Non- life business
- R0790 Total Expected profits included in future premiums (EPIFP)

| Total | Tier 1 unrestricted | Tier 1 restricted | Tier 2 | Tier 3 |
|-----------|------------------------|-------------------|--------|--------|
| C0010 | C0020 | C0030 | C0040 | C0050 |
| 0 | | | | |
| 0 | | | | |
| 2,183,691 | 2,183,691 | 0 | 0 | 0 |
| 2,183,691 | 2,183,691 | 0 | 0 | |
| 2,183,691 | 2,183,691 | 0 | 0 | 0 |
| 2,183,691 | 2,183,691 | 0 | 0 | |
| 531,381 | | | | |
| 410.95% | | | | |
| 2,303,967 | 2,303,967 | 0 | 0 | 0 |
| 1,476,748 | | | | |

C0060

156.02%

| 2,430,181 |
|-----------|
| |
| |
| 169,500 |
| 60,040 |
| 66,174 |
| 2,134,467 |

| 776,484 |
|---------|
| |
| 776,484 |

S.25.01.22

Solvency Capital Requirement - for groups on Standard Formula

| | | requirement | 031 | Simplifications |
|-------|--|-------------|---------------------------------|--------------------------------------|
| | | C0110 | C0090 | C0120 |
| R0010 | Market risk | 1,180,078 | 33373 | 00.20 |
| R0020 | Counterparty default risk | 117,015 | | |
| R0030 | Life underwriting risk | 1,411,530 | | |
| R0040 | Health underwriting risk | 16,030 | | |
| R0050 | Non-life underwriting risk | 0 | | |
| R0060 | Diversification | -625,809 | | |
| | | | USP Key | |
| R0070 | Intangible asset risk | 0 | For life underv | writing risk: |
| | | | 1 - Increase in benefits | the amount of annuity |
| R0100 | Basic Solvency Capital Requirement | 2,098,844 | 9 - None | |
| | | | For health und | lerwriting risk; |
| | Calculation of Solvency Capital Requirement | C0100 | 1 - Increase in benefits | the amount of annuity |
| R0130 | Operational risk | 46,781 | 2 - Standard de | viation for NSLT health |
| R0140 | Loss-absorbing capacity of technical provisions | -292,467 | premium ri 3 - Standard de | sk viation for NSLT health |
| R0150 | Loss-absorbing capacity of deferred taxes | -444,778 | gross | |
| R0160 | Capital requirement for business operated in accordance with Art. 4 of Directive 2003/41/EC | 0 | premium ri 4 - Adjustment | |
| R0200 | Solvency Capital Requirement excluding capital add-on | 1,408,380 | proportional | |
| R0210 | Capital add-ons already set | 0 | reinsurance 5 - Standard de | eviation for NSLT health |
| R0220 | Solvency capital requirement for undertakings under consolidated method | 1,408,380 | reserve risk 9 - None | (|
| | | | | |
| | Other information on SCR | | 4 - Adjustment | nderwriting risk: factor for non- |
| R0400 | Capital requirement for duration-based equity risk sub-module | 0 | proportional reinsurance | |
| R0410 | Total amount of Notional Solvency Capital Requirements for remaining part | 1,341,629 | 6 - Standard de | viation for non-life |
| R0420 | Total amount of Notional Solvency Capital Requirements for ring fenced funds | 17,741 | premium ri 7 - Standard de | sk viation for non-life gross |
| R0430 | Total amount of Notional Solvency Capital Requirements for matching adjustment portfolios | 49,010 | premium ri | sk |
| R0440 | Diversification effects due to RFF nSCR aggregation for article 304 | 0 | 8 - Standard de reserve risk | viation for non-life |
| R0470 | Minimum consolidated group solvency capital requirement | 531,381 | 9 - None | |
| | | | | |
| DOEGO | Information on other entities | 68,368 | | |
| R0500 | Capital requirement for other financial sectors (Non-insurance capital requirements) | 00,300 | | |
| R0510 | Credit institutions, investment firms and financial institutions, alternative investment funds managers, UCITS management companies | 68,368 | | |
| R0520 | Institutions for occupational retirement provisions | 0 | | |
| R0530 | Capital requirement for non- regulated entities carrying out financial activities | 0 | | |
| R0540 | Capital requirement for non-controlled participation requirements | 0 | | |
| R0550 | Capital requirement for residual undertakings | 0 | | |
| | | | | |
| | Overall SCR | | | |
| R0560 | 3 | 0 | | |
| R0570 | Solvency capital requirement | 1,476,748 | | |

Gross solvency capital

USP

Simplifications

S.32.01.22
Undertakings in the scope of the group

| | Country | Identification code of the undertaking | Type of code of the ID of the undertaking | Legal Name of the undertaking | Type of undertaking | Legal form | Category (mutual/ non mutual) | Supervisory Authority |
|-----|---------|--|--|---|--|------------------------|--|-------------------------------------|
| Row | C0010 | C0020 | C0030 | C0040 | C0050 | C0060 | C0070 | C0080 |
| 1 | GB | 213800JGJ88WL6SHDZ54 | LEI | NEWCAST PROPERTY DEVELOPMENTS (TWO) LIMITED | Other | Limited by Shares | Non-mutual | |
| 2 | GB | 213800Y6F5TEHRNEVQ22 | LEI | Victoria Nominees Limited | Other | Limited by Shares | Non-mutual | |
| 3 | GB | 213800FHP235751PZS37 | LEI | Scottish Equitable Holdings Limited | e holding company as defined in Article 212(1) (f) of Directive 2009 | Limited by Shares | Non-mutual | |
| 4 | GB | 213800RMKHHF3Y6QR371 | LEI | Momentum Group Limited | Credit institution, investment firm and financial institution | Limited by Shares | Non-mutual | Financial Conduct Authority |
| 5 | GB | 2138005VJPBIGSUYDH61 | LEI | Lochside Nominees Limited | Other | Limited by Shares | Non-mutual | |
| 6 | GB | 2138005XCX3B3QSMOH80 | LEI | Origen Financial Services Limited | Credit institution, investment firm and financial institution | Limited by Shares | Non-mutual | Financial Conduct Authority |
| 7 | GB | 213800FHIPZGT9PVZD75 | LEI | AEGON UK Property Fund Limited | Other | Limited by Shares | Non-mutual | |
| 8 | GB | 21380089YAVOU765US98 | LEI | Tenet Group Limited (Minority Shareholding) | Other | Limited by Shares | Non-mutual | |
| 9 | GB | 2138008ND7K2NAM3Z989 | LEI | Cofunds Leasing Limited | Other | Limited by Shares | Non-mutual | |
| 10 | GB | 213800XEAM78W89IMU15 | LEI | NEWCAST PROPERTY DEVELOPMENTS (ONE) LIMITED | Other | Limited by Shares | Non-mutual | |
| 11 | GB | 213800MRW8IPNNSRNT79 | LEI | Dorset Nominees Limited | Other | Limited by Shares | Non-mutual | |
| 12 | GB | 213800D2BKEYKQB8S653 | LEI | AEGON SIPP GUARANTEE NOMINEE LIMITED | Other | Limited by Shares | Non-mutual | |
| 13 | GB | 213800XW5778M5G95M45 | LEI | AEGON Investment Solutions - Nominee 1 (Gross) Ltd. | Other | Limited by Shares | Non-mutual | |
| 14 | GB | 213800J36W1T73RAUM25 | LEI | AEGON UK Corporate Services Limited | Other | Limited by Shares | Non-mutual | |
| 15 | GB | 213800URT7Q7H4IX5I41 | LEI | Aegon Investments Limited | Credit institution, investment firm and financial institution | Limited by Shares | Non-mutual | Financial Conduct Authority |
| 16 | GB | 213800NSW238W1LX2M70 | LEI | AEGON SIPP Nominee Ltd. | Other | Limited by Shares | Non-mutual | |
| 17 | GB | 213800XRUPSOZUPSF553 | LEI | Cofunds Limited | Credit institution, investment firm and financial institution | Limited by Shares | Non-mutual | Financial Conduct Authority |
| 18 | GB | 213800MQKCGEXWYZSA30 | LEI | Origen Limited | Credit institution, investment firm and financial institution | Limited by Shares | Non-mutual | Financial Conduct Authority |
| 19 | GB | 213800RQS2WCWEPO3S46 | LEI | AEGON Pension Trustee Limited | Other | Limited by Shares | Non-mutual | |
| 20 | GB | 2138009UHKLZG7WF6I63 | LEI | Andrews Nominees Limited | Other | Limited by Shares | Non-mutual | |
| 21 | GB | 213800115BSUHPDI8695 | LEI | AEGON UK Investment Holdings Limited | Credit institution, investment firm and financial institution | Limited by Shares | Non-mutual | Financial Conduct Authority |
| 22 | GB | 213800PXS4F64EG6CG71 | LEI | Pension Geeks Limited | Other | Limited by Shares | Non-mutual | |
| 23 | GB | 213800LLFS57I2QVRN18 | LEI | Cofunds Nominees Ltd | Other | Limited by Shares | Non-mutual | |
| 24 | GB | 2138004URG54l4AY7C42 | LEI | Scottish Equitable (Managed Funds) Limited | Other | Limited by Shares | Non-mutual | |
| 25 | GB | 213800HW5JU8BA4IMC33 | LEI | AEGON UK plc | e holding company as defined in Article 212(1) (f) of Directive 2009 | Public Limited Company | Non-mutual | |
| 26 | GB | 213800T2EN7Y3DBFUZ91 | LEI | Aegon SIPP Nominee 2 Ltd. | Other | Limited by Shares | Non-mutual | |
| 27 | GB | 213800J9W9UJTLC4O476 | LEI | Minster Nominees Limited | Other | Limited by Shares | Non-mutual | |
| 28 | GB | 213800X1T29YFAYMPC26 | LEI | Scottish Equitable plc | Life insurance undertaking | Public Limited Company | Non-mutual | The Prudential Regulation Authority |

S.32.01.22
Undertakings in the scope of the group

| | | | | | Criteria of influence | | | | | | Inclusion in of Group su | • | Group solvency calculation |
|-----|---------|--|--|---|-----------------------|--|-----------------|----------------|--------------------|--|-----------------------------|---|---|
| | Country | ldentification code of the undertaking | Type of code of the ID of the undertaking | : Legal Name of the undertaking | % capital share | % used for the establishment of consolidated accounts | % voting rights | Other criteria | Level of influence | Proportional share used for group solvency calculation | YES/NO | Date of decision if art. 214 is applied | Method used and under method 1, treatment of the undertaking |
| Row | C0010 | C0020 | C0030 | C0040 | C0180 | C0190 | C0200 | C0210 | C0220 | C0230 | C0240 | C0250 | C0260 |
| 1 | GB | 213800JGJ88WL6SHDZ54 | LEI | NEWCAST PROPERTY DEVELOPMENTS (TWO) LIMITED | 100.00% | 100.00% | 100.00% | | Dominant | 100.00% | Included in the scope | | Method 1: Adjusted equity method |
| 2 | GB | 213800Y6F5TEHRNEVQ22 | LEI | Victoria Nominees Limited | 100.00% | 100.00% | 100.00% | | Dominant | 100.00% | Included in the scope | | Method 1: Adjusted equity method |
| 3 | GB | 213800FHP235751PZS37 | LEI | Scottish Equitable Holdings Limited | 100.00% | 100.00% | 100.00% | | Dominant | 100.00% | Included in the scope | | Method 1: Full consolidation |
| 4 | GB | 213800RMKHHF3Y6QR371 | LEI | Momentum Group Limited | 100.00% | 100.00% | 100.00% | | Dominant | 100.00% | Included in the scope | | Method 1: Adjusted equity method |
| 5 | GB | 2138005VJPBIGSUYDH61 | LEI | Lochside Nominees Limited | 100.00% | 100.00% | 100.00% | | Dominant | 100.00% | Included in the scope | | Method 1: Adjusted equity method |
| 6 | GB | 2138005XCX3B3QSMOH80 | LEI | Origen Financial Services Limited | 100.00% | 100.00% | 100.00% | | Dominant | 100.00% | Included in the scope | | Method 1: Sectoral rules |
| 7 | GB | 213800FHIPZGT9PVZD75 | LEI | AEGON UK Property Fund Limited | 100.00% | 100.00% | 100.00% | | Dominant | 100.00% | Included in the scope | | Method 1: Adjusted equity method |
| 8 | GB | 21380089YAVOU765US98 | LEI | Tenet Group Limited (Minority Shareholding) | 23.27% | 23.27% | 23.27% | | Significant | 23.27% | Included in the scope | | Other method |
| 9 | GB | 2138008ND7K2NAM3Z989 | LEI | Cofunds Leasing Limited | 100.00% | 100.00% | 100.00% | | Dominant | 100.00% | Included in the scope | | Method 1: Adjusted equity method |
| 10 | GB | 213800XEAM78W89IMU15 | LEI | NEWCAST PROPERTY DEVELOPMENTS (ONE) LIMITED | 100.00% | 100.00% | 100.00% | | Dominant | 100.00% | Included in the scope | | Method 1: Adjusted equity method |
| 11 | GB | 213800MRW8IPNNSRNT79 | LEI | Dorset Nominees Limited | 100.00% | 100.00% | 100.00% | | Dominant | 100.00% | Included in the scope | | Method 1: Adjusted equity method |
| 12 | GB | 213800D2BKEYKQB8S653 | LEI | AEGON SIPP GUARANTEE NOMINEE LIMITED | 100.00% | 100.00% | 100.00% | | Dominant | 100.00% | Included in the scope | | Method 1: Adjusted equity method |
| 13 | GB | 213800XW5778M5G95M45 | LEI | AEGON Investment Solutions - Nominee 1 (Gross) Ltd. | 100.00% | 100.00% | 100.00% | | Dominant | 100.00% | Included in the scope | | Method 1: Adjusted equity method |
| 14 | GB | 213800J36W1T73RAUM25 | LEI | AEGON UK Corporate Services Limited | 100.00% | 100.00% | 100.00% | | Dominant | 100.00% | Included in the scope | | Method 1: Adjusted equity method |
| 15 | GB | 213800URT7Q7H4IX5I41 | LEI | Aegon Investments Limited | 100.00% | 100.00% | 100.00% | | Dominant | 100.00% | Included in the scope | | Method 1: Sectoral rules |
| 16 | GB | 213800NSW238W1LX2M70 | LEI | AEGON SIPP Nominee Ltd. | 100.00% | 100.00% | 100.00% | | Dominant | 100.00% | Included in the scope | | Method 1: Adjusted equity method |
| 17 | GB | 213800XRUPSOZUPSF553 | LEI | Cofunds Limited | 100.00% | 100.00% | 100.00% | | Dominant | 100.00% | Included in the scope | | Method 1: Sectoral rules |
| 18 | GB | 213800MQKCGEXWYZSA30 | LEI | Origen Limited | 100.00% | 100.00% | 100.00% | | Dominant | 100.00% | Included in the scope | | Method 1: Sectoral rules |
| 19 | GB | 213800RQS2WCWEPO3S46 | LEI | AEGON Pension Trustee Limited | 100.00% | 100.00% | 100.00% | | Dominant | 100.00% | Included in the scope | | Method 1: Adjusted equity method |
| 20 | GB | 2138009UHKLZG7WF6I63 | LEI | Andrews Nominees Limited | 100.00% | 100.00% | 100.00% | | Dominant | 100.00% | Included in the scope | | Method 1: Adjusted equity method |
| 21 | GB | 213800115BSUHPDI8695 | LEI | AEGON UK Investment Holdings Limited | 100.00% | 100.00% | 100.00% | | Dominant | 100.00% | Included in the scope | | Method 1: Sectoral rules |
| 22 | GB | 213800PXS4F64EG6CG71 | LEI | Pension Geeks Limited | 100.00% | 100.00% | 100.00% | | Dominant | 100.00% | Included in the scope | | Method 1: Adjusted equity method |
| 23 | GB | 213800LLFS57I2QVRN18 | LEI | Cofunds Nominees Ltd | 100.00% | 100.00% | 100.00% | | Dominant | 100.00% | Included in the scope | | Method 1: Adjusted equity method |
| 24 | GB | 2138004URG54I4AY7C42 | LEI | Scottish Equitable (Managed Funds) Limited | 100.00% | 100.00% | 100.00% | | Dominant | 100.00% | Included in the scope | | Method 1: Adjusted equity method |
| 25 | GB | 213800HW5JU8BA4IMC33 | LEI | AEGON UK plc | 100.00% | 100.00% | 100.00% | | Dominant | 100.00% | Included in the scope | | Method 1: Full consolidation |
| 26 | GB | 213800T2EN7Y3DBFUZ91 | LEI | Aegon SIPP Nominee 2 Ltd. | 100.00% | 100.00% | 100.00% | | Dominant | 100.00% | Included in the scope | | Method 1: Adjusted equity method |
| 27 | GB | 213800J9W9UJTLC4O476 | LEI | Minster Nominees Limited | 100.00% | 100.00% | 100.00% | | Dominant | 100.00% | Included in the scope | | Method 1: Adjusted equity method |
| 28 | GB | 213800X1T29YFAYMPC26 | LEI | Scottish Equitable plc | 100.00% | 100.00% | 100.00% | | Dominant | 100.00% | Included in the scope | | Method 1: Full consolidation |

S.32.01.22
Undertakings in the scope of the group

| | Country | ldentification code of the undertaking | Type of code of the ID of the undertaking | Legal Name of the undertaking | Type of undertaking | Legal form | | Supervisory Authority |
|-----|---------|---|--|---|---|-------------------|------------|-----------------------------|
| Row | C0010 | C0020 | C0030 | C0040 | C0050 | C0060 | C0070 | C0080 |
| 29 | GB | 213800MU6N7QJUWCEZ34 | LEI | AEGON Investment Solutions - Nominee 3 (ISA) Ltd. | Other | Limited by Shares | Non-mutual | |
| 30 | GB | 213800UEB5PQMZYOFM66 | LEI | AEGON Investment Solutions Ltd. | Credit institution, investment firm and financial institution | Limited by Shares | Non-mutual | Financial Conduct Authority |
| 31 | GB | 2138006FPYVIWJYPWT73 | LEI | AEGON Investment Solutions - Nominee 2 (Net) Ltd. | Other | Limited by Shares | Non-mutual | |

S.32.01.22
Undertakings in the scope of the group

| | | | | | Criteria of influence | | | | | | Inclusion in of Group su | | Group solvency calculation |
|-----|---------|--|--|---|-----------------------|--|-----------------|----------------|--------------------|--|--------------------------|---|---|
| | Country | Identification code of the undertaking | Type of code of the ID of the undertaking | Legal Name of the undertaking | % capital share | % used for the establishment of consolidated accounts | % voting rights | Other criteria | Level of influence | Proportional share used for group solvency calculation | VFS/NO | Date of decision if art, 214 is applied | Method used and under method 1, treatment of the undertaking |
| Row | C0010 | C0020 | C0030 | C0040 | C0180 | C0190 | C0200 | C0210 | C0220 | C0230 | C0240 | C0250 | C0260 |
| 29 | GB | 213800MU6N7QJUWCEZ34 | LEI | AEGON Investment Solutions - Nominee 3 (ISA) Ltd. | 100.00% | 100.00% | 100.00% | | Dominant | 100.00% | Included in the scope | | Method 1: Adjusted equity method |
| 30 | GB | 213800UEB5PQMZYOFM66 | LEI | AEGON Investment Solutions Ltd. | 100.00% | 100.00% | 100.00% | | Dominant | 100.00% | Included in the scope | | Method 1: Sectoral rules |
| 31 | GB | 2138006FPYVIWJYPWT73 | LEI | AEGON Investment Solutions - Nominee 2 (Net) Ltd. | 100.00% | 100.00% | 100.00% | | Dominant | 100.00% | Included in the scope | | Method 1: Adjusted equity method |