

For customers | With-Profits Investments

With-Profits Performance Bond (WPO) fund factsheet

Ouarter One 2025



The WPO fund invests in a wide range of bonds, gilts, equities in the UK and overseas, plus direct property. The current target level of equity exposure is 65% - 75% of the overall investment.

The WPO fund offers a guarantee that the unit price will not fall (i.e. guaranteed return of capital including annual bonus additions to date) at maturity, upon death or, for bonds taken out between 01/11/96 and 15/01/01 only, upon encashment at the 10th anniversary.

An annual bonus may be declared in advance and unit price will be increased smoothly on a daily basis throughout the year to reflect the rate of bonus declared. On surrender, death or on switch out of the fund, an additional terminal bonus or market value reduction (MVR) may be applied. The terminal bonus and MVR rates are not guaranteed. The current terminal bonus rates are shown at the end of this factsheet.

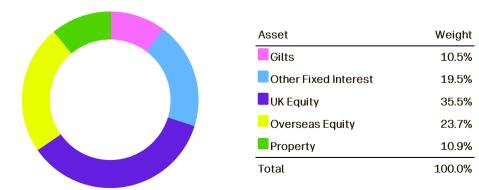
Details of how we manage our with-profits business can be found in the Annual Report to With Profits Policyholders.

Annual Report to With-Profits Policyholders

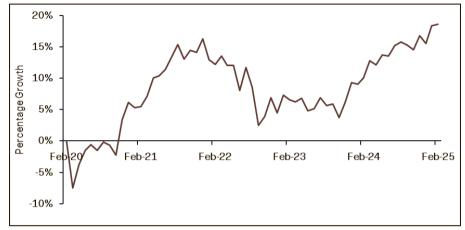
Fund information	
Fund provider	Aegon
Fund launch date	November 1996
Fund closed to new business	October 2002
Aegon fund size (£ million)	16.6
Fund type	Life
Total charge*	1.51%

^{*}This includes a standard 1% product charge, a fixed management fee and expenses that vary with the day-to-day costs of running the fund. Expenses can include costs paid by Aegon to third parties. You may pay a different product charge.

Asset Allocations as at 28/02/25:



Fund performance



3 months	1 yr	3 yrs	5 yrs	10 yrs
1.6%	7.8%	1.9%	3.5%	3.7%

Feb 24 to Feb 25	Feb 23 to Feb 24	Feb 22 to Feb 23	Feb 21 to Feb 22	Feb 20 to Feb 21
7.8%	3.3%	-5.1%	6.4%	5.4%

Source: Aegon. Figures in £s on a bid-to-bid basis, net of charges, with gross income reinvested to 28 February 2025. Periods of greater than one year show annualised compound returns.

Past performance is no guide to future performance. The value of this investment can fall as well as rise for a number of reasons, for example market and currency movements. You may get back less than the amount originally invested if you surrender the policy prior to the selected maturity date.

These figures represent the investment return on WPO fund net of product charge, but not incorporating charges for guarantees and the distribution from the inherited estate (see "Enhancements to asset shares" for further information). Actual with-profits payouts also incorporate the effects of smoothing of investment returns and will therefore not necessarily reflect these returns.



Reversionary bonus rates applied

Year Rate applied (%) 1996 6.0 1997 6.0 1998 5.5 1999 5.5 2000 (01.01.00 - 31.03.00) 5.5
1997 6.0 1998 5.5 1999 5.5
1998 5.5 1999 5.5
1999 5.5
2000
2000 (01.01.00 - 31.03.00) 5.5
2000 (01.04.00 - 31.03.01) 4.75
2001 (01.04.01 - 31.03.02) 4.25
2002 (01.04.02 - 31.03.03) 3.5
2003 (01.04.03 - 31.03.04) 1.5
2004 (01.04.04 - 31.03.05) 0.5
2005 (01.04.05 - 31.03.16) Nil
2016 (01.04.16 - 31.03.17) 0.5
2017 (01.04.17 - 31.03.18) 1.5
2018 (01.04.18 - 31.03.19) 2.0
2019 (01.04.19 - 31.03.22) 2.5
2022 (01.04.22 - 31.03.24) 2.75
2024 (01.04.24 - 31.03.25) 3.0
2025 (01.04.25 - onwards) 3.5

Future benefits from contributions invested are not guaranteed and depend on the bonuses declared by Aegon.



Guarantee charges and estate distributions

Amounts payable to policyholders are guided by the calculation of asset shares. This reflects the accumulation of premiums paid less any withdrawals, contract charges and expenses at the rate of investment return on the underlying with-profits fund assets.

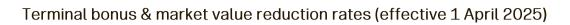
In addition, the investment return is increased by any distributions made from the estate and decreased by charges for guarantees payable to the estate. This includes any additional enhancement to investment returns that may be added, from the estate, at the point of claim. The estate represents the excess of assets within the with-profits fund over and above the amount required to meet customer benefits. Aegon has no entitlement to any of the estate and we aim to distribute the estate equitably to with-profits policyholders over time.

The combination of these effects, plus an allowance for smoothing of investment returns, is then reflected in policy payouts through the terminal bonus and MVR rates. The following table illustrates the effect on the annual investment return from the movements to/from the estate (before any smoothing is applied).

It is important to note that the above estate distributions are not guaranteed. It may become necessary to remove some or all of these should the Scottish Equitable with-profits fund (of which this investment fund forms a part) experience adverse conditions.

Source of data: Aegon. Figures on a bid-bid basis, net of charges, with gross income reinvested. The enhancement applied to claims effective 1 January 2025 was 2.5%. The enhancement remains unchanged at 2.5% and is reflected in the terminal bonus scale effective from 1 April 2025.

Calendar year	Investment performance before estate movements	Charge for guarantees (to the estate)	Estate distribution (from the estate)	Investment return after estate movements	Additional enhancement to Investment return made at the point of claim (from the estate)
	(%)	(%)	(%)	(%)	(%)
2004	7.1	-1.25	2.0	7.9	Nil
2005	12.4	-0.75	1.5	13.5	Nil
2006	6.2	-0.5	0.5	6.2	Nil
2007	3.1	-0.25	0.25	3.1	Nil
2008	-13.3	-0.25	0.25	-13.3	Nil
2009	12.5	-0.5	0.5	12.5	Nil
2010	10.0	-0.5	0.5	10.0	Nil
2011	0.3	-0.5	Nil	-0.2	Nil
2012	8.0	-0.5	Nil	7.5	Nil
2013	9.8	-0.5	Nil	9.3	Nil
2014	6.1	-0.5	Nil	5.6	Nil
2015	2.5	-0.5	Nil	2.0	0.5
2016	10.8	-0.5	Nil	10.3	1.0
2017	7.8	-0.5	Nil	7.3	3.5
2018	-5.6	Nil	Nil	-5.6	7.0
2019	13.0	Nil	Nil	13.0	10.0
2020	1.9	Nil	Nil	1.9	11.0
2021	9.5	Nil	1.0	10.5	9.0 - 13.0
2022	-10.2	Nil	Nil	-10.2	1.0 - 6.0
2023	4.7	Nil	Nil	4.7	1.0
2024	5.7	Nil	Nil	5.7	1.0





Investment	· Dato	MVR	TB
iiivestiiieiii	Date	Rates	Rates
January	2001	0%	80%
February	2001	0%	83%
March	2001	0%	90%
April	2001	0%	84%
May	2001	0%	87%
June	2001	0%	91%
July	2001	0%	93%
August	2001	0%	97%
September	2001	0%	112%
October	2001	0%	107%
November	2001	0%	101%
December	2001	0%	103%
January	2002	0%	103%
February	2002	0%	105%
March	2002	0%	101%
April	2002	0%	104%
May	2002	0%	106%
June	2002	0%	116%
July	2002	0%	127%
August	2002	0%	126%
September	2002	0%	138%
October	2002	0%	132%
November	2002	0%	129%
December	2002	0%	135%
January	2003	0%	147%

Investment	Doto	MVR	TB
investinent	Date	Rates	Rates
February	2003	0%	144%
March	2003	0%	147%
April	2003	0%	134%
May	2003	0%	128%
June	2003	0%	127%
July	2003	0%	123%
August	2003	0%	121%
September	2003	0%	123%
October	2003	0%	120%
November	2003	0%	120%
December	2003	0%	115%
January	2004	0%	116%
February	2004	0%	113%
March	2004	0%	115%
April	2004	0%	115%
May	2004	0%	118%
June	2004	0%	116%
July	2004	0%	119%
August	2004	0%	116%
September	2004	0%	113%
October	2004	0%	112%
November	2004	0%	109%
December	2004	0%	102%
January	2005	0%	100%
February	2005	0%	98%

Investment Date		MVR	TB
iiivestiiieiit	Date	Rates	Rates
March	2005	0%	100%
April	2005	0%	103%
May	2005	0%	98%
June	2005	0%	94%
July	2005	0%	91%
August	2005	0%	90%
September	2005	0%	87%
October	2005	0%	91%
November	2005	0%	85%
December	2005	0%	79%
January	2006	0%	76%
February	2006	0%	74%
March	2006	0%	73%
April	2006	0%	74%
May	2006	0%	79%
June	2006	0%	78%
July	2006	0%	76%
August	2006	0%	76%
September	2006	0%	73%
October	2006	0%	71%
November	2006	0%	70%
December	2006	0%	68%
January	2007	0%	69%
February	2007	0%	68%
March	2007	0%	67%

Investment	Doto	MVR	TB
investment	Date	Rates	Rates
April	2007	0%	65%
May	2007	0%	63%
June	2007	0%	65%
July	2007	0%	67%
August	2007	0%	67%
September	2007	0%	64%
October	2007	0%	61%
November	2007	0%	64%
December	2007	0%	63%
January	2008	0%	69%
February	2008	0%	69%
March	2008	0%	71%
April	2008	0%	66%
May	2008	0%	67%
June	2008	0%	72%
July	2008	0%	74%
August	2008	0%	70%
September	2008	0%	83%
October	2008	0%	94%
November	2008	0%	94%
December	2008	0%	88%
January	2009	0%	97%
February	2009	0%	105%
March	2009	0%	103%
April	2009	0%	96%

Investment Date		MVR	TB
investinent	Date	Rates	Rates
May	2009	0%	92%
June	2009	0%	92%
July	2009	0%	84%
August	2009	0%	76%
September	2009	0%	71%
October	2009	0%	73%
November	2009	0%	70%
December	2009	0%	67%
January	2010	0%	68%
February	2010	0%	66%
March	2010	0%	59%
April	2010	0%	60%
May	2010	0%	65%
June	2010	0%	68%
July	2010	0%	63%
August	2010	0%	61%
September	2010	0%	57%
October	2010	0%	56%
November	2010	0%	58%
December	2010	0%	52%
January	2011	0%	55%
February	2011	0%	51%
March	2011	0%	50%
April	2011	0%	44%
May	2011	0%	44%

Investment Date		MVR	TB
investinent	Date	Rates	Rates
June	2011	0%	46%
July	2011	0%	46%
August	2011	0%	61%
September	2011	0%	69%
October	2011	0%	55%
November	2011	0%	57%
December	2011	0%	52%
January	2012	0%	50%
February	2012	0%	47%
March	2012	0%	47%
April	2012	0%	48%
May	2012	0%	51%
June	2012	0%	49%
July	2012	0%	46%
August	2012	0%	45%
September	2012	0%	44%
October	2012	0%	44%
November	2012	0%	42%
December	2012	0%	42%
January	2013	0%	38%
February	2013	0%	36%
March	2013	0%	34%
April	2013	0%	33%
May	2013	0%	32%
June	2013	0%	37%

Investment I	Date	MVR Rates	TB Rates
July	2013	0%	32%
August	2013	0%	34%
September	2013	0%	33%
October	2013	0%	30%
November	2013	0%	31%
December	2013	0%	30%
January	2014	0%	31%
February	2014	0%	28%
March	2014	0%	30%
April	2014	0%	29%
May	2014	0%	28%
June	2014	0%	29%
July	2014	0%	29%
August	2014	0%	26%
September	2014	0%	27%
October	2014	0%	26%
November	2014	0%	23%
December	2014	0%	23%
January	2015	0%	20%
February	2015	0%	19%
March	2015	0%	19%
April	2015	0%	18%

The rates shown are not guaranteed and can be increased or decreased at any time. In normal circumstances we aim to review rates on a quarterly basis. If money is taken out at any time other than on death or selected retirement date the amount may be subject to an MVR, which would reduce your final plan value.

Aegon is a brand name of Scottish Equitable plc (No. SC144517) registered in Scotland, registered office: Edinburgh Park, Edinburgh, EH12 9SE. Scottish Equitable plc is authorised by the Prudential Regulation Authority and regulated by the Financial Conduct Authority and the Prudential Regulation Authority. The Financial Services Register number is 165548. © 2025 Aegon UK plc