

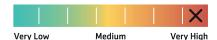
Aegon Emerging Markets Equity Tracker (AMT)

Defined Contributions

Fund information

Issuing company	Aegon/Scottish Equitable plc
Inception date	16 Feb 2023
Benchmark	Morningstar Emerging Markets ESG Enhanced
Additional Expenses	0.08%
Entry Fees	No
Exit Fees	No
Performance Fee	No
Aegon fund size	£6.23m
Fund type	Pension
ISIN	GB00BPNLRJ29
SEDOL	BPNLRJ2
Domicile	United Kingdom
Use of Income	Accumulation
Base Currency	GBP

Relative Risk Profile



These risk ratings are only applicable to funds available via TargetPlan. Other risk ratings apply across the rest of our fund range and they, or ratings from other providers, are not comparable. Be aware that even lower risk investments can fall in value.

Fund objective

This fund aims to produce a return in line with its benchmark by investing in the shares of companies domiciled in Emerging Markets and through other transferable securities that give exposure to such companies. Derivatives may also be used for investment and efficient portfolio management purposes. This fund uses a set of exclusionary criteria which removes exposure to certain companies based on Environmental, Social and Governance (ESG) concerns. The exclusionary thresholds and definitions are owned by a third party and subject to change.

Fund performance

The following graph and tables show the performance of the fund over various time periods compared to the fund's benchmark (if there is one). All performance information is as at 31 Dec 2024 unless otherwise stated.

In the graph, performance is shown since launch if the fund is less than five years old.



Emerging Markets Equity Tracker (AMT)

Morningstar Emerging Markets ESG Enhanced

	3 Months	YTD	1yr	3yrs	5yrs
Fund	-1.6%	7.1%	7.1%	-	-
Benchmark	-1.6%	8.0%	8.0%	-	-
	Dec 19 to Dec 20	Dec 20 to Dec 21	Dec 21 to Dec 22	Dec 22 to Dec 23	Dec 23 to Dec 24
Fund	-	-	-	-	7.1%
Renchmark					

Source: FE fundinfo. The performance information has been calculated in pounds on a bid-to-bid basis and is net of charges with gross income reinvested. Performance for periods over a year is annualised (% per year). Past performance is not a reliable guide to future performance. The value of an investment can fall as well as rise and is not guaranteed. Investors could get back less than they invested.

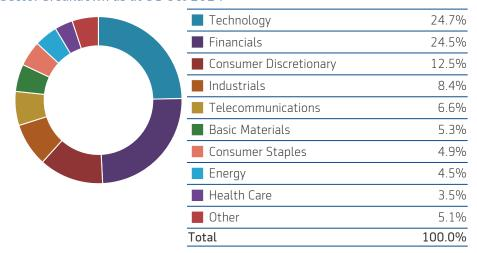
Performance shown is gross of the annual management charge but is net of additional expenses (if any) incurred within the fund. Expenses can include costs paid by Aegon to third parties. The annual management charge will reduce the performance figures shown. Source: Scottish Equitable plc.

Aegon Emerging Markets Equity Tracker (AMT)

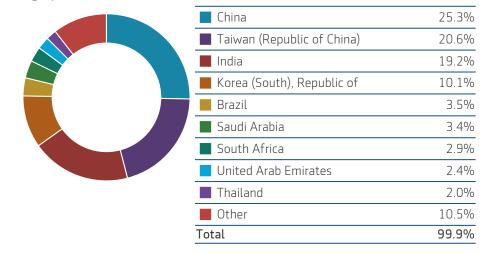
Underlying fund

Fund mgmt gro	oup BlackRock
Fund name	Emerging Markets Equity ESG Screened and Optimised Index (UK)
Launch date	11 Apr 2022
Fund size	£878.94m as at 31 Dec 2024
SEDOL	BN09052
ISIN	GB00BN090521
Crown rating	N/A

Sector breakdown as at 31 Oct 2024



Geographic breakdown as at 31 Oct 2024



Top 10 Holdings as at 31 Dec 2024

TAIWAN SEMICONDUCTOR MANUFACTURING	9.9%
SAMSUNG ELECTRONICS LTD	3.0%
ALIBABA GROUP HOLDING LTD	2.3%
MEITUAN	1.4%
HDFC BANK LTD	1.3%
INFOSYS LTD	1.1%
CHINA CONSTRUCTION BANK CORP A	1.1%
HON HAI PRECISION INDUSTRY LTD	1.0%
ICICI BANK LTD	1.0%
INTERNATIONAL HOLDINGS	0.9%
Total	23.0%

Source of fund breakdown and holdings: Fund mgmt group

Aegon Emerging Markets Equity Tracker (AMT)

Differences in performance reporting between fund and benchmark may arise due to the impact of timing, charges, cashflows, and the pricing basis of the underlying fund. Fund returns are calculated on a total return basis with dividends reinvested.

The value of your plan depends directly on a number of things, including the level of your pensions savings, charges, investment returns and the annuity rates available to buy your pension income when you decide to take your benefits. Levels and basis of, and reliefs from, taxation can also change. Any money that you invest in the plan is tied up until you take your retirement benefits. You cannot normally take the benefits until at least the age of 55.

The value of investments can fluctuate. Fluctuations may be particularly marked in the case of a higher volatility fund and the value of an investment may fall suddenly and substantially. Changes in exchange rates will affect the value of overseas investments. Emerging market investments are often associated with greater investment risk. Two main risks related to fixed income investing are interest rate risk and credit risk. Typically, when interest rates rise, there is a corresponding decline in the market value of bonds. Credit risk refers to the possibility that the issuer of the bond will not be able to repay the principal and make interest payments.

If the name of the Fund includes BlackRock, BlackRock may be abbreviated to BLK on some materials such as Annual Benefit Statements.

Regulatory information - This document has been issued by Scottish Equitable plc. The Fund described in this document is available only to trustees and members of pension schemes registered under Part IV of the Finance Act 2004 via an insurance policy which would be issued either by Scottish Equitable plc, or by another insurer of such business. Aegon is a brand name of Scottish Equitable plc. Scottish Equitable plc, registered office: Edinburgh Park, Edinburgh EH12 9SE. Registered in Scotland (No. SC144517). Authorised by the Prudential Regulation Authority and regulated by the Financial Conduct Authority and the Prudential Regulation Authority. Financial Services Register number 165548. © 2024 Aegon UK plc

Risk Warnings - The information contained herein has been taken from trade and other sources which we deem reliable. We do not represent that such information is accurate or complete and it should not be relied upon as such. Any opinions expressed herein reflect our current judgement and may be subject to change. This document is intended for information purposes only and does not constitute investment advice or a solicitation of an offer to buy a policy or to invest it in the Fund described herein. Investment in the policy, or the Fund described in this document may not be suitable for all investors. It is recommended that you obtain independent advice prior to investing. Any objective or target will be treated as a target only and should not be considered as an assurance or guarantee of performance of the Fund or any part of it. The Fund objectives and policies include a guide to the main investments to which the Fund is likely to be exposed. The Fund is not necessarily restricted to holding these investments only. Subject to the Fund's objectives, the Fund may hold any investment and utilise any investment techniques, including the use of external insurance funds, securities lending and derivatives, permitted under the FCA's Conduct of Business Sourcebook. © Scottish Equitable plc. All rights reserved.

The Morningstar Indexes are the exclusive property of Morningstar, Inc. Morningstar, Inc., its affiliates and subsidiaries, its direct and indirect information providers and any other third party involved in, or related to, compiling, computing or creating any Morningstar Index (collectively, Morningstar Parties) do not guarantee the accuracy, completeness and/or timeliness of the Morningstar Indexes or any data included therein and shall have no liability for any errors, omissions, or interruptions therein. None of the Morningstar Parties make any representation or warranty, express or implied, as to the results to be obtained from the use of the Morningstar Indexes or any data included therein.

Source: Scottish Equitable plc.

